Unipol

Together

to enhance
value

2024 Annual Report




Unipol Assicurazioni Annual Report

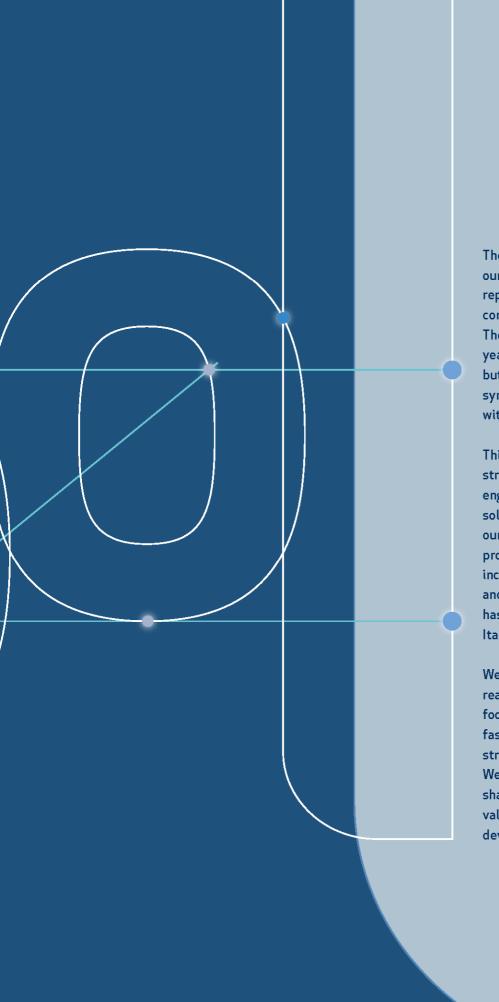
2024

The official document containing the 2024 Financial Statements, accompanied by the Management Report, prepared according to the technical requirements of Regulation (EU) 815/2019 (European Single Electronic Reporting Format - ESEF) is available, in accordance with the law, on the Company's website (www.unipol.com).

This document in PDF format provides the text of the 2024 Financial Statements, accompanied by the Management Report, for ease of reading.

Translation from the Italian original solely for the convenience of international readers.





The 2024 financial statements conclude our "Opening New Ways" Strategic Plan and represent the result of Unipol's constant commitment to creating sustainable value. The results achieved in the 2022-2024 three-year period testify not only to our strength, but also to our ability to generate value in synergy with everyone who is on this journey with us.

This path of growth is the result of a company strategy that focuses on innovation, an engine that drives us to develop cutting-edge solutions to meet the great challenges of our time. The recent corporate streamlining process, culminating in the merger by incorporation of UnipolSai into Unipol Gruppo and the creation of Unipol Assicurazioni, has strengthened our leading position in the Italian economic and financial fabric.

We look to the future with determination, ready to continue on this path, increasingly focused on our business objectives, ever faster in responding to market needs and strengthening ties with our stakeholders. We are convinced that only together, through shared commitment, is it possible to create value and engage in truly sustainable development over time.

CONTENTS

Company bodies	9	3. Notes to the Financial Statements	111
Introduction	10	Introduction	112
Macroeconomic background and market performance	10	Part A: Measurement criteria	118
Main regulatory developments	14	Part B: Information on the Statement of Financial Position and Income Statement $$	130
1. Management Report	19	Part C: Other Information	182
Information on significant events	20	Consolidated Financial Statements	182
Insurance business highlights	30	Information on public funds received	182
Share performance	31	Reporting on crypto-assets	182
Shareholding structure	32	Fees for audit and non-audit services	183
Operating performance	33	Proposals to approve the financial statements, allocate the	
Non-Life insurance business	38	profit and the relative effects on shareholders' equity	184
Life business and Pension Funds	45	4. Tables appended to the Notes to the Financial	
Sales and settlement organisation	48	Statements	187
Reinsurance	51	5. Additional tables appended to the Notes to the	
Operations to combat fraud and claims management	52	Financial Statements	261
Asset and financial management	53	Reclassification statement of financial position at 31 December 2024 and at 31 December 2023	262
Investments and cash and cash equivalents	53	Reclassified income statement	264
Treasury shares	58	Statement of changes in shareholders' equity occurred during	
Risk management policies	58	the years ended 31 December 2024 and 31 December 2023	265
Performance of Group companies Transactions with Group companies and transactions with	61	Analysis of the shareholders' equity pursuant to Art. 2427, number 7 bis of the Civil Code	266
related parties .	63	Statement of cash flows at 31 December 2024	267
Transactions with Group companies (Art. 2497-bis of the Civil	62	Statement summarising write-backs	268
Code) Transactions with related parties	63 66	Statement of changes in property, plant and equipment and intangible assets	269
Disclosure about Solvency II prudential supervision	72	Subordinated Bonds	270
Other Information	74	List of properties	278
Human resource management and development	74		
Information on key intangible resources	75	6. Statement on the Financial Statements in accordance with Art. 81-ter of CONSOB Regulation no.	
Research and development activities	77	11971 of 14 May 1999	291
Tax strategy and tax management methods	78	7. Board of Statutory Auditors' Report	295
IT services	79	,	293
Communications	80	8. Independent Auditor's Report	317
Report on corporate governance and ownership structures for 2024	81		
Significant events after the reporting period	82		
Business outlook	83		
2. Financial Statements for the year 2024	85		
Statement of financial position	88		
Income statement	100		

Company bodies

VICE CHAIRMAN	Ernesto Dalle Rive			
CHIEF EXECUTIVE OFFICER	Matteo Laterza			
DIRECTORS	Gianmaria Balducci	Daniele Ferrè		
	Daniela Becchini	Giusella Dolores Finocchiaro		
	Stefano Caselli	Paolo Fumagalli		
	Mario Cifiello	Rossella Locatelli		
	Roberta Datteri	Claudia Merlino		
	Cristina De Benetti	Roberto Pittalis		
	Patrizia De Luise	Annamaria Trovò		
	Massimo Desiderio	Carlo Zini		
SECRETARY OF THE BOARD OF DIRECTORS	Fulvia Pirini			
	Matteo Laterza			
CHAIRMAN	Mario Civetta			
STATUTORY AUDITORS	Maurizio Leonardo Lombardi			
	Rossella Porfido			
ALTERNATE AUDITORS	Massimo Gatto			
	Luciana Ravicini			
	Luca Zaccherini			
	EY S.p.A.			
	SECRETARY OF THE BOARD OF DIRECTORS CHAIRMAN STATUTORY AUDITORS	DIRECTORS Gianmaria Balducci Daniela Becchini Stefano Caselli Mario Cifiello Roberta Datteri Cristina De Benetti Patrizia De Luise Massimo Desiderio SECRETARY OF THE BOARD OF DIRECTORS Fulvia Pirini Matteo Laterza CHAIRMAN Mario Civetta STATUTORY AUDITORS Maurizio Leonardo Lombardi Rossella Porfido ALTERNATE AUDITORS Massimo Gatto Luciana Ravicini Luca Zaccherini		

Introduction

Macroeconomic background and market performance

Macroeconomic background

In 2024, **global GDP** grew by 2.7%, marking a slight slowdown compared to +2.8% in 2023, while inflation was gradually declining in the main economies, triggering the easing of restrictive monetary policies by international central banks. The slowdown in global growth is partly linked to a weak Chinese economy. However, the achievement of the growth targets set by the Chinese government has prevented a more significant slowdown in global growth.

In 2024, **United States** GDP grew by 2.8%, compared to +2.9% in 2023: economic growth remained steady throughout the year, recording +0.8% in the third quarter and +0.6% in the fourth quarter (compared to the previous quarter). More specifically, GDP growth was supported by private consumption, the good performance of private investments and public expenditure. The consumption trend was supported by a still very solid labour market, with the unemployment rate confirmed at an all-time low in 2024 (on average at 4%, up slightly compared to 3.6% in 2023). Growth was also accompanied by a gradual reduction in inflation which, however, remained above the Federal Reserve's 2% target (3% on average in 2024 compared to 4.1% in 2023).

In China, GDP grew by 5% in 2024, marking a slowdown compared to +5.4% in 2023 due to continuing difficulties in domestic demand and the decline in exports. However, the stimulus measures adopted by the government and the Central Bank encouraged an acceleration of GDP growth in the fourth quarter, which reached +1.6% over the prior quarter, and the achievement of the Chinese government's 5% target. The labour market therefore remained robust, with an unemployment rate down slightly to 5.1% on average in 2024 (down slightly compared to 5.2% in 2023), while the annual average inflation rate remained stable at 0.2%.

In Japan, GDP is expected to close 2024 down 0.2% due to the highly negative figure for the first quarter of the year (-0.6% compared to the fourth quarter of 2023), when the Japanese economy was held back by lower consumption and investments and the decline in foreign trade. Despite the recovery in GDP in the second and third quarter, goods exports remained weak, especially to the European Union and the United States. However, the unemployment rate remained at modest levels, equal, on average, to 2.5% per year compared to 2.6% in 2023, while the inflation rate fell on average to 2.7% per year compared to 3.3% in 2023, despite the acceleration to 3.6% in December.

In 2024, **Euro Area** GDP grew by 0.7%, an acceleration compared to +0.5% in 2023. However, economic growth remains fragile and uneven across the major countries. In the third quarter, GDP rose by 0.4% over the previous quarter, while in the fourth quarter it was stagnant, having been supported mainly by consumption, while investments were affected by restrictive monetary conditions and foreign trade was penalised by weak demand from China. The negative manufacturing cycle mainly struck Germany and Italy, while Spain, which is more service-oriented, recorded growth rates higher than the Euro Area average. Despite the weak economic situation, the unemployment rate fell to 6.4% compared to 6.6% in 2023, while the annual average inflation rate fell to 2.4% against 5.5% in 2023, thus favouring an easing of monetary restrictions by the ECB.

In 2024, **Italian GDP** grew by 0.5%, marking a slowdown compared to +0.8% in 2023 due to the negative manufacturing cycle and the Euro Area slowdown. Growth was weak and declining throughout the entire year, from +0.4% in the first quarter and +0.2% in the second quarter (quarter-on-quarter) to stagnation in the third and fourth quarter. Growth was penalised above all by weak private investments, which were affected by restrictive financial conditions and lower tax incentives (including the building superbonus). Despite the deceleration in trade with Germany and the slowdown in growth in China, net exports made a positive contribution to Italian GDP growth. The annual average inflation rate fell to 1.1% from 6% in 2023, thanks for the most part to lower energy inflation. The labour market remained solid despite weak economic growth, with an annual average unemployment rate down to 6.5% compared to 7.7% in 2023.

Financial markets

In 2024, the Fed cut the Fed funds rate by 100 basis points and further reduced the volumes of the portfolio of securities purchased during the various quantitative easing programmes. The ECB also interrupted its monetary restriction phase, also reducing the deposit rate by 100 basis points which, in the new monetary policy framework adopted in the course of 2024, became the official policy rate. Starting in September 2024, as part of the new framework, with the aim of maintaining satisfactory liquidity conditions on the money and interbank markets, the ECB simultaneously narrowed the monetary policy corridor from 50 to 15 basis points, cutting the rate refi to 3.15% (-135 basis points). Lastly, in 2024, the ECB continued to reduce the amount of securities held in the portfolio for monetary policy purposes, not renewing maturing securities purchased under the Asset Purchase Programme and reducing the portfolio of securities purchased during the pandemic (as part of the Pandemic Emergency Purchase Programme) at the average rate of €7.5bn per month.

As a result of the ECB's rate cut, the 3-month Euribor rate closed 2024 down to 2.71%, roughly 120 basis points lower than at the end of 2023, while the 10-year swap rate reduced over the same period by about 12 basis points, closing 2024 at 2.37%.

In Germany, the 10-year Bund closed 2024 at 2.38%, up by around 35 basis points on the values at the end of 2023, whilst in Italy the 10-year BTP closed 2024 at 3.53%, down 15 basis points. The 10-year spread between Italian and German rates was therefore 115 basis points at the end of 2024, down 51 basis points from its value at the end of 2023.

2024 ended favourably for international stock markets. In Europe, the Eurostoxx 50 index, which refers to the Euro Area indexes, showed an increase of 8.3% in 2024 compared to the end of 2023. The FTSE Mib index, referring to Italian listed companies, recorded an increase of 12.6% during the same period, while the DAX index, referring to German listed companies, closed 2024 up by 18.8% compared to December 2023.

In the United States, the S&P 500 index instead closed 2024 ahead by 23.3% compared to the values at the end of 2023. International stock markets also closed 2024 with significant gains: the Nikkei stock index, referring to listed companies in Japan, closed 2024 with growth of 19.2% compared to December 2023, while the Morgan Stanley Emerging Markets index (MSCI EM), referring to emerging markets, recorded a more limited increase at 31 December 2024 of 5.1% compared to December 2023.

The expansion of interest rate spreads between the United States and the Euro Area favoured a 6% appreciation of the US dollar against the euro, with the euro/dollar exchange rate closing 2024 at 1.04 dollars to the euro compared to 1.10 at the end of 2023.

Insurance Sector

The final figures for the third quarter of 2024 show premiums in the **Italian and non-EU direct business** insurance market of approximately €109.3bn, up 16.4% compared to the third quarter of 2023. We therefore estimate that 2024 will close with a substantial increase compared to the previous year, i.e. with premiums close to €149bn (+16% compared to 2023).

In the third quarter of 2024, total Italian and non-EU direct business **Non-Life** premiums written increased by 7.7% compared to the same quarter of 2023 and therefore year-end growth of 7.3% is expected, with premiums exceeding €40bn.

ANIA surveys for the third quarter of 2024 show total premiums of the classes MV TPL, Marine Vessels TPL and Land Vehicle Hulls up by 8.8% compared to the same period of the previous year, driven by the positive premium trend in MV TPL (+6.8%) and the positive trend of Land Vehicle Hulls (+15.2%). The increase in MV TPL premiums was favoured by higher average MV TPL premiums, which were up by approximately 7% compared to the same quarter of 2023 (standing at €416 compared to €389 last year, according to the IPER surveys published by IVASS referring to the third quarter of 2024). The increase in the average premium is also confirmed by the ISTAT list values, which increased by 7.2% in December compared to the same month in 2023. We estimate that total MV segment volumes at the end of 2024 will be up by around 8.3% compared to 2023.

With regard to the Non-Life Non-MV business, in the third quarter of 2024 premiums in the segment were up 6.8% to €16bn, driven by the increase in premiums for Health (+11.7%) and Property (+8.5%) cover. The volumes of other Non-Life Non-MV business were up by approximately 4.8%, compared to the third quarter of 2023, thanks in particular to the positive contribution of the Pecuniary Losses (+13.8%) and Assistance (+9.8%) classes. Positive performance is expected be confirmed at the end of 2024 as well, with Non-MV premiums estimated at around €23bn, up by around 6.6%, driven by Health (+10.8%) and Property (+8.5%). Volumes of the Other Non-Life classes are expected to see growth of approximately 6.9% at the end of 2024, driven by Assistance and Pecuniary Losses.

In the third quarter of 2024, data relating to the distribution channels of Italian and non-EU direct business show an increase in premiums across all distribution channels in the MV sector. The agency channel recorded growth of 8.9% compared to the third quarter of 2023, with a substantially stable share at 83.3%. For the Direct channel, premiums were up 4.4%, with a share down by 0.3 percentage points (from 8.5% to 8.2%). The banking channel recorded an increase of 25.4% compared to the third quarter of the previous year and an overall share of approximately 4.5% (+0.6 percentage points compared to 3.9% in the third quarter of 2023). In the third quarter of 2024, in the Non-MV segment, all channels experienced premium growth except for the Direct channel, with the most significant increase achieved by the banking channel (+11.7%), with a share of 15%, up from 13.9% in the third quarter of the previous year. The agents channel recorded a market share of 63.8%, down by around 0.2 percentage points compared to the same quarter of the previous year, against a 6.5% increase in premiums.

At the end of 2024, Life premiums amounted to approximately €110bn, up 21% compared to 2023, with an increase in Class III and Class I premiums of 59.5% and 11.0%, respectively. For 2024, Class IV and V premiums were also up, by +16.8% and +46%, respectively, while Class VI premiums were down slightly (-1.9% compared to 2023). Overall, premiums written in these classes amounted to approximately €5.6bn.

In 2024, Italian and non-EU Life premiums in the direct business remained biased towards the banking channel, with a share of 56.4% of the total and down slightly (-1.1 percentage points) compared to 2023. The advisors channel share increased from 13.6% in 2023 to 16.9% in 2024, while the agents channel share decreased (from 15.3% to 13.7%). The shares of the Direct channel (11.3%) and the Broker channel (1.7%) remained basically stable.

Pension funds

In 2024, on the basis of Assogestioni data, net deposits of assets under management (mutual funds, individual asset management, collective and individual pension plans) amounted to €30.1bn, of which €14.1bn referring to collective management (open and closed funds) and €15.9bn in net deposits for portfolio management.

The management of pension assets, with net deposits of roughly €2.5bn in the third quarter of 2024, was down compared to the €4bn of net deposits recorded in the same quarter of the previous year. Asset management referring to pension funds (pension funds and individual pension plans) amounted to €122.3bn at the end of the third quarter of 2024, equal to 5% of total assets under management.

In 2024, existing positions with supplementary pension schemes, reported by Covip, increased by 447 thousand units compared to the end of 2023. The 4.2% increase recorded at the end of 2024 confirms the growth trend of recent years. In December 2024, there were therefore 11.1m existing positions, of which 8.3m held by employees (74.4%).

In line with the sector trend, in December 2024 occupational funds recorded growth of 5.7% compared to December 2023 (up by 227k positions), for a total of 4.2m positions at the end of the year, and an 8.8% increase in contributions. The main growth driver was the contribution of contractual enrolments, particularly in the construction sector fund (for about 85k positions), joined with the payment of a modest contribution from the employer, and, in the public sector, the activation of automatic registration for new public employees (for approximately 38k positions). Market pension schemes were also up compared to the end of 2023, with an increase in existing positions of open funds (+6.9%) and "new" Personal Pension Funds (PiPs) (+2.2%) and an increase in contributions of 6.8% and 4.7%, respectively. The latest data available for pre-existing pension funds, updated as at December 2024, showed an increase in the number of positions of 0.4% compared to December 2023 (around 3k more).

In December 2024, the resources allocated to supplementary pension benefits were up by 8.2% compared to December 2023 (approximately €243bn compared to €224bn recorded in December 2023), due to increases in the prices of assets listed in the financial markets, particularly for portfolios with higher equity exposure, and the overall increase in contributions. The net return over a 10-year horizon was 2.2% for occupational funds, 2.4% for open funds, 2.9% for "new" unit-linked PiPs and 1.6% as regards the segregated fund component of "new" PiPs. All returns with a 10-year horizon were in line with or slightly higher than the revaluation threshold of post-employment benefits, equal to approximately 2.4%.

Real Estate market

In 2024, the removal of government building incentives and the possibility of transferring the accrued tax credit led to a sharp decline in investments in family residences (-2.3%). However, the improvement in credit access conditions, with the average mortgage rate falling to 3.4% at the end of 2024 from 4.4% at the end of 2023, stimulated home sales in the second half of the year, so overall in 2024 sales fell by 1.8%, returning to late 2023 levels in the second half of the year. The 4.7% drop in sales in Milan was surprisingly negative, due to a market with low accessibility and the negative effects for new homes of regulatory deadlock on urban revitalisation work, after the postponement to June of the "Save Milan" Decree Law.

However, during 2024, house price trends were supported both by a decline in the supply of real estate, which was accompanied by low demand, and a rapid improvement in the expectations of real estate agents for the next two years. In fact, in 2024, there was a further reduction in the average discount requested up to 7.8% in the third quarter (from 8.6% at the end of 2023) and a resulting increase in house prices which, on average in the 13 major cities, came to 1.7% for existing homes and 2.2% for new ones. Moreover, thanks to the rapid moderation of inflation, in 2024 there was a property revaluation in real terms of about 0.4%. The price increase spread to all 13 major cities. However, in contrast to other urban centres, the Milan market (+2.1% on average per year) recorded a sharp slowdown in the existing home price growth rate (+0.3% on the second half of 2023), making it one of the least attractive markets.

In 2024, the number of leased residences remained at 2023 levels because, while the number of long-term leases decreased (-1.9% with contracts of more than 3 years), both leases with contracts between 1 and 3 years (+2.4%) and, above all, leases for student housing (+18.6%), grew. However, the supply of properties remains scarce, with only 8% of properties not used as first homes actually leased, so the high demand for leases continues to exert pressure on rents. In fact, in 2024 the rents of existing homes grew, on average in the 13 major cities, by 4.4% (with rates ranging from 6.1% in Bologna to 3.3% in Genoa and Palermo), leading to an increase in cap rates to 5.4%. The high total returns (sum of prices and cap rates), of 7.1% for existing homes (up from 6.6% in 2023), therefore make the residential market particularly attractive.

In 2024, in contrast to investments in residences, investments in buildings of companies grew by 9.6% thanks to the acceleration in the implementation of the NRRP, and drove growth in non-residential sales of 3.1%. While sales in the production segment rose by 8.1% and those of stores by 4.3%, office sales were down once again (-2.0%). Corporate investments also grew, which, after a sharp decline in 2023, returned to 2022 levels (approximately $\leqslant 9.6$ bn) in 2024, thanks to expansion in the commercial and office sectors. Non-residential market expansion therefore allowed prices to rise in 2024, to a greater extent for stores (+0.8%) and to a more modest extent for offices (+0.2%). Furthermore, thanks to higher growth in rents (+1.3% for offices and +1.6% for stores), both cap rates (5.3% for offices and 7.4% for stores) and total yields (5.5% for offices and 8.2% for stores) rose.

Main regulatory developments

In 2024, the regulatory framework in which the Group carries on business saw significant innovations.

Relevant regulations for the insurance sector

With regard to European legislation, on 27 November 2024, Directive (EU) 2025/2, amending Directive 2009/138/EC (Solvency II), and Directive (EU) 2025/1, establishing a framework for the recovery and resolution of insurance and reinsurance undertakings (IRRD), were approved by the co-legislators. Both Directives were published in the Official Journal of the European Union (OJEU) on 8 January 2025 and will be applicable as of 30 January 2027, after being transposed into domestic law. The Solvency II Review Directive establishes important changes, including the introduction of new triggers for the activation of the national component of the Volatility Adjustment (VA), which should ensure a more gradual and continuous financial volatility mitigation process at domestic level. With respect to the Risk Margin, a reduction in the Cost of Capital from 6% to 4.75% is expected, which, according to the Commission, should release up to €50bn at European level in terms of lower capital absorption.

The IRRD establishes a recovery and resolution framework for insurance and reinsurance undertakings, adopting the structure of the regulations applicable to the banking sector (BRRD), without however introducing additional capital requirements. The IRRD requires the main insurance undertakings to prepare and update a "Pre-emptive recovery plan", subject to review by the Supervisory Authorities. On the other hand, the newly established resolution Authorities are obliged to prepare a "Resolution plan" containing an ex-ante assessment of the possibility of resolution of the individual insurance undertakings without extraordinary public financial support (resolvability). In addition, the Resolution Authorities are granted the power to ask the companies to put in place structural arrangements aimed at eliminating impediments to resolvability, even in the absence of stress on solvency, and numerous powers in the resolution phase, including that of writing down insurance liabilities (bail-in).

As concerns domestic legislation, the 2024 Budget Law (Italian Law no. 213 of 30/12/2023) introduces the obligation for all companies, except agricultural companies, to take out an insurance policy against damage to property, plant and equipment (land and buildings, plant and machinery, industrial and commercial equipment) caused by catastrophic events, such as earthquakes, floods, landslides, inundations and overflows. In addition, the 2024 Budget Law introduces the obligation for insurance companies and intermediaries to create a Life Insurance Guarantee Fund, representing "a membership body established between insurance companies and intermediaries with the aim of intervening to protect those entitled to insurance benefits with respect to participating companies". In the event of the forced liquidation of a member company, the Fund makes payments to those entitled to insurance benefits, up to a maximum of €100k. When operating under normal circumstances, the Fund will have financial resources equivalent to at least 0.4% of the amount of Life technical provisions (determined on the basis of SII metrics) held at the end of the previous year by the participating companies.

On 18 December 2024, IVASS issued a Letter to the market on the treatment in the financial statements of contributions to the life insurance guarantee fund in which IVASS provided clarifications on how to recognise the ordinary and extraordinary contributions that participating companies are required to pay to the Fund in the 2024 separate financial statements. Specifically, IVASS specified that the balancing entry of the liabilities (or cash outflow) connected with the expected contributions must be represented in Operating expenses - Other administrative expenses to be recognised in the Life business technical account.

Following the conclusion of the Life Insurance Guarantee Fund establishment process, during the initial months of 2025 the participants paid the contribution due to the fund for the year 2024, equal, with reference to insurance companies, to 0.4 per mille of the amount of the Life technical provisions at 31 December 2023.

The 2023 Annual Market and Competition Law (Italian Law no. 193 of 16/12/2024) introduces a prohibition against insurance companies including clauses in MV TPL contracts that limit the policyholder's right to uninstall black boxes free of charge at the annual contract expiry date. In addition, policyholders are recognised the right to black box data portability, although the appropriate methods for exchanging electronic data between insurance companies and common technological standards remain to be identified. Lastly, the creation of a new ANIA database is planned to improve the prevention and combating of insurance fraud in non-mandatory insurance relationships.

With regard to secondary legislation, on 27 March 2024 IVASS published a **Letter to the market containing supervisory expectations on insurance product oversight and governance** ("POG"), to encourage the accurate and uniform application of the European and national regulatory framework. The letter to the market outlines IVASS's supervisory expectations in terms of POG and Value for Money (V4M) with particular reference to the assessment of product value for the customer arising from the testing phase (profit test) for insurance-based investment products (IBIPs). IVASS complies with EIOPA guidelines on V4M assessment and addresses them in greater detail, taking into account evidence acquired through inspections and investigations. IVASS expects a strengthening of the POG policies by insurance companies, an increase in the granular identification of the reference market and allocation of a greater weight to product profitability for the customer in the product evaluation and testing phase. In addition, on 28 March 2024, IVASS published consultation document no. 2/2024 containing a **Draft Regulation laying down provisions on linked contracts**, proposing more flexible asset allocation rules than those set forth in ISVAP Circular no. 474/2002 and provisions aimed at enhancing the demographic guarantee component and limiting costs, so as to further increase the linked product V4M.

It should be noted that on 12 March 2024, IVASS issued Measure 143/2024 which amended IVASS Regulation no. 52 of 30 August 2022 containing the implementation methods regarding the right to value trading securities based on the book value in the financial statements of the previous year rather than the realisable value (if lower than the purchase cost). The allocation of an undistributable profit reserve was also required in an amount corresponding to the difference between the values recorded and the market values recorded at the end of the reference period, net of the related tax charge. This option, introduced by Italian Decree Law no. 73 of 21 June 2022, was also extended to the entire 2024 financial year by MEF decree of 27 September 2024. Unipol did not make use of the option provided by the abovementioned Regulation.

On 26 November 2024, **IVASS Measure no. 151** was published, amending Reg. no. 38/2011 on segregated funds in order to govern the use of the **profits provision** for ongoing contracts. The profits provision, introduced by IVASS Measure no. 68/2018, is a mathematical provision that makes it possible to set aside the net capital gains deriving from the sale of securities in segregated funds, to be allocated to insurance benefits established in insurance contracts within eight years, in order to stabilise the returns of segregated funds. Initially applicable only to new contracts, IVASS Measure no. 151 of 26 November 2024 extends the possibility of using profits provision to existing contracts as well, provided that the segregated fund is open to new subscriptions and that the only change to the segregated fund regulation concerns the determination of the average rate of return due to the introduction of the profits provision. Acceptance of the amendment to the segregated fund regulation is optional, without costs, and may also take place via digital means, with the possibility for the company to establish a minimum share of subscriptions to activate it.

Tax regulations

In 2024, the following regulatory measures were issued:

- <u>In implementation of Italian Law no. 111 of 9 August 2023</u> containing the "Delegation of powers to the government for tax reform", the provisions of greatest interest concern:
 - new tax assessment rules (Italian Legislative Decree no. 13 of 12/02/2024);
 - the revision of the tax penalty system (Italian Legislative Decree no. 87 of 14/06/2024);
 - the streamlining of registration tax, and other indirect taxes other than VAT (Italian Legislative Decree no. 139 of 18/09/2024);
 - the revision of the IRPEF and IRES tax system (Italian Legislative Decree no. 192 of 13/12/2024).
- <u>Italian Decree Law no. 19 of 2 March 2024 converted by Law no. 56 of 29 April 2024</u> containing "Additional urgent provisions for the implementation of the National Recovery and Resilience Plan (NRRP)". Among the provisions of interest is the new "Transition Plan 5.0" aimed at supporting investments in digitalisation and the green transition of companies.
- <u>Italian Decree Law no. 39 of 29 March 2024 converted by Law no. 67 of 23 May 2024</u> containing "Urgent measures on tax subsidies". The provisions of interest include:
 - adjustments to regulations on the use of tax credits for building bonuses, particularly with reference to the exclusion of use for offsetting against the payment of social security and welfare contributions as of 2025;

- the new limit on the offsetting of tax credits for building bonuses in the presence of past due taxes in the tax register for amounts exceeding €10k;
- amendments to the prohibition against offsetting tax credits of any nature in the presence of past due taxes in the tax register exceeding €100k in force as of 1 July 2024;
- the anti-usury rule for qualified purchasers of tax credits from building bonuses.
- <u>Italian Decree Law no. 113 of 9 August 2024 converted by Law no. 143 of 7 October 2024 containing</u> "Urgent tax measures, extensions of regulatory terms and economic interventions" ("Omnibus Decree").
- <u>Italian Decree Law no. 131 of 16 September 2024 converted by Law no. 166 of 14 November 2024 containing</u> "Urgent provisions for the fulfilment of obligations deriving from European Union acts and infringement and pre-infringement procedures pending against the Italian State." The provisions of interest include the regulatory change for loans and secondments of personnel agreed upon or renewed as of 1 January 2025, which become subject to VAT at the standard rate, as they qualify as the provision of services.
- <u>Italian Law no. 207 of 30 December 2024</u> containing "State budget for 2025 and long-term budget for the 2025-2027 three-year period" (Budget Law 2025). The provisions of interest, in force from 2025, include:
 - several changes regarding IRPEF, including: the confirmation under ordinary circumstances of the three IRPEF rates, broken down by brackets, already applied in 2024; the introduction of a new exempt bonus and an additional deduction for medium-low income earners; the review of some fringe benefits, including vehicles provided for mixed use, and deductions for household dependents; the increase in the annual exemption limit of payments in kind to employees for the years 2025, 2026 and 2027; the obligation to track business travel expenses; the confirmation of the 5% rate for the taxation of subsidised productivity bonuses disbursed in 2025, 2026 and 2027; the reduction of deductions due for income exceeding €75k, including those relating to insurance premiums for all contracts entered into as of 1 January 2025; the extension to dependent family members of premiums for LTC and Dread Disease policies paid by the employer, which do not constitute income for the employee.
 - the deferral, for IRES and IRAP purposes, to subsequent tax periods of deductible portions relating to writedowns and losses on receivables and goodwill. The deferral of the deduction of these items mainly affects credit and financial institutions and insurance companies.
 - the extension for the next three years of the 20% increase in the deduction relating to the cost of labour deriving from new hires of permanent employees. The deduction can reach up to 130% in the case of the stable recruitment of specific categories of parties.
 - the mini-IRES with a reduction in the IRES rate from 24% to 20% for companies that reinvest 80% of profits, of which at least 30% for investments in assets 4.0 and 5.0, and which hire 1% more workers.
 - the reduction of tax deductions for expenses incurred from 1 January 2025 for the recovery of the building stock and energy renovation initiatives.
 - limitations for access to the superbonus (subject to the submission of the authorisation to execute the works and begin works by 15/10/2024) and reduction of deduction rates (limited to 65% for expenses incurred in 2025).

With reference to the insurance sector, the 2025 Budget Law amended the payment system of stamp duty on financial communications relating to life insurance contracts with class III and V financial content, which must be carried out annually and no longer, on a cumulative basis, at the contract expiry or redemption. These annual payments will be recovered, without interest, by the companies on the benefits due to policyholders/beneficiaries at the time of contract expiry or redemption, thus generating an implicit charge for these companies against the time mismatch between the payment of tax and its recovery. The 2025 Budget Law also established an anticipation mechanism for the company also for the tax accrued for contracts in place at the end of 2024, with payments staggered over the years 2025 (50%), 2026 (20%), 2027 (20%) and 2028 (10%).

- In implementation of Italian Legislative Decree no. 209 of 27 December 2023, on international taxation, which introduced the Global Minimum Tax regime in Italy as of 1 January 2024, the following implementing decrees were issued in 2024 to specifically govern the various aspects of supplementary taxation:
 - <u>Italian Ministerial Decree of 20 May 2024</u>, containing the implementing provisions of the simplified transitional regimes: the "transitional safe harbours", or optional temporary regimes that have been established in order to limit administrative and compliance expenses for both Large Groups and the Tax Authorities:


- <u>Italian Ministerial Decree of 1 July 2024</u> containing the methods for the implementation of the Qualified Domestic Minimum Top-Up Tax (QDMTT). The tax, which is applied on a priority basis with respect to the Income Inclusion Rule (IIR) minimum top-up tax and the Undertaxed Profits Rule (UTPR) minimum top-up tax, is aimed at Italian companies belonging to large groups (multinational and domestic), subject to global minimum tax rules, which in Italy are subject to effective taxation of less than 15%;
- <u>Italian Ministerial Decree of 11 October 2024</u>, which governs the methods for determining the net income considered for the purposes of determining the global minimum tax, providing for reductions of this net income, determined in each jurisdiction, based on the "substantial economic activities" carried out in those jurisdictions. The reductions for substantial economic activities are calculated by applying specific ratios to wage expenses and property, plant and equipment, with a view to not penalising groups established in a low-tax jurisdiction with people and tangible assets;
- <u>Italian Ministerial Decree of 20 December 2024</u>, containing rules aimed at adapting national legislation to OECD clarifications. It defines certain accounting standards in relation to regulations, general currency conversion rules and the blended CFC regime;
- <u>Italian Ministerial Decree of 27 December 2024</u>, containing transitional provisions for the definition of the effective tax rate.

Other regulations

On 12 July 2024, **Regulation (EU) 2024/1689 on artificial intelligence (AI Act)** was published in the OJEU, which: (i) prohibits certain AI systems that pose "unacceptable" risks (e.g. manipulative AI); (ii) establishes a series of requirements, including the obligation to obtain a compliance certification, for AI systems identified as "high risk"; (iii) establishes disclosure obligations with respect to "low-risk" AI systems that interact with people (such as chatbots). In the final text, the "AI systems intended to be used for risk assessment and pricing in relation to natural persons for health and life insurance" were classified as high-risk AI systems. Therefore, insurance companies that develop and place these systems on the market are subject to the numerous requirements for high-risk systems. On the other hand, insurance companies that simply use these AI systems, developed and/or sold by third parties, are qualified as users (deployers) and, therefore, are subject to fewer obligations. The majority of the provisions of the AI Act are applicable as of 2 August 2026.

Finally, Regulation (EU) 2023/2631 on European Green Bonds and optional disclosures for bonds marketed as environmentally sustainable and for sustainability-linked bonds ("EU GBS Regulation"), published in the OJEU of 23 November 2023, has been applicable since 21 December 2024. The EU GBS Regulation establishes standards for bond issuers that wish to use the designation "European Green Bond" or "EuGB" to promote their debt securities, taking as a reference the voluntary standards already present on the market and used by issuers to qualify a bond as a "green bond" (in particular, the "Green Bond Principles" developed by the ICMA, which currently represent the most widely used market standard for green bond issues). The EU GBS Regulation introduces stricter rules than the ICMA standards, requiring issuers that want to use the name "EuGB" to promote their debt securities to use the resources collected in their entirety exclusively to finance environmentally sustainable projects as defined by Regulation (EU) 2020/852 ("Taxonomy"), greater transparency on income allocation methods and an external certification to be obtained which guarantees that the resources raised are actually used for environmentally sustainable investments.

In 2024, no significant changes occurred in the series of national accounting standards issued by the OIC (Italian Accounting Standards Setter).





1

Information on significant events

Group corporate rationalisation project

On 16 February 2024, the Boards of Directors of Unipol Gruppo and UnipolSai Assicurazioni approved a project for the corporate rationalisation of the Unipol Group (the "Transaction"), to be carried out through the merger by incorporation (the "Merger") of UnipolSai Assicurazioni SpA, as well as Unipol Finance Srl, UnipolPart I SpA and Unipol Investment SpA, companies wholly owned by Unipol Gruppo that held investments in UnipolSai (the "Intermediate Holding Companies") into the holding company Unipol Gruppo. To this end, the parties signed a framework agreement (the "Framework Agreement") intended to (i) establish the main terms and conditions of the Transaction, (ii) govern the preparatory and/or functional activities for its implementation, as well as (iii) establish the relative timing, the interim management of the Group companies and the Transaction conditions and methods of execution, determining the Merger swap ratio - if the prerequisites were met - as 3 Unipol Gruppo shares for every 10 UnipolSai shares. As concerns the Merger, it should be noted that: (i) on 29 April 2024, the plan for the Merger by incorporation into Unipol Gruppo of UnipolSai, as well as of the Intermediate Holding Companies, approved by the Board of Directors of the Company at its meeting held on 21 March 2024, was filed at the Company's registered office; (ii) on 25 July 2024, IVASS authorised the Merger pursuant to and for the purposes of Art. 201 of Italian Legislative Decree no. 209 of 7 September 2005 and of Art. 23 of IVASS Regulation no. 14/2008; and (iii) on 30 July 2024, the Merger plan was registered with the competent Companies' Register.

As part of the Transaction, Unipol Gruppo has also promoted a voluntary public purchase offer (the "Offer") concerning all of the ordinary shares of UnipolSai (now merged into Unipol) (hereinafter referred to for brevity's sake as "UnipolSai") not held directly or indirectly by Unipol Gruppo. The Offer was for a maximum of 418,788,217 UnipolSai shares, representing 14.800% of the share capital, at a price of €2.700 (*cum dividend*, i.e. including the coupons relating to any dividends distributed by UnipolSai) for each share for which the Offer was accepted.

As a result of the acceptance of the Offer, Unipol purchased, on 3 May 2024, 274,937,646 UnipolSai shares, for a total value of €742,331,644.20, directly and indirectly holding 94.916% of the share capital of the latter. Subsequently, when the conditions set forth by law were met, Unipol Gruppo also initiated the Joint Procedure for the exercise of the Purchase Obligation pursuant to Art. 108, paragraph 2, of the Consolidated Law on Finance (the "Sell-Out Procedure") and the right to purchase pursuant to Arts. 108, paragraph 1, and 111 of the Consolidated Law on Finance (the "Right to Purchase") on the remaining UnipolSai shares subject to the Offer and not transferred to it.

Therefore, Unipol Gruppo has purchased, for a unit price of €2.535 per UnipolSai share (equal to the consideration of the Offer net of the dividend distributed in the meantime by UnipolSai):

- (i) on 28 June 2024, 57,113,309 UnipolSai shares for which requests for sale were submitted during the Sell-Out Procedure for a total consideration of €144,782,238.32, so it now directly and indirectly holds 2,742,980,110 UnipolSai shares, equal to 96.935% of the share capital;
- (ii) on 3 July 2024, 86,737,262 UnipolSai shares for which Unipol Gruppo has exercised the Right to Purchase for a total consideration of €219,878,959.17. On the same date, in compliance with the regulatory conditions, Borsa Italiana SpA ordered the delisting of the UnipolSai shares from Euronext Milan;
- (iii) on 11 September 2024, 109,208 UnipolSai shares not included in the squeeze out procedure as they are held by subsidiaries of UnipolSai or assigned, following the exercise of the Right to Purchase, to managers of UnipolSai in execution of compensation plans.

As a result of the above purchases, Unipol Gruppo holds, directly or through the Intermediate Holding Companies, the entire share capital of UnipolSai, with the exception of the UnipolSai treasury shares directly held by the latter, which were cancelled as a result of the Merger, thus not making it necessary to issue new shares in connection with the Merger.

On 21 October 2024, the Extraordinary Shareholders' Meeting of Unipol Gruppo approved the Merger Plan and also expressed an opinion on the amendment to the By-Laws of Unipol Gruppo made necessary, among other things, by the change in the corporate purpose. The holders of ordinary Unipol Gruppo shares who did not participate in the approval of the Merger Plan and, therefore, in the amendment of the corporate purpose, had the right of withdrawal pursuant to Art. 2437, paragraph 1, letter a) of the Italian Civil Code (the "Right of Withdrawal"). The Right of Withdrawal was validly exercised for a total of 37 Unipol shares after the Merger, which, given the extremely small number of shares subject to withdrawal, were purchased directly by the Company pursuant to Art. 2437-quater, paragraph 5, of the Italian Civil Code using available reserves.

As all the conditions precedent set forth in the Merger Plan were met, the merger deed was signed on 23 December and was filed and recorded on the same date at the competent office of the Bologna Register of Companies. The Merger became effective for statutory purposes at 11:59 p.m. on 31 December 2024 (the "Effective Date"). The Merger became effective for accounting and tax purposes as of 1 January 2024.

As of the Effective Date, Unipol Gruppo took on the current company name of "Unipol Assicurazioni SpA" or, in short, "Unipol SpA", and the amendments to the By-laws connected to the Merger came into force.

The Transaction was subject to the regulations on transactions with related parties, as shown in the "Transactions with related parties" section below of this Report.

Accounting effects of the Merger

The Merger was carried out at carrying amounts and resulted in an increase in shareholders' equity of the merging company of €406,743,295, due to:

- surplus of €409,604,706 arising from the merger of the Intermediate Holding Companies, recognised as an increase in the other reserves of the Non-Life business;
- increase in the negative reserve of treasury shares in the portfolio of €2,861,411, corresponding to the carrying amount of the Unipol shares held by the merged company UnipolSai at the effective date of the Merger for accounting purposes.

The merger of the subsidiary UnipolSai also resulted in a total deficit of €1,440,092,166, fully allocated to goodwill and amortised starting from 2024 on the basis of an estimated useful life of 20 years.

Comparative analysis of figures with the previous year

Comparative analysis of the economic and financial figures for the year with those of the previous year was affected considerably by the Merger, which had a significant impact on all items of the Income Statement and Statement of Financial Position. The following tables provide supplementary figures to facilitate the comparative analysis. Specifically, the following is shown:

- a Statement of Financial Position which illustrates the changes compared with the values at 31 December 2023 of the Merging Company (figures appropriately restated according to the financial statements of the insurance companies) separately as a result of the Merger and other changes in the period relating to operations;
- an Income Statement comparing the results for 2024 with those of the previous year, restated based on the
 aggregation of the figures of the companies participating in the Merger (aggregate data on a like-for-like
 basis), to provide clear evidence of the actual deviations of the insurance business compared with the
 previous year.

This Report provides comments only in relation to changes in the aggregate results for the previous year of the companies participating in the Merger.

The Notes to the Financial Statements also provide the changes compared with the figures for 2023 only for the Merging Company.

Details of changes in statement of financial position items in 2024

An	nounts in €k					
				Changes due to	Other	
AS	SETS		2023	Merger	Other changes	2024
A.	Subscribed capital, unpaid	1		r ioi goi	onangos	2027
В.	Intangible assets					
	Acquisition expenses to be amortised	2		84,205	343	84,549
	2. Other assets	3	103	2,106,253	(51,938)	2,054,418
	Total	4	103	2,190,458	(51,595)	2,138,966
C.		- 4		<u> </u>	(5-,555)	
	I - Land and buildings	5		1,140,849	(243,408)	897,441
	II - Investments in group companies and other investees			, , , , , ,	(,	
	1. Shares and holdings	6	7,544,256	(2,871,050)	207,343	4,880,549
	2. Bonds	7	3,000	70,384	2,013	75,396
	3. Loans	8	450,000	842,828	(591,813)	701,015
	Total investments in group companies and other investees	9	7,997,256	(1,957,838)	(382,457)	5,656,961
	III - Other financial investments		710077-0-	(-100//-0-/	(5, 157)	5/-5-15
	1. Shares and holdings	10		1,294,103	293,534	1,587,637
	2. Mutual investment fund units	11		4,973,956	676,442	5,650,399
	3. Bonds and other fixed-yield securities	12	454,809	29,465,367	(421,111)	29,499,065
	4. Loans	13	7,500	21,474	(50)	21,424
	5. Other	14		32,804	146,754	179,558
	Total other financial investments	15	454,809	35,787,704	695,569	36,938,082
	IV - Deposits with ceding companies		454,003	378,167	57,001	435,168
	Total	16	8,452,066	35,348,882	126,706	43,927,653
D.	Investments benefiting life business policyholders that bear the risk	17	0,4,52,000	33,340,002	120,700	43,327,033
	and investments arising from pension funds management					
	I - Investments relating to benefit linked to investment funds					
	and market indices	18		1,274,330	129,191	
	II - Investments arising from pension fund management	19		6,087,096	732,652	6,819,748
_	Total	20		7,361,426	861,844	8,223,270
<u>D.</u>	bis Technical Provisions - reinsurers' share				(0 0)	
	1 - Non-life business technical provisions	21		936,581	(318,758)	617,823
	 II - Life business technical provisions (excl. technical provisions under point III) 	22		14,663	(751)	13,913
	III - Life business technical provisions where the investment risk is borne	22		17,000	(/3./	ביני
	by policyholders and provisions arising from pension					
	fund management	23				
	Total	24		951,245	(319,508)	631,736
<u>E.</u>	Receivables					
	I - Receivables relating to direct insurance business	25		1,788,804	(53,422)	1,735,382
	II - Receivables relating to reinsurance business	26		212,014	121,357	333,371
	III - Other receivables	27	300,120	3,319,190	(499,776)	3,119,534
	Total	28	300,120	5,320,008	(431,841)	5,188,287
<u>F.</u>	Other assets					
	I - Property, plant and equipment and inventories	29	506	75,683	12,372	88,561
	II - Cash and cash equivalents	30	822,221	(568,481)	1,019,550	1,273,290
	IV - Other assets	31	225,696	880,787	105,630	1,212,113
	Total	32	1,048,423	387,989	1,137,552	2,573,964
G.	Accruals and deferrals	33	30,283	383,592	(19,618)	394,258
ΤO	TAL ASSETS	34	9,830,995	51,943,600	1,303,539	63,078,135

Details of changes in statement of financial position items in 2024

An	nounts in €k					
				CI		
				Changes due to	Other	
LIA	BILITIES		2023	Merger	changes	2024
Α.				r terger	onangoo	2027
	Subscribed capital or equivalent reserve	35	3,365,292			3,365,292
	II - Share premium reserve	36	1,345,677			1,345,677
	III - Legal reserve	37	673,058			673,058
	IV - Other equity reserves	38	416,468	409,605	105,214	931,287
	V - Retained profit (loss)	39	1.0/100	1-3/3	103,111	33.1==1
	VI - Profit (loss) for the year	40	377,820		398,171	775,991
_	VII - Negative reserve for treasury shares	41	(1,438)	(2,861)	(9,758)	(14,058)
	Total	42	6,176,878	406,743	493,627	7,077,248
В.	Subordinated liabilities	43	5,,,5,5,5	1,750,000	155//	1,750,000
C.	Technical provisions	45		.,, 50,000		1,7,50,000
	I - Non-Life business					
	1. Premium provision	44		3,194,193	97,431	3,291,624
	2. Claims provision	45		11,377,081	(468,170)	10,908,911
	3. Sundry technical provisions	46		4,276	6,068	10,343
	4. Equalisation provisions	47		49,882	9,665	59,547
	Total non-life technical provisions	48		14,625,432	(355,007)	14,270,425
	II - Life business				(
	1. Mathematical provisions	49		25,744,524	(32,935)	25,711,589
	2. Provision for amounts payable	50		259,660	(17,643)	242,017
	3. Sundry technical provisions	51		104,443	(1,371)	103,072
	Total life business technical provisions	52		26,108,628	(51,949)	26,056,679
	Total	53		40,734,059	(406,955)	40,327,104
D.	Technical provisions where the investment risk is borne				, , , , , ,	
	by policyholders and investments arising from pension fund management					
	I - Provisions relating to contracts connected to investments fund					
	and market indices	54		1,274,330	129,191	1,403,522
	II - Provisions arising from pension fund management	55		6,087,096	732,652	6,819,748
	Total	56		7,361,426	861,844	8,223,270
E.	Provisions for risks and charges	57	6,615	479,025	146,179	631,819
F.	Deposits received from reinsurers	58		129,365	(9,749)	119,616
G.	Payables and other liabilities					
	Payables arising from direct insurance business	59		77,828	34,027	111,855
	II - Payables arising from reinsurance business	60		73,067	9,538	82,605
	III - Bond loans	61	2,402,000			2,402,000
	IV - Payables to banks and financial institutions	62				
	V - Sundry payables and loans	63	1,187,064	(27,696)	52,177	1,211,546
	VI - Post-employment benefits	64	44	26,608	(451)	26,200
	VII - Other liabilities	65	22,010	883,735	125,382	1,031,127
	Total	66	3,611,118	1,033,541	220,674	4,865,333
Н.	Accruals and deferrals	67	36,384	49,439	(2,080)	83,744
TO	TAL LIABILITIES	68	9,830,995	51,943,600	1,303,539	63,078,135

1

Income Statement: comparison with 2023 Data Aggregated on a Like-For-Like Basis

		-			
4m	ounts in €k		2024		2023 Aggregated
71///	I. NON-LIFE BUSINESS TECHNICAL ACCOUNT		2024		2025 Aggregated
1.	Earned premiums, net of reinsurance	1	7,451,438	57	7,088,277
2.	(+) Share of profits on investments transferred from the non-technical account		77 13-7 13-2	3/	,,,,,,,,,,,,,,,,,,,,,,,,,,,,,,,,,,,,,,,
	(item III.6)	2	387,806	58	455,511
3.	Other technical income, net of reinsurance	3	63,187	59	17,002
4.	Charges relating to claims, net of amounts recovered and reinsurance	4	4,700,330	60	4,947,551
<u>5</u> .	Change in other technical provisions, net of reinsurance	5	217	61	289
6.	Reversals and profit sharing, net of reinsurance	6	1,988	62	2,910
7.	Operating expenses:				
	a) Acquisition costs net of commissions and profit received from reinsurers	7	1,608,345	63	1,499,712
	b) Administrative expenses	8	601,185	64	582,404
	Total	9	2,209,530	65	2,082,116
8.	Other technical charges, net of reinsurance	10	179,997	66	145,674
9.	Change in equalisation provisions	11	9,665	67	(45,764)
10.	Non-Life business technical result	12	800,704	68	428,015
	II. LIFE BUSINESS TECHNICAL ACCOUNT				
1.	Premiums for the year, net of reinsurance	13	3,593,073	69	3,802,834
2.	Gains on investments				
	a) Gains arising from investments	14	973,869	70	994,074
	b) Reversals of value adjustments on investments	15	62,228	71	83,500
	c) Gains on realisation of investments	16	94,145	72	93,411
	Total	17	1,130,243	73	1,170,986
3.	Unrealised gains relating to investments benefiting policyholders that bear the risk and	,		,,,	
	investments arising from pension fund management	18	519,786	74	515,516
4.	Other technical income, net of reinsurance	19	61,822	75	53,676
5.	Charges relating to claims, net of reinsurance	20	3,519,208	76	3,183,434
6.	Change in mathematical provisions and other technical provisions, net of reinsurance				
	a) Mathematical provisions, premium provision from supplementary insurance and				
	other technical provisions	21	25,794	77	(166,501)
	b) Technical provisions where the investment risk is borne by policyholders and arising from		00==00		1.520.5.12
	pension fund management	22	887,590	78	1,638,642
	Total	23	913,384	79	1,472,141
<u>7.</u>	Reversals and profit sharing, net of reinsurance	24	(362)	80	333
8.	Operating expenses		20.	<u> </u>	
	a) Acquisition costs net of commissions and profit sharing received from reinsurers	25	86,528	81	86,522
	b) Administrative expenses	26	87,525	82	72,703
	Total	27	174,053	83	159,225

Income Statement: comparison with 2023 Data Aggregated on a Like-For-Like Basis

		-			
Δm	ounts in €k		2024		2023 Aggregated
9.	Asset and financial charges		2024		2025 Aggregated
<u> </u>	a) Investment management expenses and interest expense	28	84,449	84	103,229
	b) Value adjustments on investments	29	58,398	85	65,708
	c) Losses on realisation of investments	30	46,208	86	80,187
	Total	31	189,055	87	249,125
10.	Unrealised asset and financial charges relating to	31		0/	
	investments arising from pension fund management	32	144,877	88	120,333
11.	Other technical charges, net of reinsurance	33	61,034	89	59,021
12.	(-) Share of profits on investments transferred to the non-technical account (item III. 4)	34	98,917	90	94,094
13.	Life business technical result	35	204,757	91	205,307
	III. NON-TECHNICAL ACCOUNT				
1.	Non-Life business technical result (item I.10)	36	800,704	92	428,015
2.	Life business technical result (item II. 13)	37	204,757	93	205,307
3.	Gains on Non-Life business investments				
	a) Gains arising from investments	38	800,465	94	656,914
	b) Reversals of value adjustments on investments	39	73,956	95	59,252
	c) Gains on realisation of investments	40	109,760	96	417,401
	Total	41	984,181	97	1,133,567
4.	(+) Share of profits on investments transferred from the Life business technical account (item II. 12)	42	98,917	98	94,094
5.	Non-Life business asset and financial charges				
	a) Investment management expenses and interest expense	43	158,088	99	118,998
	b) Value adjustments on investments	44	124,472	100	161,967
	c) Losses on realisation of investments	45	84,840	101	91,178
	Total	46	367,399	102	372,144
6.	(-) Share of profits on investments transferred to the Non-Life business technical account (item I. 2)	47	387,806	103	455,511
7.	Other income	48	323,087	104	274,350
8.	Other charges	49	647,665	105	498,867
9.	Profit (loss) from ordinary operations	50	1,008,775	106	808,811
10.	Extraordinary income	51	210,519	107	84,958
11.	Extraordinary expenses	52	218,034	108	75,281
12.	Profit (loss) from extraordinary operations	53	(7,515)	109	9,678
13.	Pre-tax profit (loss)	54	1,001,260	110	818,489
14.	Income tax on profit (loss) for the year	55	225,269	111	173,182
15.	Profit (loss) for the period	56	775,991	112	645,307

1

Fitch improves UnipolSai Restricted Tier 1 rating

On 8 March 2024, the Fitch rating agency raised the Restricted Tier 1 rating (ISIN code XS2249600771) issued by UnipolSai SpA from BB to BB+. The rating improvement took place in the context of an update of the Fitch Ratings methodology, which revised its assessment on some types of subordinated bond issues, mainly of European insurance and reinsurance companies.

Issue of a "Tier 2" subordinated instrument and early repayment of a "Tier 1" loan

On 15 May 2024, the Board of Directors of UnipolSai authorised the issue by the Company of a Tier 2 subordinated capital instrument - "Tier2"- denominated in Euro, at a fixed rate, for a maximum nominal amount not exceeding €750m (the "**Issue**" and the "**Tier 2**"), to be placed exclusively with qualified Italian and foreign investors (with the exception of US investors) and to be listed on the regulated market of the Luxembourg Stock Exchange.

Tier 2 was issued on 23 May 2024 at 99.853%, with a fixed annual coupon of 4.9%. The issue met with strong investor interest, confirming the solid reputation that UnipolSai and the Unipol Group enjoy in international markets. During the placement, orders in excess of €1.65bn were received, covering the book by about 2.2 times.

About 80% of Tier 2, which was assigned a Ba1 rating for Moody's and BBB- for Fitch, was placed with foreign institutional investors.

For the purposes of efficient management of its liabilities and subject to the favourable outcome of the Issue, the Board of Directors of UnipolSai also resolved the exercise by the Company of the early repayment option, already authorised by IVASS, of the perpetual subordinated bond loan classified in Tier 1 basic own funds equal to €750m, named "Euro 750,000,000 Fixed/Floating Undated Subordinated Notes" (ISIN XS1078235733), classified in Tier 1 basic own funds. The early repayment was completed on 18 June 2024, contributing to the containment of UnipolSai's leverage.

Renewed Bancassurance agreement with BPER

On 22 March 2024, UnipolSai and BPER signed the renewal of the agreement "for the distribution of UnipolSai insurance products and standardised banking products of the BPER Group", with an extension of the expiry date to 31 December 2027.

Trade union agreement relating to the Supplementary Corporate Agreement

On 28 February 2024, a possible bridge agreement was signed with the Trade Unions, subsequently approved by workers in the insurance sector by means of a referendum and by the Board of Directors of Unipol Gruppo and UnipolSai on 21 March 2024. The aim of this agreement was to improve company welfare benefits (supplementary pension and welfare credit, the latter valid for 2024), while also recognising an improvement in the Variable Company Bonus, in correlation with the use of holidays and mandatory training, and a one-off amount for the years 2022 and 2023.

Trade union agreement regarding personnel and access to the Solidarity Fund

As part of the process undertaken to pursue continuous and gradual generational turnover, as well as the strengthening of new specialisations and skills, on 15 July 2024 an agreement was entered into with the trade unions to implement a voluntary pre-retirement plan for around 600 colleagues, through:

- redundancy incentives for employees who have already met or will meet the "Fornero Reform" pension requirement by 31 October 2025; in this case the mutually agreed termination of the employment contract was set for 31 January 2025 or will gradually be set as the last day prior to meeting the requirements for the aforementioned pension treatment for those who have already met the requirements for a total of 63 employees;
- use of the extraordinary section of the Solidarity Fund, for colleagues who meet pension requirements between
 1 November 2025 and 31 December 2029; in this case, the consensual terminations of contract of these employees will take place with access to the extraordinary benefits of the Solidarity Fund starting from:

- 1 February 2025 (termination/last day of work on 31 January 2025) for those who will accrue the pension between 1 November 2025 and 31 December 2027, for a total of 64 employees;
- 1 July 2025 (termination/last day of work on 30 June 2025) for those who will accrue pension between 1 January 2028 and 31 December 2029, for a total of 449 employees.

In December 2024, a trade union agreement was signed on voluntary pre-retirement arrangements for executive personnel who will meet pension requirements due to either the number of years of contributions or old age by 31 December 2029. This agreement refers to the provisions of the system governed by Art. 4, paragraphs 1 to 7-ter, of Law no. 92 of 28 June 2012 ("Fornero" law), as amended by Art. 34, paragraph 54, of Law no. 221 of 17 December 2012 and Art. 1, paragraph 160, of Law no. 205 of 27 December 2017.

The potential recipients of the voluntary pre-retirement plan include 14 senior executives.

Resignation of the Vice Chairman

On 27 June 2024, Mr. Fabio Cerchiai resigned from the office of Vice Chairman and Director of UnipolSai, effective on the same date.

This resignation is the result of the appointment, on 19 April, of Mr. Cerchiai as Director and Chairman of the Board of Directors of BPER, a position that led to a situation of incompatibility for the purposes of the "interlocking" regulations. Mr. Cerchiai – a non- executive and non-independent Director, nor a member of any committee – was appointed by the Ordinary Shareholders' Meeting on 27 April 2022, within the only list submitted by the majority shareholder Unipol Gruppo SpA.

Appointment of new directors of the Parent

On 21 October 2024, the ordinary shareholders' meeting of Unipol approved an increase in the number of Directors of the Company from 15 to 19 and the appointment of Matteo Laterza, Stefano Caselli, Giusella Dolores Finocchiaro and Rossella Locatelli as new Directors, approving the proposal submitted by the shareholders participating in the shareholders' agreement to which some Unipol Shareholders are party. The mandate of the newly-appointed Directors will expire at the same time as that of the other Directors currently in office, on the occasion of the Shareholders' Meeting to approve the 2024 financial statements. All of the new Directors have direct experience at leading insurance companies, as each of them has held the position of Director at UnipolSai and Matteo Laterza was its Chief Executive Officer. The CVs of these Directors are available on the Company's website at www.unipol.com.

Cooperative compliance regime with the Tax Authorities

In December 2024, Unipol was admitted by the Tax Authorities to the cooperative compliance tax regime. The main objective of the cooperative compliance regime is to establish a relationship of trust and transparency between the Italian Tax Authorities and the taxpayer, to increase the level of certainty on relevant tax matters. In particular, the collaboration takes place through constant and preventive dialogue aimed at a shared assessment of situations likely to generate tax risks. Admission to the cooperative compliance regime is the final step of a screening performed by the Tax Authorities following the submission of the application last December 2023. This admission is based on the company's possession of an adequate system for the detection, management and control of tax risks, integrated within a broader internal control system, in line with international best practice.

Merger by incorporation of Centri Medici Dyadea Srl into Società e Salute SpA

The merger by incorporation of Centri Medici Dyadea Srl into Società e Salute SpA became effective from 1 January 2024.

1

DDOR joins the Ogyre community

In line with the commitment already undertaken by the Unipol Group, in January 2024 **DDOR** also joined the large community of **Ogyre**, with the aim of pursuing a **sustainable development strategy** by contributing to **protection of the seas**. DDOR purchased 1,000 Ogyre water bottles, an investment aimed at removing 1,000 kg of marine litter and contributing to the regeneration of the Mediterranean Sea. DDOR's commitment to its alignment with a high ESG standard was recognised and awarded in 2022 by Confindustria Serbia and in 2023 by the Italian-Serbian Chamber of Commerce.

Welfare, Italia

In October 2024, the "Welfare, Italia" Forum entitled "Opportunities for generating value in the Welfare system" was held in Rome. During the event, which opened with remarks from the President of the Republic Sergio Mattarella, the 2024 Report of the "Welfare, Italia" Think Tank was presented, supported by Unipol Gruppo with the collaboration of The European House - Ambrosetti (TEHA), and with the support of a scientific committee. The cross-cutting role of prevention to respond to the evolutionary challenges of the welfare system, as an element capable of reducing systemic costs, medium-long term welfare system sustainability, the role of the private sector and social investments are just some of the topics of debate discussed during the annual Welfare Italia Forum. For over a decade, the "Welfare, Italia" Think Tank has been a place for analysis, study and reflection on welfare topics, open to dialogue between the main public and private sector stakeholders: decision-makers, national and local government representatives, social parties, pension and welfare funds, company and worker representatives, universities and the third sector.

Advertising and Sponsorships

Unipol and Ducati Corse still together in the MotoGP challenge

Unipol remains alongside **Ducati Corse** in the **MotoGP World Championship** as **Official Sponsor** through a renewed partnership for the 2024 and 2025 seasons.

Sport Heroes UnipolSai

From 19 April 2024, "Sport Heroes UnipolSai" was launched on the DAZN app, also available free of charge. This is an original UnipolSai video series that tells the story of five athletes, an expression of the excellence of Italian sport and its deeper values: Gregorio Paltrinieri (swimming), Simone Giannelli (volleyball), Carlotta Gilli (paralympic swimming), Laura Rogora (climbing) and Mattia Furlani (long jump).

Title Sponsor of the Milan Forum

In May 2024, Unipol's partnership with Forumnet (owner and manager of the Milan Forum) was formalised, with the insurance group, as title sponsor, acquiring the naming rights of the iconic Milan facility, which thus took on the name **Unipol Forum**, on the basis of a multi-year agreement that will be developed from May 2024 to December 2026, with the option to extend the contract for an additional year until the end of 2027.

Unipol supporter of the 2025 Jubilee

After the engaging experience as Supporter of the 2016 Jubilee of Mercy, Unipol is once again supporting the Holy See for the **Jubilee Year 2025**, which will involve millions of pilgrims and volunteers from all corners of the world. This support is also expressed through concrete aid for the needs of the Jubilee Year, contributing in particular to the implementation of the important "13 houses" campaign, an initiative strongly desired by Pope Francis in favour of the homeless and marginalised in various countries worldwide.

Recognitions

MF Insurance Awards 2024

On **8 February 2024**, during the award ceremony of the **MF Insurance Awards 2024**. **4"Compagnia di Valore" awards** were won by **UnipolSai** for the "Best technical result": "Best Technical Result in the Assistance Class", "Best Technical Result in the Legal Expenses Class" and "Best Technical Result in the General TPL Class". **UnipolSai** also won the **Insurance Elite** award ("Best ecosystem strategy") for the new business acquisition campaign for healthcare (Centro Medico Santagostino) and mobility (long-term rental) in symbiosis with the protection offer, in addition to the **MF Innovazione** award for the Omnichannel Evolution of the distribution model.

RepTrack Company ranking

The Unipol Group is the leading company in terms of reputation in the insurance and banking sector according to the specific model built by **The RepTrak Company**, an international company specialised in reputation measurement that every year assesses 7k companies on an international basis in around 40 markets. Ten years after the launch of the *Reputation Management* programme - which involves the continuous measurement of corporate reputation on a monthly basis among a representative sample of the Italian population and on an annual basis among six other key stakeholders - the Unipol Group, even in a year of a generalised reputational decline in all corporate sectors, in April 2024 confirmed its leadership position with a positive difference of +9.9 points compared to the average reputational difference in the insurance sector and +10.7 points compared to the average in the banking sector. A positive gap compared to the constantly growing insurance sector, which rose from +5.7 points in 2019 to +9.9 points in 2023, for a reputational performance of 77.6 points on a scale from 0 to 100, which places Unipol in the "*Strong*" (70-79) bracket.

<u>Urban Up: the prestigious CTBUH Award of Excellence goes to Unipol Tower</u>

In the 2024 edition of the CTBUH (Council on Tall Buildings and Urban Habitat) Annual Awards, Unipol Tower was the only new Italian building to be recognised in the 20 categories of the competition. During the CTBUH 2024 International Conference, which was held from 23 to 27 September 2024 between London and Paris and which each year sees the participation of over 1,300 delegates from 50 countries around the world, Unipol Tower received the prestigious Award of Excellence in the Tall Building 100-199 metres category. This is an authoritative global recognition that rewards projects that have made an extraordinary contribution to the progress of tall buildings and the urban environment, by achieving the highest sustainability standards.

Unipol confirmed as the strongest insurance brand in Italy

The 2024 Brand Finance Insurance Report, which assessed insurance brands on the basis of their ability to influence consumers' choices, recognised UnipolSai (now merged into Unipol) as the strongest insurance brand in Italy. This prestigious result confirms its leading position in the Italian insurance market and the strength of the brand. In fact, UnipolSai (now merged into Unipol) obtained an exceptional score, between 8/10 and 9/10 across nearly all key indicators: brand familiarity, high knowledge, products suited to needs, overall reputation and propensity to buy. The score in the "Propensity to accept higher prices for the services offered" category is particularly noteworthy, which indicates the trust and value that customers recognise in UnipolSai products and services. The Company was also praised for its ease of dialogue and customer service quality.[BP1]

MF Best ESG Rating Award

In October 2024, UnipolSai was awarded the "MF Best ESG Rating Award", assigned by Class Editori - Milano Finanza. At the basis of the recognition is the rating that Standard Ethics issued, EEE-, the highest in Italy, "For having pursued structural streamlining and innovations in line with the Sustainability policies promoted by the EU, UN and OECD. The Strategic Plan and Sustainability Policy include Guidelines and ambitious objectives for the protection of the Environment (Climate Strategy), Social issues (Human Rights Guidelines) and Governance (Anti-Corruption Guidelines)".

1

Insurance business highlights

	Financial Statements	Aggregate Figures
Amounts in €m	2024	2023
Gross premiums	11,505.7	11,250.7
% variation (1)	2.3	
Direct premiums	10,907.5	10,762.5
% variation (1)	1.3	
Payments (claims, expiries, surrenders and annuities)	8,982.4	8,101.8
% variation (1)	10.9	
Operating expenses (net of reinsurance)	2,477.3	2,322.7
% variation (1)	6.7	
Expense ratio Non-Life business (2)	29.7%	29.3%
Expense ratio Life business (2)	4.9%	4.2%
Loss ratio with OTI ratio (3)	61.0%	76.7%
Combined ratio direct business with OTI ratio (4)	90.6%	106.0%
Net gains on investments and net realised gains		
-excluding class "D" and impairment/reversals	1,563.3	1,625.6
% variation (1)	(3.8)	
-excluding class "D" and including impairment/reversals	1,516.6	1,540.7
% variation (1)	(1.6)	
Net profit (loss)	776.0	645.3
% variation (1)	20.3	
No. of agencies	1,893	1,991
No. of agents	3,599	3,643
No. staff (5)	6,730	6,580

⁽¹⁾ Percentage variation on the previous year

⁽⁵⁾ Sum of the loss ratio and the ratio of operating expenses to premiums earned for the Non-Life business and premiums written for the Life business, respectively.

(6) Full Time Equivalent - FTE: 6,546 (6,391 in 2023)

	F: 116: .	A
	Financial Statements	Aggregate Figures
Amounts in €m	2024	2023
Investments and cash and cash equivalents	53,424.2	51,416.1
% variation (1)	3.9	
Technical provisions	48,550.4	48,095.5
% variation (1)	0.9	
% Technical provisions/Premiums ratio		
- Non-Life	180.5	196.6
-Life	951.8	878.2
- Non-Life + Life	422.0	427.5
Shareholders' equity	7,077.2	6,583.6
% variation (1)	<i>7.5</i>	

⁽¹⁾ Percentage variation on the previous year

⁽²⁾ Percentage ratio of operating expenses to premiums earned for the direct Non-Life business

 $⁽³⁾ Percentage\ ratio\ of\ operating\ expenses\ to\ premiums\ written\ for\ the\ direct\ Life\ business$

⁽⁴⁾ Loss ratio for direct business, including OTI ratio, i.e. the ratio between the net balance of other technical items and the change in other technical provisions and earned premiums

Share performance

Information on share performance

At the end of December 2024 the official price of the Unipol share was €12.003, in the last 12 months recording an increase of 132.2% against an increase in the FTSE Italia All-share index of 12.0%.

Capitalisation values

Capitalisation at 31 December 2024 amounted to €8,631m (€3,704m at 31/12/2023).

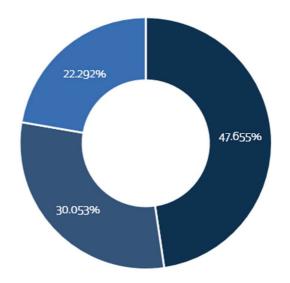
1

Shareholding structure

The shareholding structure at 31 December 2024 is shown in the chart below:

Main Shareholders of Unipol Assicurazioni

- Market
- Shareholder's Agreement
- Additional shareholdings held by signing parties not allocated to the Shareholder's Agreement



As then rendered public according to current legislation, 16 shareholders signed a shareholders' agreement relating to Unipol Assicurazioni SpA (now Unipol Gruppo SpA). That agreement, which was renewed on 15 December 2023, regarded 215,621,214 ordinary shares, representing 30.053% of the share capital of Unipol. Please also recall that the Extraordinary Shareholders' Meeting of 30 April 2020 approved, *inter alia*, the amendment of Art. 6 of the By-Laws of Unipol, introducing the increased voting right pursuant to Art.127-*quinquies* of Legislative Decree no. 58 of 24 February 1998, as amended. The Company then adopted the Regulation on increased voting rights on 25 June 2020. At 31 December 2024, 344,920,030 shares had acquired increased voting rights.

Below is the updated list of Shareholders who, at 31 December 2024, held more than 3% of Unipol voting rights, for which the increased rights took effect 24 months after registration in the Special List for entitlement to benefit from the increased vote:

Direct shareholder	% share of voting rights
Coop Alleanza 3.0 Soc. Coop.	29.290%
Holmo S.p.A.	9.050%
Nova Coop Soc. Coop.	8.999%
Cooperare S.p.A.	5.804%
Coop Liguria Soc. Coop. di Consumo	4.820%
Coop Lombardia Soc. Coop.	3.272%

Operating performance

At 31 December 2024, **direct insurance premiums**, gross of reinsurance, stood at €10,907.5m, up (+1.3%) compared to €10,762.5m in 2023.

Non-Life direct premiums amounted to €7,306.4m, up 5.1% (€6,951.7m at 31/12/2023).

The MV segment, with premiums equal to \leq 4,027.3m, recorded growth of 8.8% (\leq 3,701.3m in 2023). Operations were positively affected by the improvement in business margins aimed at covering growth in the cost of claims linked to the inflationary trend affecting the segment and regulatory adjustments of the reference values of damages for macroinjuries. In addition, the accessory guarantees included in the Land Vehicle Hulls class, which recorded growth of 18.2% compared to 2023, are also continuously developing.

Non-MV direct premiums amounted to €3,279.0m (+0.9% compared to 2023); the segment was positively affected by portfolio repricing and changes.

The direct business **combined ratio** at 31 December 2024, including the balance of other technical items and calculated entirely on premiums earned, stood at 90.6% against 106.0% in 2023, of which the loss ratio, including the balance of other technical items, of 61.0% (76.7% in 2023) and *expense ratio* of 29.7% of premiums written (29.3% in 2023). Recall that in 2023, there were exceptional catastrophic events in our country, mainly attributable to the flood that struck Emilia-Romagna in May and to the hail events on the regions of Northern Italy in July 2023.

The incidence of other technical items was stable (1.5% compared to 1.4% in 2023). The combined ratio net of reinsurance was 94.3% (101.0% in 2023).

The Company achieved **Life** direct premiums of €3,601.2m, down 5.5% compared to €3,810.9m recorded in 2023, marked by very significant premiums of Closed pension funds. The sales network in 2024 focused on traditional and multi-segment products, with a view to optimising the net flows of segregated funds.

The management of financial investments benefited from asset allocation decisions, focusing on investment grade securities, with a simultaneous improvement in terms of diversification and the overall risk-return profile. The gross profitability of the insurance financial investments portfolio achieved a return of 4% on invested assets, of which 0.16% from security sales. This profitability is similar to that recorded in 2023 on an aggregate basis.

With reference to real estate operations, real estate asset renovations and development continued during the year, for both direct use and third-party use.

Among the transactions during the year, note in particular the contribution of some properties owned by the Company to the Tikal and Oikos funds, managed by the subsidiary Unipol Investimenti SGR, for a total value of \leq 291.9m.

Unipol Assicurazioni recorded a net profit at the end of the period of €776.0m in 2024, compared to €645.3m in the previous year on an aggregate basis.

The aspects with the greatest impact on the operating performance were as follows:

A. At the end of 2024, premiums were €11,505.7m, of which €10,907.5m in direct business, with breakdown as follows:

mou		

Premiums	Non-Life	Life	Total 2024	Total 2023	% Var.	Var.on 2023
Direct business	7,306.4	3,601.2	10,907.5	10,762.5	1.3	145
Indirect business	597.7	0.4	598.2	488.2	22.5	110
	7,904.1	3,601.6	11,505.7	11,250.7	2.3	255
Premiums ceded	363.3	8.5	371.9	288.8	28.8	83
Premiums retained	7,540.8	3,593.1	11,133.9	10,961.9	1.6	172
% breakdown	67.7	32.3	100.0			

The net retention of acquired premiums was 96.8%, down with respect to the previous year (97.4%). The result from technical insurance management, which also includes operating expenses and allocation of the share of gains on investments, was overall positive for €1,005.5m (€633.3m in 2023) with the breakdown showing €204.8m for the Life business and €800.7m for the Non-Life business.

- B. Total operating expenses (including acquisition and collection commissions and other acquisition and administrative expenses) were €2,477.3m (+6.7% compared to 2023), with an incidence on (Life and Non-Life) premiums of 21.5% (20.6% in 2023). Net of reinsurers' commissions, total operating expenses were equal to €2,383.6m (+6.3% compared to 2023).
- C. Investments and cash and cash equivalents (net of impairment) reached €53,424.2m, (€51,416.1m in 2023), of which €8,223.3m (€7,361.4m in 2023) relating to investments in Class D.
- D. Gains on investments and financial income, net of losses on investments and financial charges, excluding those benefiting policyholders that bear the risk and investments arising from pension fund management Class D, amounted to €1,434.5m, up €219.7m on 31 December 2023.

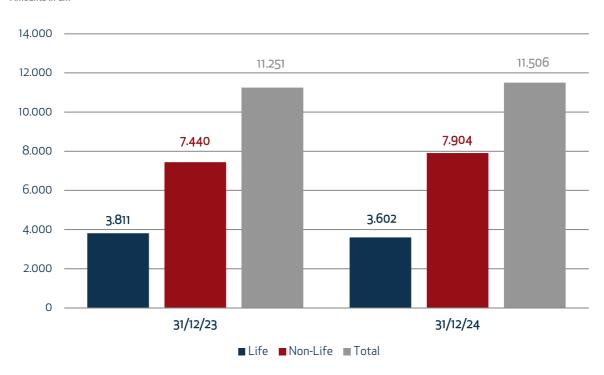
 Net gains on investments and financial income, including net realised capital gains and impairment and reversals of impairment losses, amounted to €1,516.6m, increasing by €117.7m compared to 31 December 2023 (€1,398.9m in 2023, +8.4%).
- E. Technical provisions for the Life and Non-Life businesses reached a total amount, at the end of 2024, of €48,550.4m (+0.9%); net of the reinsurer's share, they amounted to €47,918.6m (+1.6%). The technical provisions-premiums ratio was 180.5% in the Non-Life business (196.6% in 2023) and 951.8% in the Life business (878.2% in 2023).
- F. Profit from ordinary operations amounted to €1,008.8m, while there was a loss from extraordinary operations, which came to a negative -€7.5m, bringing pre-tax profit to €1,001.3m.
- G. Taxes for the period had a negative effect on the profit for the period of €225.3m.

Therefore, the net profit for the year amounted to €776.0m, compared to €645.3m in the previous year.

The shareholders' equity of the Company, including the profit for the year, was €7,077.2m.

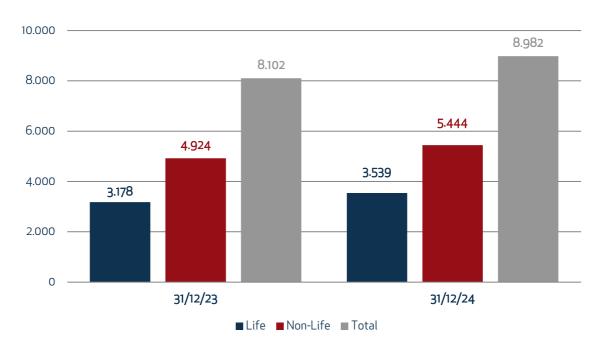
Total premiums

Amounts in €m

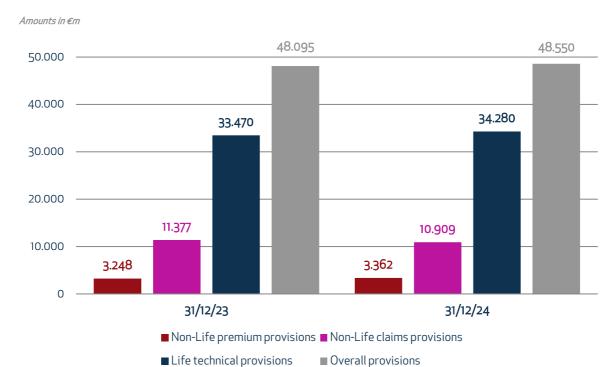


Payments

Amounts in €m



Technical provisions



NB. Non-Life premium provisions also include supplementary provisions.

Premiums

Premiums acquired at 31 December 2024 amounted to a total of €11,505.7m, an increase of 2.3%. The breakdown of premiums by class, the composition ratios and the percent variations on the previous year are shown in the table below, complying with the classification of risks set out in Italian Legislative Decree 209 of 7 September 2005 ("Insurance Code"), Art. 2, paragraph 1 (Life business), and paragraph 3 (Non-Life business).

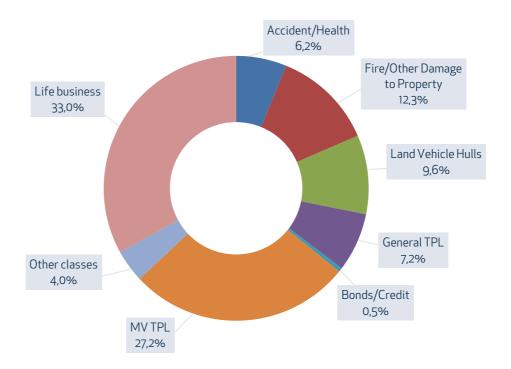
Premiums by class

Amounts in €k

Amoun	<u>ts in €k</u>						
Code	Class	FY 2024	% Comp.	FY 2023	% Comp.	Variation 20 amount	24/2023 %
	ITALIAN DIRECT BUSINESS						
	Non-Life business						
1	Accident	597,410	5.5	608,258	5.7	(10,848)	(1.8)
2	Health	73,757	0.7	127,471	1.2	(53,714)	(42.1)
3	Land Vehicle Hulls	1,052,283	9.6	890,309	8.3	161,973	18.2
4	Railway rolling stock	791	0.0	1,002	0.0	(210)	(21.0)
5	Aircraft	836	0.0	1,904	0.0	(1,067)	(56.1)
6	Sea, lake and river vessels	6,442	0.1	6,065	0.1	<i>377</i>	6.2
7	Goods in transit	17,345	0.2	18,693	0.2	(1,348)	(7.2)
8	Fire	688,459	6.3	642,664	6.0	45,794	7.
9	Other damage to property	657,230	6.0	639,439	5.9	17,792	2.8
10	Land Vehicle TPL	2,964,818	27.2	2,801,128	26.0	163,691	5.8
11	Aircraft TPL	2,054	0.0	1,989	0.0	65	3.3
12	Sea, lake and river TPL	10,240	0.1	9,910	0.1	330	<i>3.3</i>
13	General TPL	781,987	7.2	780,020	7.2	1,967	0.3
14	Credit	329	0.0	200	0.0	128	63.9
15	Bonds	55,238	0.5	56,065	0.5	(826)	(1.5,
16	Pecuniary losses	82,463	0.8	74,534	0.7	7,929	10.6
17	Legal expenses	86,843	0.8	80,884	0.8	5,960	7.4
18	Assistance	227,836	2.1	211,128	2.0	16,708	7.9
	Total Non-Life business	7,306,361	67.0	6,951,661	64.6	354,700	<i>5</i> .
	Life business						
1	Whole and term life insurance	1,954,597	17.9	1,708,703	15.9	245,894	14.4
Ш	Unit-linked/index-linked policies	129,685	1.2	149,106	1.4	(19,421)	(13.0)
IV	Health	15,569	0.1	14,146	0.1	1,423	10.
٧	Capitalisation insurance	131,930	1.2	151,265	1.4	(19,335)	(12.8)
VI	Pension funds	1,369,397	12.6	1,787,647	16.6	(418,251)	(23.4,
	Total Life business	3,601,178	33.0	3,810,867	35.4	(209,689)	(5.5,
	Total Direct business	10,907,539	100.0	10,762,528	100.0	145,011	1.3
	INDIRECT BUSINESS						
	Non-Life business	597,750	99.9	488,007	100.0	109,743	22.5
	Life business	422	0.1	158	0.0	264	166.5
	Total Indirect business	598,172	100.0	488,165	100.0	110,007	22.5
	TOTAL PREMIUMS	11,505,711		11,250,693		255,018	2.5

In 2024, taxes (borne by policyholders) amounting to €1,129,601k were collected on premiums, along with contributions to the National Health Service amounting to €312,430k

Direct premiums



Non-Life insurance business

Direct business premiums at 31 December 2024 amounted to \in 7,306.4m, up 5.1% compared to 2023 due to the growth of +8.8% in the MV segment and +0.9% in Non-MV. Also considering indirect business, premiums acquired during the year amounted to \in 7,904.1m (\in 7,439.7m in 2023).

In the MV segment, premium growth concerned both the MV TPL segment, as a result of the higher average premium, and Land Vehicle Hulls where, in addition to growth in the average premium of the various covers, a significant distribution agreement signed at the end of 2023 also had an effect.

In Non-MV, slight growth was caused by the Property classes, on which significant tariff repositioning actions were carried out, which offset the decline in the individuals segment, mainly related to the reduction in the Health class for the UniSalute 2.0 project, which aims to centralise the portfolio on the Group's specialist company.

With regard to claims reported, 1,851,585 claims were received during the year with reference to all Non-Life classes, with a decrease of 19.9% compared to those received in 2023, mainly due to the decrease in the Health class, following the transfer of the portfolio to Unisalute, and secondarily to the Property and Land Vehicle Hulls classes, whose performance in 2023 was burdened by the well-known events that occurred in July, while in 2024 it began to benefit from the initial results of the shares in portfolio.

In 2024, the Claims Area managed 1,235,637 claims reported during the year for the Company (of which roughly 78% have already been settled with payment) in addition to 507,682 claims from previous years outstanding at 1 January or reopened (of which 71.5% already settled with payment).

"Fault" claims (Non-Card, Debtor Card or Natural Card) totalled 465,152, down by 5.9% (494,312 in 2023).

Claims that present at least a Debtor Card claims handling totalled 286,227, down (-4.1%) compared to the same period in the previous year.

Handler Card claims were 342,877 (including 70,448 Natural Card claims, claims between policyholders at the same company), down by 6.6%. The settlement rate in 2024 was 79.1%, up from the same period of last year (78.1%).

The weight of cases to which the Card agreement may be applied (both Handler Card and Debtor Card claims)¹ out of total cases (Non-Card + Handler Card + Debtor Card) in 2024 was equal to 85.3% (unchanged compared to 2023).

The average cost (amount paid plus amount reserved) for claims reported and handled (including claims incurred but not reported) increased by +8.2% in 2024 (+1.5% in 2023). The average cost of the amount paid out rose by 3.2% (+3.5% in 2023).

The strong increase is linked to the review of the tables of the Court of Milan used to assess the cost of claims with serious injuries.

The table below, regarding Italian direct business and for the main classes concerned, illustrates the claims settlement rate at 31 December 2024 and the comparison with 31 December 2023, obtained by comparing the number of claims paid out to the number of claims reported in the period or set aside at the end of the previous year, net of those cancelled as they were not followed up on.

Percei	ntage	amo	unts

Class	Curi clai		Prior-year claims		
	2024	2023	2024	2023	
Accident	64.1	62.4	71.5	71.0	
Health	81.7	82.0	68.8	68.9	
Land Vehicle Hulls	85.7	75.3	84.1	87.5	
Fire	68.8	49.4	82.9	67.9	
Other damage to property	73.7	67.7	83.6	79.5	
General TPL	62.6	63.2	44.3	42.9	
Motor TPL under management (NC+HC)*	76.5	75.6	58.4	57.4	
"Non-Card" Motor TPL	64.2	64.2	46.1	45.1	
"Handler Card" Motor TPL	79.2	78.1	68.2	68.5	
"Debtor Card" Motor TPL	73.6	73.7	73.6	72.5	

^{* (}NC = No Card - CG= Handler Card)

Overall, charges relating to claims for the current and previous years, net of reinsurance, came to €4,700.3m, and dropped compared with 2023 (-5.0%) due primarily to the comparison with 2023, which was burdened by the exceptional events noted above.

¹ "Debtor Card claims" are those claims managed by other companies for which their policyholders are fully or partially liable, and are settled through a specific clearing house set up at CONSAP.

[&]quot;Handler Card claims" are those managed by companies whose policyholders are not liable, either fully or partially. In these cases, the company receives a lump-sum repayment from the counterparty's insurance company. Lastly, Non-Card claims are those which do not fall within the Card agreement.

With regard to Italian direct business, claims paid from the current and previous years resulted in an outlay (net of coinsurers' share and recoveries, including appraisal costs) of €4,479.7m, an increase of €261.3m compared with 2023 (+6.2%).

Total Non-Life technical provisions reached €14,270.4m at the end of the year, a decrease of €355.0m (-2.4% compared with 31/12/2023), amounting to 180.5% of premiums acquired (196.6% at 31/12/2023).

Operating expenses in the direct and indirect Non-Life business, including acquisition and collection commissions and other acquisition costs and administrative expenses, amounted to $\[\in \] 2,209.5m$ compared with $\[\in \] 2,082.1m$ in 2023. The incidence of operating expenses on premiums earned referring only to direct business was 29.7% (29.3% in 2023).

The technical result showed a positive balance of ≤ 800.7 m (≤ 428.0 m in the previous year). The transfer of the share of net gains on investments came to ≤ 387.8 m, compared with ≤ 455.5 m in the previous year. Below we provide information on the technical performance of the main classes.

		Claims Paid			Claims Reported			
			Cidillis Palu			Ciainis Reported		
		2024	2023	% Variation	2024	2023	% Variation	
Amounts	s in €k			70 / 41 / 41 / 41	Number	Number	70 (41 (41 (41 (41 (41 (41 (41 (41 (41 (41	
CLASS	Italian Direct Business - Non-Life business							
1	Accident	274,474	276,695	(0.8)%	79,503	83,857	(5.2)%	
2	Health	83,601	142,061	(41.2)%	136,785	402,964	(66.1)%	
4	Railway rolling stock	1,322	5,533	(76.1)%	1	1	0.0%	
5	Aircraft	692	6,279	(89.0)%	18	26	(30.8)%	
6	Sea, lake and river vessels	4,804	4,777	0.6%	360	388	(7.2)%	
7	Goods in transit	4,884	4,525	7.9%	2,037	2,078	(2.0)%	
8	Fire	732,902	534,641	37.1%	51,616	114,299	(54.8)%	
9	Other damage to property	440,754	363,055	21.4%	219,002	229,378	(4.5)%	
11	Aircraft TPL	739	515	43.4%	21	21	0.0%	
12	Sea, lake and river TPL	7.777	6,989	11.3%	829	1,011	(18.0)%	
13	General TPL	374,283	343,488	9.0%	83,358	87,377	(4.6)%	
14	Credit	82	235	(65.3)%		1	(100.0)%	
15	Bonds	15,304	2,178	602.8%	395	486	(18.7)%	
16	Pecuniary losses	21,468	30,711	(30.1)%	28,437	27,882	2.0%	
17	Legal expenses	14,230	15,290	(6.9)%	8,048	8,045	0.0%	
18	Assistance	107,212	106,168	1.0%	438,483	441,763	(0.7)%	
	TOTAL NON-MV BUSINESS	2,084,530	1,843,140	13.1%	1,048,893	1,399,577	(25.1)%	
10	Land Vehicle TPL	1,737,497	1,791,936	(3.0)%	465,152	494,312	(5.9)%	
3	Land Vehicle Hulls	657,696	583,372	12.7%	337,540	416,528	(19.0)%	
	TOTAL MV BUSINESS	2,395,193	2,375,307	0.8%	802,692	910,840	(11.9)%	
	TOTAL NON-LIFE BUSINESS	4,479,723	4,218,447	6.2%	1,851,585	2,310,417	(19.9)%	

Accident

Direct premiums €597.4m (-1.8%) Number of claims reported 79,503 (-5.2%) Claims paid out €274.5m (-0.8%) Charges relating to claims €263.7m (-15.9%)

The Accident class closed the year 2024 with premiums down.

The macroeconomic scenario continues to cause a contraction in the insurance spending capacity of customers and the various commercial initiatives implemented partially supported development and retention. In the Retail area, the decrease in premiums was caused by the drop in Traffic Accident insurance contracts, signed when MV policies are taken out, which are therefore correlated with trends in MV TPL prices, while other individual policies showed a recovery. In the segment of collective risk cover in the area of Tenders for Public Entities and Sports Federations, the more restrictive underwriting policy aimed at recovering margins continued, leading to a contraction in premiums, while in the other segments premiums were up.

With regard to claims, there was a decrease in both the number and the cost in all segments, resulting from the rebalancing and recovery policies undertaken, which resulted in an improvement in the technical ratio and confirmed the positive technical balance of the class.

Health

Direct premiums €73.8m (-42,1%) Number of claims reported 136,785 (-66.1%) Claims paid out €83.6m (-41.2%) Charges relating to claims €49.1m (-57.6%)

The reduction in premiums that began in 2023 was due to the consolidation of the UniSalute 2.0 project, which involved the centralisation of the health portfolio with UniSalute, the Group's specialist company. The reduction effect for the year 2024 is mainly due to the transfer of group policies with a significant collection volume to UniSalute, while in the retail portfolio the decrease was more gradual.

Also with regard to claims, the decrease was due to the same collective policies characterised by a high claims frequency, on cover with a low average cost.

The year 2024 closed with an improvement in the class's already positive technical balance.

Land Vehicle Hulls

Direct premiums €1,052.3m (+18.2%) Number of claims reported 337,540 (-19.0%) Claims paid out €657.7m (+12.7%) Charges relating to claims €599.4m (-17.2%)

Premiums recorded a double-digit growth trend, due in particular to the Car Fleet segment thanks to an important agreement with a leading international Group. The increase in premiums for the Single Car part is, however, significant and mainly determined by the increase in the average premium of some relevant guarantees, including Natural Events, Kasko (Comprehensive cover) and Glass replacement/repair.

The sharp decline in claims and costs was caused by the comparison with 2023, which was burdened by exceptional natural flood and hail events and the initial results linked to class portfolio actions.

The trends observed brought the class into positive territory.

Fire

Direct premiums €688.5m (+7.1%) Number of claims reported 51,616 (-54.8%) Claims paid out €732.9m (+37.1%) Charges relating to claims €339.7m (-72.8%)

The **Fire** class confirmed the significant increase in premiums recorded during the year, with growth both in the Retail Line, in the Home segment, and in the SME (Small Medium Enterprise) Line in all business segments, with significant peaks in Condominiums, Trade and Public Entities. This positive development in premiums is mainly due to tariff changes and repositioning of the portfolio and products on the price list. The Corporate segment recorded an increase in collections linked in part to the margin recovery actions carried out starting from 2023.

There was a sharp decline in the number of claims reported, mainly due to the significant reduction in atmospheric and flood events recorded during the period compared to the exceptional ones in 2023. This reduction, together with the actions taken and a lower impact of peak claims, led to a decrease in the overall cost.

These trends brought the class's technical balance into positive territory.

Other Damage to Property

Direct premiums €657.2m (+2.8%) Number of claims reported 219,002 (-4.5%) Claims paid out €440.8m (+21.4%) Charges relating to claims €427.2m (-19.0%)

Other Damage to Property premiums confirmed growth across all Lines of Business, also due to tariff repositioning actions on products on the price list as well as the portfolio.

The decrease in the number and cost of claims mainly concerned the Commerce and Business segments, the Corporate Line segments and the Hail class. These decreases are a result of the lower impact of atmospheric events compared to the previous year, the effectiveness of the actions taken as well as the lower impact of peak claims.

The lower costs together with the increase in premiums led to an improvement in the technical result of the class.

Land Vehicle TPL

Direct premiums €2,964.8m (+5.8%) Number of claims reported 465,152 (-5.9%) Claims paid out €1,737.5m (-3.0%) Charges relating to claims €2,115.2m (+9.1%)

The class closed the year 2024 with premium growth. The measures to recover margins applied from the end of 2022, have allowed for a significant reversal of the downward trend in the average premium that had characterised the business over the last 10 years.

The rise in the average premium, accelerated in the second half of 2023 and continued, albeit to a lesser extent, in the course of 2024 guaranteed an increase in collections concerning both the Single Car and Car Fleet segments, offsetting the contraction of the consumer portfolio.

The return to post-pandemic normality has maintained a certain advantage in terms of claims frequency, which is further reduced compared to 2023, resulting in a decrease in the number of claims, also due to the portfolio decline. On the other hand, the cost of claims was up as a result of the increase in the average cost arising from inflationary pressures and case law on micro-injuries and quantification of family member losses on claims with fatalities.

The strong recovery in the average premium and the improvement in the claims frequency guaranteed the maintenance of a positive technical result of the class.

Other TPL

Direct premiums €782.0m (+0.3%) Number of claims reported 83,358 (-4.6%) Claims paid out €374.3m (+9.0%) Charges relating to claims €347.8m (+78.6%)

Other TPL premiums, always based on particularly careful underwriting policies, remained basically stable year on year. The good performance of the Corporate Line, as well as the Retail Line and the Construction and Trade segments, managed to offset the decline in the Public Entities segment, linked to portfolio actions, as well as Professionals where certification activities linked to the 110% Superbonus have been eliminated.

The decrease in claims was widespread among the various segments, while the increase in cost was due to both the greater impact of peak claims in the Small and Medium-sized Enterprises segment and the increase in average cost resulting from the careful reserving policy, also in light of the publication of the new tables for compensation for financial damages by the Court of Milan.

However, these impacts did not undermine the class's positive result.

Credit and Bonds

Direct premiums €55.6m (-1.2%) Number of claims reported 395 (-18.9%) Claims paid out €15.4m (+537.7%) Charges relating to claims -€13.3m (-566.6%)

Although premiums recovered on the first half of the year, they closed down compared to 2023 due to the reduction in NRRP transactions and increased risk selection given the deteriorating macroeconomic scenario. The underwriting of risks, especially those of a greater amount or duration, is reserved for experienced customers with a high credit rating and the underwriting of risks on customers recently acquired by the Company remains very prudent.

The decrease in claims was confirmed with an overall cost for the year in line with previous years. The settlements trend was confirmed up against claims that were easy to determine in terms of quantifying the amounts due from the Company, and the focus on recovery/recourse actions against policyholders on claims opened in previous years continued with greater vigour. Reserving remained oriented to criteria of particular prudence and there were some positive developments of disputes established in the past.

In the Credit segment, the Company operates only on request of customers without carrying out any commercial initiatives. Premiums confirmed a marginal amount, based on extremely modest, insignificant values.

Pecuniary Losses

Direct premiums €82.5m (+10.6%) Number of claims reported 28,437 (+2.0%) Claims paid out €21.5m (-30.1%) Charges relating to claims €24.3m (+77.3%)

The growth in premiums mainly concerns Tourism risks, Cyber cover and the Car Fleet segment, thanks to an important agreement with a leading international Group.

With regard to claims and costs, there were no critical situations and the increase recorded did not compromise the class's positive result.

1

Legal Expenses

Direct premiums €86.8m (+7.4%) Number of claims reported 8,048 (+0.0%) Claims paid out €14.2m (-6.9%) Charges relating to claims €8.2m (-45.2%)

The class closed the year with premiums up across all segments, particularly for the Car Fleets thanks to the above-mentioned agreement with a leading international Group.

With regard to claims, there was a decrease in cost, which further improved the already positive results of the class.

Assistance

Direct premiums €227.8m (+7.9%) Number of claims reported 438,483 (-0.7%) Claims paid out €107.2m (+1.0%) Charges relating to claims €103.9m (+1.0%)

The **Assistance** class closed the year with premiums up due to growth in the average premium for Single Cars and volume growth for Car Fleets; the growth was linked to the agreement already mentioned in the other cover linked to driving.

The cost of claims increased slightly due to the rising claims frequency, which in any case did not jeopardise the positive result of the class.

Goods in Transit

Direct premiums €17.3m (-7.2%) Number of claims reported 2,037 (-2.0%) Claims paid out €4.9m (+7.9%) Charges relating to claims €4.8m (-22.8%)

The **Goods in Transit** class recorded a decline in premiums, essentially attributable to the transfer of a material risk to the Group's specialist company. To a lesser extent, the class was affected by the strong competition in progress combined with a decrease in the turnover of some significant companies. On the other hand, commercial action and the appreciation of the network limited the loss and generated various hedging opportunities.

The loss ratio was down, as were charges relating to claims, resulting in an improvement in the already positive result of the class.

Marine Vessels

Direct premiums €6.4m (+6.2%) Number of claims 360 reported (-7.2%) Claims paid out €4.8m (+0.6%) Charges relating to claims €4.6m (+74.6%)

The **Marine Vessels** class confirmed the increase in premiums observed during the year due to the ongoing rate adjustments aimed at rebalancing trends. The portfolio mainly consisted of leisure vessels, in addition to some marginal quotas relating to commercial vessel risks.

The decrease in claims reported was appreciable, confirming the reorientation policy carried out, while the increase in the total cost caused the class's technical balance to deteriorate.

The new Non-Life Products

To be noted in the MV TPL and Land Vehicle Hulls classes, starting from May 2024, is the implementation of the provisions of Italian Legislative Decree no. 184 of 22 November 2023 ("Decreto RCA" - MV TPL Decree), in execution of Directive (EU) 2021/2118 relating to MV TPL insurance and the enforcement of the obligation to insure against such liability. In this regard, it should be noted that IVASS has recommended that all companies operating on Preventivass disable, if they have activated it, the additional suspension clause, removing it from the optional items subject to free negotiation between the parties.

The main topics covered include:

- **Kasko**: the basic guarantee was restricted to only one claim per insurance year; at the same time, a customisation called "Kasko Extra" was added which, with a premium increase, overcomes that limitation;
- **Smart Drive**: with reference to the Unibox Smart Drive device, the replacement process in the event of an ascertained fault was reviewed. In particular, the customer is invited to go to their reference agency, rather than to an approved installer, who replaces the device by associating a new serial number to the customer's voucher;
- **termination of contract**: two new cases have been included for which it is possible to proceed with the termination of the MV TPL insurance cover:
 - vehicle unsuitable for use as a means of transport, through formal communication to the Company;
 - vehicle for which the prohibition of use is documented, on a temporary or permanent basis, by virtue of a
 measure adopted by the competent authority in accordance with current legislation (e.g. administrative
 detention, confiscation and seizure).

In 2024, a number of tariff review measures were adopted for the <u>MV</u> price list, aimed at pursuing technical excellence in the Non-Life MV business and guaranteeing adequate levels of development and margins. New measures have been introduced with a view to reducing, compared to the past, the portfolio's exposure to catastrophe events; indeed, it is no longer sufficient merely to change the levels of the tariff coefficients, but it was also necessary to review the content of the offer to customers, already as of 1 February 2024.

With regard to the <u>Non-MV</u> segment, Unipol updated the **Unipol Casa&Servizi** (Home & Services) product, making regulatory and tariff revisions. Starting from January 2024, the new edition of the product was mainly focused on the "Atmospheric Events" cover with the aim of monitoring the technical performance of the guarantee with greater attention, in order to be able to support the reasonable margins with respect to the new climate and economic context. In continuity with the actions already taken in the first half of the year, also in light of the events that occurred in 2023 and 2024 in relation to natural hazards, the "Unipol Casa&Servizi" product was introduced:

- a limited realignment of the pricing on the components of Other Damage to Property;
- a more updated flood risk pricing model that includes new geographical risk maps and their updated clustering, with a view to better monitoring the areas most exposed to potential extreme events.

It is also worth noting the "Voice of Customer" (VOC) customer satisfaction continuous listening and monitoring initiative, in which the Unipol Group has been engaged for three years. The VOC model involves the administration of satisfaction questionnaires to customers who have interacted with the company, an analysis of them and recontacting dissatisfied customers, in order to understand the reasons and resolve the problems. In fact, the information collected is essential to identify needs and expectations, in order to offer a more customised and proactive service. After an initial pilot phase, starting from November 2024 the project has reached all agencies. The VOC model increases customer loyalty levels, building long-term relationships and reducing the churn rate, demonstrating that data analysis is fundamental to take strategic decisions, optimising internal processes.

Life business and Pension Funds

Total premiums (direct and indirect business) for the year 2024, equal to € 3,601.6m, were down (-5.5%) compared to the same period of the previous year, which benefited from the acquisition of five new Class VI occupational pension funds for a total of €872m. Net of Class VI Occupational Pension Funds, performance in 2024 would have increased by 10.3% compared to the same period of 2023.

The following table shows the breakdown into individual and collective policies and between periodic premiums and single premiums and the various ministerial classes, which totalled €3,601.2m:

1

		1		
	FY	FY	Variation 2024/2023	
Amounts in €m	2024	2023	amount	%
Direct Business				
Individual	1,610.9	1,490.6	120	8.1
Group	1,990.3	2,320.2	(330)	(14.2)
Total	3,601.2	3,810.9	(210)	(5.5)
Periodic premiums	637.6	657.4	(20)	(3.0)
Single premiums	2,963.6	3,153.5	(190)	(6.0)
Total	3,601.2	3,810.9	(210)	(5.5)
Ministerial Class				
Class I	1,954.6	1,708.7	246	14.4
Class III	129.7	149.1	(19)	(13.0)
Class IV	15.6	14.1	1	10.1
Class V	131.9	151.3	(19)	(12.8)
Class VI	1,369.4	1,787.6	(418)	(23.4)
Total	3,601.2	3,810.9	(210)	(5.5)

The comparison between 2024 and 2023 shows a different development of premiums by insurance class. In the individual policies sector (which shows an increase of 8.1% compared to the previous year), the distribution choice in 2024 was affected by the financial context still characterised by high interest rates, although they are falling slowly, with a consequent opportunity for development in Class I (+14.4%), captured by the Company through the new Unipol Investimento Multigest product with volumes in December of 614.7m, developed with a mix of Segregated Funds to ensure a high prospective return such as to make the product competitive with respect to other financial instruments. The 2024 offer also saw the continuation of the campaign about the Unipol Investimento Garantito product which, under certain conditions, provided for the application of a lower management fee.

Customers responded positively to the distribution offer, showing excellent sales performance in Class I in the final quarter of 2024, which made it possible to partially offset the outflows and a reduction in the net balance, which in any event remains negative. On the other hand, the offer of stand-alone Segregated Fund products reduced the development of capital light products with a reduction in Class III premiums, overall down by 13.0% compared to the fourth quarter of 2023.

Collective policies showed a decrease of 13.6% compared to the same period of the previous year, attributable to the aforementioned lower premiums of Class VI Occupational Pension Funds. Net of Pension Funds, collective policy premiums increased by 17.1% and showed excellent development in this segment as well.

To complete the reading of the data by insurance class, there was also an increase of 10.1% in Class IV, which shows significant interest from customers in pure risk products.

First year premiums declined compared to the previous year (-3.1%), particularly in Class I (-6.1%).

The amounts paid (direct and indirect business) came to a total of €3,538.8m, an increase by 11.4% compared with the previous year, broken down as follows:

Amounts in €m	2024	2023	% Variation on 2023
Class I	2,098.7	1,931.1	8.7
Class III	139.2	102.9	35.3
Class IV	0.0	0.2	(81.2)
Class V	446.3	546.3	(18.3)
Class VI	854.4	597.3	43.1
Total	3,538.8	3,177.9	11.4

During 2024, there was an increase in the amounts paid on Class I (+8.7%), Class III (+35.3%) and Class VI (+43.1%).

The following table shows the breakdown of the amounts paid according to the reason for payment, compared to the previous year.

Amounts in €m	2024	2023	% Variation on 2023
Capital and annuities accrued	466.9	422.5	10.5
Surrenders and advances	2,850.7	2,535.0	12.5
Claims	215.5	215.5	0.0
Settlement expenses	5.3	5.0	5.8
Indirect business	0.3	(0.1)	375.4
Total	3,538.8	3,177.9	11.4

The change in settlements at 31 December 2024 was an overall increase of 11.4% due to the significant rise in surrenders (+12.5%), a phenomenon already identified in 2023 and attributable to the financial context that continues to see higher interest rates and inflation than in the pre-2022 situation, when the prolonged phase of low rates and the resulting competitiveness of Segregated Funds returns had kept the surrender rate at low levels. The 2024 market context sees some timid signs of stability in surrender rates, which remain at levels below the market average. In the analysis by settlement type, there was also an increase in maturing capital (+10.5%), while claims were in line with the previous year.

Technical provisions for the direct and indirect portfolios came to €34,279.9m, an increase of 2.4% compared with the previous year.

The technical result showed a positive balance of €204.8m, compared with a positive €205.3m in the previous year.

Pension Funds

Unipol has continued to maintain its considerable position within the supplementary pension schemes market. The Company managed a total of 28 Occupational Pension Fund mandates at 31 December 2024 (22 of them for accounts "with guaranteed capital and/or minimum return").

Resources under management totalled €6,586.9m (€5,867.6m with guaranteed capital).

The assets of the open pension fund "Unipol Previdenza FPA" amounted to \leq 952.1m; the fund has 40,497 members.

The new Life Products

In January 2024, Unipol expanded the range of revaluable products with the marketing of a new single premium investment product, Unipol Investimento MultiGest, characterised by the connection to two segregated funds for the entire contract duration with an equal allocation of premiums (50% Press and 50% Fondivita).

The new product allows additional payments and provides for a reduced withholding fee in the first three years of the contract. In May 2024, this product was restyled: the new version maintained the same technical features as the previous version but included, among the segregated funds associated with the product, also Risparmio Dinamico, with the following allocation of premiums: 35% Press, 35% Fondivita and 30% Risparmio Dinamico (the latter replaced by Real Estate Unipol as of October 2024).

The new versions of the pure risk Temporary insurance in the event of death product with decreasing capital (annual premium and single premium) and constant capital (single premium) began being marketed in October. The new products are more competitive and offer greater flexibility due to the updating of demographic bases and expansion of the underwriting limits.

In the final part of the year, the Company enhanced its offer of recurring single premium products with the new **Risparmio mixESG** product. The product is characterised by several oversight mechanisms intended to provide greater continuity to the premium payment plan, in line with the corresponding single-premium product, the investments are linked in a fixed combination with the Real Estate Unipol Segregated Fund (60%) and the Unipol ESG Internal Fund (40%). The product promotes environmental or social characteristics but does not have sustainable investments as its objective. It can satisfy any sustainability preferences expressed through the consideration of certain PAIs (Principal Adverse Impacts).

The new version of the Investimento MixSostenibile product, renamed **Unipol Investimento mixESG**, began being marketed in December. The new product continues to have the same technical characteristics as the previous "MixSostenibile", with the exception of the change in the Segregated Fund (replacement of 3A Fund with Real Estate Unipol) and the reduced management fee.

Sales and settlement organisation

Structure of the sales organisation

At 31 December 2024, the agency network comprised 1,893 agencies (1,991 at 31/12/2023), of which 1,888 private agencies and 5 corporate agencies, employing 3,599 agents.

The main measures taken to support the business included:

- the campaigns aimed at improving Portfolio quality in the General Classes, with a particular focus on Property products and the relative atmospheric risk cover;
- as part of the project to relaunch the Health business, the continuation of campaigns to support new business and the migration of the Unipol Portfolio to UniSalute;
- the relaunch of commercial campaigns in the Life sector, in particular in the Protection (Temporary insurance in the event of death and Long Term Care) and Investment segments;
- the implementation of specific sales campaigns dedicated to the specialist network of agencies, consisting of nearly 2,000 salespeople, of which around 1,100 Family Welfare Specialists, 700 Business Specialists and longterm rental specialists;
- the expansion to 1,450 (from 750 at 31/12/2023) of the number of Omnichannel Representatives, the specialists in the agency responsible for promoting the opportunities deriving from the operations of customers and prospects on digital channels as well as the evolution of the omnichannel distribution model;
- the consolidation of omnichannel sales methods, developed on products to insure the home, pets and trips: customers or prospects can calculate a quote directly online (on the website and App), and purchase the policy or choose to contact an agency for consulting and the finalisation of the contract. Prospects can also sign the contract through the Contact Centre channel, active since April 2023. For these products and for the MV product, agencies can issue a quote and make it available to the customer in their Reserved Area for subsequent purchase. With these methods, from 1 January to 31 December 2024, 52,821 policies were assigned to the agencies;
- the intensification of communication activities in favour of the online renewal of expiring policies, which in 2024 led the online payment of 304,191 receipts through digital channels generating a 16.4% increase compared to the same period of 2023. The retention rate for policies viewed online also reached 85% for the MV segment and 93% for the General Classes;
- during 2024, the contactability rate rose by 5 percentage points, reaching 82%, and simultaneous growth in the collection of "complete" omnibus consents made it possible to evolve the omnichannel sales offer thanks to greater personalisation and the adoption of advanced propensity models;
- the Unipol website and App are continuously evolving, so as to improve the digital experience and enhance the services offered to more than 5.1 million customers registered in the Reserved Area. The full realisation of the effects of the new Unipol 3.0 Agreement with the agency network introduced, among other new elements, innovative systems for calculating commissions differentiated by channel, MV commissions linked to specific collection and margin growth parameters and a new Health business incentive system;
- the launch of the Salesforce project aimed at providing agencies with a new and more advanced management tool that, compared to the current one, is able to fully exploit new sales initiatives through more advanced architecture and the introduction of new functions.

DAILY, the new portal dedicated to agencies, online

Since 20 November 2024, DAILY, the new portal dedicated to Unipol agencies, has been online in a context of digital evolution that aims to offer a technologically updated website capable of further expanding and enhancing the relationship with the agencies. Already from the name, it is clear that the new DAILY portal is intended to be a daily work tool, able to provide all useful information to agencies and facilitate their sales activity.

Settlement structure

The Claims Area of Unipol Assicurazioni conducts settlement activities for the classes MV, General TPL (including Legal Expenses and Tourism), Accident and Property (Fire, Theft, Technological Risk, Mechanical Breakdowns and Other Damage to Property).

For specific types of claims (e.g. Bonds, Transport, Hail, Assistance), settlement is assigned to centralised structures reporting to the Insurance General Directorate or to external providers (mainly under specific brokered contracts), while in the Health class, settlement is assigned to UniSalute, a Group company that specialises in the Healthcare sector.

The following actions were carried out in 2024 to boost the efficiency of settlement processes:

- Telematics: the project launched in partnership with UnipolTech continued, aiming to improve the effectiveness of the boxes and increase the available dataset. With a view to the evolution of the electronic settlement process and the innovative use of the information provided by the black box for MV claims, information from the electronic data collected was also integrated in the claims application, in order to provide the adjuster with more information. Claim liability predictive models are also constantly improving in order to improve the verification by the adjuster of consistency between statements made and the actual dynamics of the event.
- Atmospheric event detection tool: the tool for detecting the intensity of atmospheric events was improved. It initially focused on precipitation intensity (up to hail), but has now been enhanced with additional maps that also represent the presence and intensity of wind phenomena and waterway flooding. These data, associated with telematics information, contribute to optimising claims management in terms of speed and accuracy in determining what took place and fault, as well as limiting the average cost.
- CPM/SPM: the Medical Report Centre (CPM) is a service offered to the injured customer with non-severe injuries
 (MV, Accident or General TPL), who is given the option to perform the medical-legal examination directly at the
 offices of the Company and then to be paid promptly. The process was optimised for the booking of the visits by
 enhancing the customer's contract service and introducing the use of new functions.
- Claims with injuries: actions also continued to be carried out to optimise the management of claims with injuries by implementing various tools and procedures, which strengthened data use to identify injury type/severity and optimise the injury management and reserving process.
- General Classes (GC) Direct Repair: the project for the creation of a network of Company craftsmen is under way,
 with the creation of UnipolHome, to favour the evolution of the current GC Direct Repair model to a more structured
 one, with full supervision by the Company. The ultimate goal of this action is to achieve benefits in terms of cost
 and service on Property settlement.
- MV and Property Customer Journey: the review of the Customer Journeys of customers who suffer an MV or Property claim was another of the priorities of the 2022-2024 Strategic Plan. Customer data and digital data collected during and after the claim using new technologies will be used to set up personalised interventions that will guarantee a multichannel, simple and rapid experience that keeps pace with the times.

Operating and settlement expenses

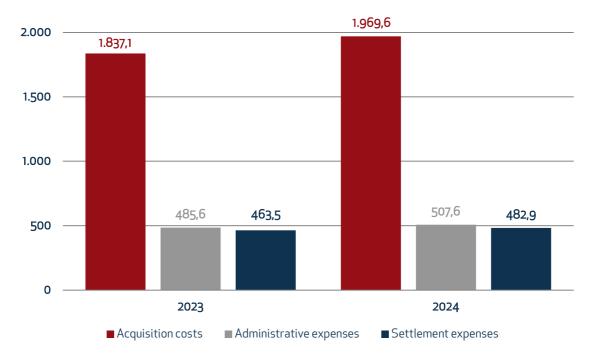
The incidence of acquisition and collection commissions on premiums, at 17.1%, was up compared to last year (16.3%).

Operating expenses in the direct and indirect Non-Life business, including acquisition and collection commissions and other acquisition costs and administrative expenses, amounted to $\[\le \] 2,09.5m$ compared with $\[\le \] 2,082.1m$ in 2023). The incidence of operating expenses on premiums earned referring only to direct business was 29.7% (29.3% in 2023). In the Life business, net operating expenses (direct and indirect business) totalled $\[\le \] 1,09.5m$ compared to 31/12/2023). The incidence of operating expenses on premiums written referring only to direct business was 4.9%, up by 4.2% compared to the previous year. Despite the decline in premiums, the ratio remained basically stable, due to the different breakdown by class of new business, which saw Class I prevail to the detriment of Class III and Class VI, which had a different remuneration profile.

Settlement expenses in the Non-Life and Life businesses came to €482.9m, up on the figure recorded in 2023 (€463.5m).

Operating expenses (acquisition costs and administrative expenses) and settlement expenses





Acquisition and collection commissions and other acquisition costs totalled €1,969.6m (€1,837.1m in 2023) and other administrative expenses came to €507.6m (+4.5%), with impacts on premiums of 17.1% and 4.4%, respectively (16.3% and 4.3% in 2023).

Reinsurance

Indirect business

Total premiums of inwards reinsurance acceptances reached a total of €598.2m at 31 December 2024 (€488.2m at 31/12/2023), nearly entirely attributable to the Non-Life business.

In the Non-Life business, the values refer mainly to the treaty entered into starting from 2020 with the subsidiary UniSalute, which calls for the proportional ceding of 50% of Health and Accident business. More generally, indirect business refers to acceptances from Group companies and in particular from the subsidiaries Unisalute for €503.8m and Linear for €40.0m.

Reinsurance ceded

With regard to the risks underwritten in the Non-Life business in 2024, compared to 2023, the Multi-line Aggregate Multipol Excess of Loss programme was cancelled, mainly due to the low appetite of the reinsurance markets for this type of coverage and the significant losses recorded by reinsurers from 2016 to 2023 on this treaty. As a result, the priorities of the main excess of loss treaties were revised downwards (Fire by event, Fire by risk, General TPL, MV TPL). More generally, for 2024, efforts were made to further streamline the reinsurance structure; for example, coverage on Land Vehicle Hull risks was added within the Fire by event treaty, while, as regards Technological Risks, the transfer percentage of the Quota Share treaty was reduced from 70% to 50% and the Excess of Loss treaty was introduced to cover the retained portion.

The following cover was also acquired:

- excess of loss treaties for the protection of MV TPL, General TPL, Fire by risk, Catastrophe (Property and Land Vehicle Hulls), Theft, Accident and Transport;
- stop loss treaty for the Hail class;
- proportional treaties for: Technological risk (C.A.R. Contractors' All Risks -, Erection all Risks and Decennale Postuma whose retention is then protected by a "risk attaching" excess of loss), Bonds (whose retention is then protected by a "risk attaching" excess of loss), Aviation (Accident, Aircraft and TPL, whose retention is protected by a "loss attaching" excess of loss), Legal Expenses, "D & O" and "Cyber" third-party liability.

To minimise counterparty risk, reinsurance coverage continued to be spread out and placed with the major professional reinsurers that have been given a high credit rating by major rating agencies, in order to provide a comprehensive and competitive service. The risks of: Legal Expenses and part of Transport were instead ceded to specialised reinsurers and/or specialist Group companies.

Premiums ceded in the Non-Life business amounted to €361.2m at 31 December 2024 compared with €278.9m in the previous year. The retention ratio in the Non-Life business came to 95.1% at 31 December 2024, down compared to the previous year (96.0%). The retention percentage decreased mainly due to the inclusion of Land Vehicle Hulls cover in the catastrophe treaty and a generalised increase, compared to other years, in the reinsurance costs of non-proportional treaties, due to the hard market phase and the catastrophe claims of the previous year.

Also in the Life business, the renewal of covers relating to 2024 occurred fully in line with that already in place, therefore the risks underwritten in the Life business are mainly covered with two proportional treaties, one for individual risks and one for collective risks in excess of the risk premium. Retention is protected with a non-proportional cover in excess of loss by event that regards the Life and/or Accident classes. There are also two proportional covers for Long Term Care guarantees, one proportional cover for Individual Serious Illnesses and one for Weighted Risks.

Premiums ceded in the Life business amounted to €8.5m at 31 December 2024, up slightly compared with the same period of the previous year (€8.2m).

The retention ratio in the Life business came to 99.8% at 31 December 2024, unchanged compared with 2023 (99.8%).

1

Operations to combat fraud and claims management

Operations to combat fraud

With regard to combatting fraud, Italian Decree Law no. 1 of 24 January 2012, converted with amendments into Italian Law no. 27 of 24 March 2012, led to the issue by IVASS of Regulation no. 44 of 9 August 2012, which states that an annual report must be prepared and sent to the Authorities containing the information necessary to assess the efficiency of processes, systems and people in order to guarantee the adequacy of the company organisation in relation to the objective of preventing and combating fraud in the MV TPL class.

The same Decree Law also requires insurance companies to provide an estimate of the reduced charges relating to claims arising from verification of fraud in their Management Report annexed to the annual financial statements or in the Notes to the Financial Statements and to publish it on their websites or using another appropriate form of disclosure.

Pursuant to and in accordance with Art. 30, paragraph 2 of Italian Decree Law no. 1/2012, the estimate of the reduction of charges for claims arising from this activity for 2024 totals roughly €28m.

This estimate consists of the sum of provisions/forecasts of expense for claims to be investigated for antifraud purposes that were settled without follow-up in 2024, regardless of the year when they are generated.

Register of complaints

From January to December 2024 there were a total (pursuant to the provisions of ISVAP Regulation no. 24 of 19 May 2008 and subsequent amendments) of 15,622 complaints for Unipol, 15,113 relating to Non-Life business and 509 relating to Life business, with an impact on policies in the portfolio of 0.047%, up by 9.20% compared with 31 December 2023.

14,601 replies had been sent at 31 December 2024, while 1,021 complaints were in the assessment phase. The average response times were 24 days. 5,659 complaints were accepted, 7,182 were rejected and 1,760 were settled.

Disputes

MV TPL claims with cases in civil proceedings pending at 31 December 2024 for the Company Unipol amounted to 35,515, down by 8.5% compared to the same period of 2023.

Also in this area, during 2024, disputes relating to 15,265 claims were settled.

Asset and financial management

Investments and cash and cash equivalents

At 31 December 2024 the amount of investments and cash and cash equivalents, net of depreciation of property, plant and equipment and taking account of impairment, equalled €53,424.2m.

The breakdown of commitments is shown in the table below.

Investment cash and cash equivalent

	FY	%	01/01/2024	%	Variation	5
Amounts in €k	2024	Comp.	Post Merger	Comp.	amount	%
Land and buildings	897,441	1.7	1,140,849	2.2	(243,408)	(21.3)
Investments in group companies and other investees						
-Shares and holdings	4,880,549	9.1	4,673,206	9.1	207,343	4.4
-Bonds	75,396	0.1	73,384	0.1	2,013	2.7
-Loans	701,015	1.3	1,292,828	2.5	(591,813)	(45.8)
Total	5,656,961	10.6	6,039,418	11.7	(382,457)	(6.3)
Other financial investments						
-Shares and holdings	1,587,637	3.0	1,294,103	2.5	293,534	22.7
-Mutual investment fund units	5,650,399	10.6	4,973,956	9.7	676,442	13.6
-Bonds and other fixed-yield securities	29,499,065	55.2	29,920,176	58.2	(421,111)	(1.4)
-Loans	21,424	0.0	21,474	0.0	(50)	(0.2)
-Bank deposits (1)	101,451	0.2	9,364	0.0	92,087	983.5
-Sundry financial investments (2)	78,107	0.1	23,441	0.0	54,667	233.2
Total	36,938,082	69.1	36,242,513	70.5	695,569	1.9
Deposits with ceding companies	435,168	0.8	378,167	0.7	57,001	15.1
Investments benefiting policyholders that bear the risk and investments arising from pension fund management						
-Investment funds and market indices	1,403,522	2.6	1,274,330	2.5	129,191	10.1
-Pension funds	6,819,748	12.8	6,087,096	11.8	732,652	12.0
Total	8,223,270	15.4	7,361,426	14.3	861,844	<i>11.7</i>
Cash and cash equivalents	1,273,290	2.4	253,740	0.5	1,019,550	401.8
TOTAL INVESTMENTS AND CASH AND CASH EQUIVALENTS	53,424,213	100.0	51,416,113	100.0	2,008,100	<i>3.9</i>

⁽¹⁾ Deposits primarily subject to time restrictions exceeding 15 days.

69.1% of commitments were comprised of investments in bonds and other fixed-yield securities, shares and units of mutual funds and other financial investments. Investments in Group companies and other investees amounted to 10.6%, while investments in properties came to 1.7%. Investments relating to benefits linked to investment funds, market indices and assets from pension fund management accounted for 15.4%. Bank liquidity amounted to 2.4%.

⁽²⁾ Include premiums for transactions in derivative products.

1

Real Estate Management

The Company's real estate assets at the end of the year amounted to €897.4m, down compared with the opening amount of €1,140.8m. The reduction refers for €243.4m to the transfer of properties to the Oikos and Tikal funds, managed by the subsidiary Unipol Investimenti SGR, and for €6.7m to sales of a hotel and property complex of less significance deemed not well-performing.

The above disposals generated total net capital gains of €52.8m, of which €48.6m deriving from the contribution transaction.

During the year, renovations and developments continued on the Company's real estate assets for total investments of €43.7m.

Lastly, the fitting out of the interior spaces of the new office building in Milan (Porta Nuova Garibaldi area) was completed during the year. The building obtained Leed Platinum certification, a market best practice in terms of energy-water savings and ecological quality of the interiors, as well as the prestigious Award of Excellence from the Council on Tall Buildings and Urban Habitat.

Investments in Group companies and other investees

The total amount of the investments in Group companies and other investees totalled €5,657.0m (€6,039.4m at 01/01/2024 post Merger), of which €4,880.5m refers to shares and holdings of investees (€4,673.2m at 01/01/2024 post Merger), €75.4m consists of bonds issued by Group companies (€73.4m at 01/01/2024 post Merger) and €701.0m in loans to Group companies (€1,292.8m at 01/01/2024 post Merger).

Details on the investments held and the relevant changes are contained in attachments 6 and 7 of the Notes to the Financial Statements, respectively.

The breakdown of investments by business segment was as follows:

_Amounts in €k	2024	01/01/2024 post Merger
Insurance Companies	1,598,707	1,552,492
Banks	1,035,518	1,035,518
Financial companies	694,426	740,345
Real estate companies	634,576	638,925
Consortiums	2,713	2,713
Management companies distributing mutual funds	22,117	22,117
Other companies or entities	892,491	681,095
Total	4,880,549	4,673,206

At 31 December 2024, investments rose from €4,673.2m to €4,880.5m, with an increase of €207.3m compared to the opening balance post Merger (+4.4%).

This change was mainly due to:

- capitalisation of the following subsidiaries: Unipol*Rental* for €250m, Nuove Iniziative Toscane for €6.9m, BeRebel for €5.5m, Unipolpay for €4.7m, DaVinci Healthcare for €3m and WelBee for €0.4m;
- sale of the equity investment held in Euromilano and recognised in last year's financial statements at a value of €0.2m;
- net value adjustments for a total of €61.8m, mainly referring to the equity investments held in:
 - UnipolRental for €60m;
 - o Nuove Iniziative Toscane for €1.5m.

For additional information on the changes in the equity investments during the period, reference is made to Part B of the Notes, section 2.2 - Investments in Group companies and other investees.

At 31 December 2024, bonds issued by Group companies and other investees amounted to €75.4m (+€2.0m compared to the opening balance post Merger) and consisted of bonds issued by BPER Banca for €58.9m, bonds issued by Banca Popolare di Sondrio for €15.0m and for the remainder by the investee Syneteristiki for €1.5m. During the year, the item recorded a net increase compared to the initial balance post Merger, mainly due to new subscriptions of €5m and the sale of a subordinated bond recorded in the 2023 financial statements for a value of €3m.

In particular, with reference to the bonds issued by BPER Banca, Unipol holds three types of bonds classified as current investments.

The first type is represented by a senior preferred bond, subscribed for a total value of €5m, with a 4.25% coupon and maturing on 20 February 2030 (callable in advance on 20/01/2029): the security is classified pari passu with senior debt and current account deposits exceeding a certain amount and held by certain types of customers, with repayment priority, in the event of termination, with respect to senior non-preferred bonds.

The second type is represented by two non-preferred senior bonds, one of which, subscribed for a total value of €22.0m, has a 6.125% coupon and maturity on 1 February 2028 (callable in advance on 1/02/2027), the other, subscribed for a total value of €22.9m, has a 5.75% coupon and maturity on 11 September 2029 (callable in advance on 11/09/2028); both securities can be used, in whole or in part, to cover the bank's capital deficit and are in fact subordinated to senior preferred bonds and deposits but are senior to subordinated notes.

The third type is a Tier 2 subordinated bond, with an 8.625% coupon and maturing on 20 January 2033 (callable in advance starting from 20/10/2027), subscribed for a total value of €9m. This is an equity instrument that can be used, in whole or in part, as a priority to cover the Bank's capital deficit and is subordinated to other bonds with the exception only of Tier 1 debt.

With reference to the bonds issued by Banca Popolare di Sondrio, Unipol holds just one type of bond, also classified under short-term investments. It is a senior preferred bond with a 5.5% coupon and maturing on 26 September 2028 (callable in advance on 26/09/2027), subscribed for a total value of €15.0m: the security is classified *pari passu* with senior debt and current account deposits exceeding a certain amount and held by certain types of customers, with repayment priority, in the event of termination, with respect to senior non-preferred bonds.

Loans to Group companies amounted to €701.0m (€1,292.8m at 01/01/2024 post Merger). The item includes:

- loans to Unipol Rental for a total of €650m (€1,250m at 01/01/2024 post Merger);
- a loan to UnipolTech for €25m (disbursed in 2024);
- a loan to Tenute del Cerro for €10m (disbursed in 2024);
- a loan to Società e Salute for €10m (disbursed in 2024);
- a loan to Borsetto for €6.0m (unchanged compared to 01/01/2024 post Merger).

The decrease in the item of €591.8m net of the disbursements mentioned above, was mainly due to the reduction in exposure to the subsidiary Unipol*Rental* for a total of €600m, due to the following transactions:

- early repayment of the loan disbursed by Unipol Gruppo for €450m;
- disbursement by UnipolSai of the residual share to be disbursed of €100m from the loan for a total of €450m granted in 2023;
- extension of maturities by means of early repayment of loans outstanding for €600m maturing in 2027 and disbursements of new loans for the same overall amount maturing in 2028 and 2029;
- reduction of part of the loan maturing in 2029, up to a limit of €250m, to offset the payment of the share capital increase of the subsidiary subscribed by Unipol.

Furthermore, please note the repayment by the investee Meridiano Secondo of the residual share, equal to \le 36.8m, of the outstanding loan, with the resulting full extinction of the loan.

Other financial investments

Financial operations in 2024 were consistent with the Investment Policy guidelines adopted by the Company and with recommendations of the Group Investments Committee and Financial Investments Committee.

The criteria of high liquidity of investments and prudence were the guidelines of the investment policy, maintaining the necessary consistency with the liability profile. The investment policy applied the criteria of optimising the portfolio's risk-return profile.

The table below shows the exposure to structured securities according to the IFRS 13 hierarchy, with the changes that took place during the year.

Structured Securities

Amounts in €m	2024	2023	Change
Level1	3.6	3.5	0.0
Level 2	328.2	252.8	75.4
Level 3	1.5	1.5	
Total	333.3	257.8	75.4

2024 was characterised by operations focused on bonds and stocks. There was a decrease in the weight of the investment in government securities and bonds of financial and industrial corporate issuers.

There was also a decrease in exposure to tax credits relating to tax incentives linked to the renovations of the building stock, similar in nature and characteristics to exposure to Italian government bonds.

"Other financial investments" at the end of 2024 amounted to €36,938.1m and mainly comprised bonds and other fixed-yield securities. In this regard, see the additional details in section 2.3 of the Notes to the Financial Statements. At the end of 2024 the bond portfolio recorded a negative balance between unrealised capital gains and losses, which amounted to −€678.8m, of which −€923.7m for the long-term bond portfolio.

Trading in interest-rate derivatives, in the Non-Life and Life portfolios, was functional to optimising strategies to mitigate the risk of rising interest and inflation rates.

Exposure to equity instruments and to alternative instruments is in both cases increasing compared to the previous year.

Investments benefiting policyholders that bear the risk and investments arising from pension fund management

Note that investments benefiting policyholders that bear the risk are comprised of investments covering Life business insurance contracts and capitalisation contracts, with benefits directly linked to investment funds and market indices. These investments are measured at current value, in strict correlation with the valuation of the related commitments (technical provisions).

At the end of 2024 these investments amounted to €1,403.5m, of which €0.5m comprised of assets covering Index-Linked policies (shares for €0.3m and net financial investments for €0.2m) and €1,403.0m in assets for Unit-Linked policies (mutual investment fund units for €1,161.3m, bonds for €150.1m, shares for €5.2m, cash and cash equivalents and other assets net of items to be settled for €86.3m).

Investments arising from pension fund management refer to investments in relation to subscriptions of units of open funds promoted by Unipol and in relation to closed, guaranteed funds managed by the Company.

These investments amounted to €6,819.7m at 31 December 2024, comprised of shares for €127.5m, bonds for €5,710.2m, fund units for €805.2m, cash and cash equivalents for €154.2m and net other items for €22.6m.

Cash and cash equivalents

Bank deposits and cash at 31 December 2024 amounted to €1,273.3m (€253.7m at 01/01/2024 post Merger).

Please note that a cash pooling agreement was in force with a number of Group companies to improve corporate cash management and allow the Parent to constantly monitor Group company liquidity, with resulting optimisation of the relative costs and returns.

Current gains on assets and financial income. Gains and losses on trading

The breakdown of current gains on assets and financial income and gains and losses on trading are shown in the table below, with separate indication of net income relating to investments benefiting policyholders that bear the risk and arising from pension fund management (Class D).

	FY	%	Aggregate Figures	%	Variation 20	24/2023
Amounts in €k	2024	Comp.	2023	Comp.	amount	%
NET GAINS ON INVESTMENTS AND FINANCIAL INCOME						
Land and buildings	(616)	(0.0)	1,302	0.1	(1,918)	(147.3)
Shares and holdings	393,134	27.4	241,048	18.7	152,085	63.1
referred to group companies	311,748		152,581		159,168	104.3
Bonds	984,942	68.7	1,032,291	80.2	(47,349)	(4.6)
Mutual investment fund units	144,302	10.1	149,581	11.6	(5,278)	(3.5)
Loans	35,523	2.5	30,035	2.3	5,487	18.3
Bank deposits	6,685	0.5			6,685	
Bank and post office deposits	63,790	4.4	26,848	2.1	36,942	137.6
Sundry financial investments	(17,692)	(1.2)	(18,173)	(1.4)	481	2.6
Balance of reinsurance deposits	(192)	(0.0)	(1,538)	(0.1)	1,346	87.5
Interest on loans	(175,376)	(12.2)	(173,512)	(13.5)	(1,865)	(1.1)
TOTAL (a)	1,434,501	100.0	1,287,883	100.0	146,618	11.4
Gains (losses) on sale						
Land and buildings	52,764	41.0	1,073	0.3	51,691	4817.5
Shares and holdings	34,925	27.1	159,584	49.7	(124,659)	(78.1)
Bonds	23,850	18.5	(34,013)	(10.6)	57,863	170.1
Mutual investment fund units	27,581	21.4	26,611	8.3	970	3.6
Sundry financial investments	(10,315)	(8.0)	167,570	52.2	(177,885)	(106.2)
TOTAL (b)	128,805	100.0	320,825	100.0	(192,020)	(59.9)
Total (a+b)	1,563,306		1,608,708		(45,403)	(2.8)
Net reversals on investments						
Land and buildings	(37,066)	79.4	(36,689)	43.2	(377)	(1.0)
Shares and holdings	(66,833)	143.2	(59,729)	70.3	(7,104)	(11.9)
referred to group companies	(61,838)		(47,698)			
Bonds	54,997	(117.8)	54,800	(64.5)	197	0.4
Mutual investment fund units	4,495	(9.6)	(35,287)	41.6	<i>39,783</i>	112.7
Other financial investments	(2,279)	4.9	(8,017)	9.4	5,738	71.6
Total (c)	(46,686)	100.0	(84,923)	100.0	<i>38,237</i>	<i>45.0</i>
TOTAL (a+b+c)	1,516,619		1,523,785		(7,166)	(0.5)
Net investment income of Class D						
-Investment funds and market indices	146,555		134,623		11,932	8.9
-Pension funds	228,353		260,560		(32,207)	(12.4)
Total Class D	374,909		395,183		(20,274)	<i>(5.1)</i>
GRAND TOTAL	1,891,528		1,918,968		(27,440)	(1.4)

1

Gains on investments and cash commitments, net of losses on investments and financial charges, amounted to €1,434.5m.

Net profit on sales totalled €128.8m. This amount includes net gains realised on sales of long-term investments for a value of €55.9m, of which €52.8m referring to buildings and €3.1m relating to long-term bonds.

For further details on long-term security transactions, please refer to the dedicated section of the Notes.

At 31 December 2024 net income and gains on asset and financial management before end-of-period valuations amounted to a total of €1,563.3m.

Net reversals of impairment losses and impairment losses were negative for -€46.7m and consisted of adjustments on real estate for €37.1m, of which depreciation for the period of €36.6m and write-downs of €0.5m, and value adjustments on investments in group companies for €61.8m, partially offset by net write-backs on short-term financial investments for €52.2m. In particular, value adjustments on investments referred to UnipolRental for €60m, Nuove Iniziative Toscane for €1.5m and the investment held in the subsidiary Cambiomarcia for €0.3m.

Overall, net ordinary and extraordinary income, including impairment and reversals of impairment losses on investments, amounted to a positive €1,516.6m.

Net gains (losses) on investments benefiting policyholders that bear the risk and arising from pension fund management (Class D) amounted to a positive €374.9m.

Treasury shares

At 31 December 2024, Unipol Assicurazioni held 1,236,961 treasury shares in its portfolio, for a total value of €14.1m, posted as a reduction of the shareholders' equity in the item Negative reserve for treasury shares (this value corresponds to the historic purchase cost as envisaged by current accounting standards). The number of treasury shares held by Unipol Gruppo at 31 December 2023 was 287,664, with a value of €1.4m. At the same date, the subsidiary UnipolSai held 556,950 Unipol Gruppo shares for a value of €2.9m. Therefore, at the date on which the Merger became effective for accounting purposes (01/01/2024), there were a total of 844,614 Unipol Gruppo shares in the portfolio for a cumulative value of €4.3m.

In this regard, please note that in March 2024 in implementation of performance share type Compensation plans based on financial instruments, approved by the Shareholders' Meetings for the years 2019-2021, a total of 483,256 Unipol Gruppo shares were assigned to senior executives by the merged entity UnipolSai and 272,737 Unipol Gruppo shares by the merging company itself. In August, UnipolSai also assigned 1,660 Unipol Gruppo shares to the senior executives of Unipol Investimenti SGR in execution of the Compensation plans based on financial instruments.

On 14 October 2024, programmes were launched for the purchase of shares of Unipol Gruppo, by the merging company itself and its subsidiary UnipolSai, intended for the 2019-2021 and 2022-2024 performance share type Compensation Plans based on financial instruments approved by the respective Shareholders' Meetings and which call for, as regards the 2019-2021 Compensation Plan, the allocation of shares to senior executives in the initial months of 2025. On 14, 15 and 16 October 2024, Unipol and UnipolSai purchased 450k shares and 700k shares, respectively, in connection with the 2019-2021 Plan, for a total of 1,150k shares (equal to approximately 0.16% of the share capital of Unipol).

Risk management policies

Financial risk is managed through the regular monitoring of the main indicators of exposure to interest rate risk, credit risk, equity risk, and liquidity risk.

Interest rate risk

The duration of the Life class C investment portfolio and Non-Life portfolio, an indicator of the Company's interest rate risk exposure, was 5.54 years at 31 December 2024. With specific reference to the bond portfolio, the duration was 7 years.

Risk Sector	Breakdown	Duration	Increase 10 bps	Increase 50 bps
Government	62.81%	9.01	(161,851,798)	(809,258,992)
Financial	28.67%	3.47	(28,478,410)	(142,392,051)
Corporate	8.52%	4.10	(9,990,565)	(49,952,826)
Bonds	100.00%	7.00	(200,320,774)	(1,001,603,869)

Credit risk

Management of the securities portfolio primarily involves investing in investment grade securities (92.70% of the bond portfolio).

Credit risk is monitored by measuring the portfolio's sensitivity to changes in benchmark credit spreads.

Rating	Breakdown	Increase 1 bps	Increase 10 bps	Increase 50 bps
AAA	0.31%	(176,883)	(1,768,828)	(8,844,142)
AA	7.22%	(2,636,469)	(26,364,693)	(131,823,463)
A	19.18%	(4,352,546)	(43,525,458)	(217,627,291)
BBB	65.98%	(13,687,285)	(136,872,854)	(684,364,269)
NIG	7.30%	(944,405)	(9,444,053)	(47,220,265)
Bonds	100.00%	(21,797,589)	(217,975,886)	(1,089,879,431)

Equity risk

Equity risk is monitored by analysing the equity portfolio's sensitivity to changes in the reference markets represented by sector indices.

Risk Sector	Breakdown	Beta coefficient	Shock -10%
Utilities	2.29%	0.76	(18,213,944)
Funds	47.94%	0.99	(380,864,143)
Energy	0.50%	0.75	(3,932,420)
Raw materials	0.65%	1.11	(5,143,917)
Industrial	1.46%	1.04	(11,611,824)
Luxury goods	1.01%	1.12	(8,054,485)
Commodities	0.48%	0.75	(3,807,550)
Health	2.57%	0.86	(20,427,244)
Finance	39.04%	1.27	(310,149,984)
П	0.97%	1.04	(7,679,671)
Communications	3.01%	0.66	(23,891,368)
Real Estate	0.08%	1.01	(614,556)
Equity	100.00%	1.08	(794,391,106)

Liquidity risk

In the construction of the investment portfolio hedging provisions, priority is given to financial instruments that can be quickly transformed into cash and quantitative limits are specified for the purchases of securities that do not guarantee a rapid sale and/or a sale at fair conditions, because of their type or specific terms.

In that view, the Company constantly monitors cash flow matching between assets and liabilities in order to limit, particularly for segregated funds which no longer receive new business, the need to liquidate investments without adequate advance notice.

Internal Control and Risk Management System

For further information on the Internal Control and Risk Management System adopted by Unipol, also in its capacity as the Parent, please refer to the Risk Report section included in the Notes to the Consolidated Financial Statements.

Performance of Group companies

The financial statements of (direct and indirect) subsidiaries and associates were filed pursuant to Art. 2429 of the Civil Code. The key figures of the main subsidiaries are reported below.

Insurance Companies

Compagnia Assicuratrice Linear, a company specialised in direct sales of insurance products via electronic channels, in 2024 generated a profit of €12.1m, up compared to 31 December 2023 (€7.7m). During 2024, its premiums amounted to €251.3m, marking an increase compared to the same period of the previous year (+16.3%, with €216m), mainly concentrated in the MV classes. The contribution of the product "Poste Guidare Sicuri LN", placed through the Poste Italiane network, was also positive, recording premiums of €14.3m (€10.5m at 31/12/2023). The new product "Berebel Autovetture", in collaboration with Berebel, recorded premiums of around €21.5m in 2024 (€7m at 31/12/2023).

The year 2024 recorded a profit of €5.9m for SIAT (€6.3m at 31/12/2023). Total gross premiums (direct and indirect) were down by 7.3% to €178.4m (€192.5m at 31/12/2023). In particular, as regards the <u>Hulls</u> segment, the decline in business was triggered by a postponement of cover renewals on significant shipyards, which led to a reduction in the coverage period for the year and an expiry in the course of 2024 of considerable long-term covers. There was a slight decrease in the <u>Goods</u> segment, which posted closing figures confirming what was already recorded during the year: the contribution of additional premiums applied to cover war risks, mainly on loads of oil departing from Russian ports, had a material impact on premiums. With the aim of greater portfolio diversification, this sector continues to seek and develop (through medium-small intermediaries) business with customers belonging to small-medium enterprises, which are normally more profitable.

The Hulls and Goods businesses were positively affected by the appreciation (+6%) of the US dollar.

UniSalute, the insurance company specialised in the healthcare sector, confirms its leadership in the Healthcare segment, increasing direct premiums by 27.2%. Total premiums (including indirect business) amounted to €1,039.7m (€828.7m at 31/12/2023), up by 25.5%.

Premiums for the period benefited from some significant new awards in favour of UniSalute, in particular: UNI.CA (Unicredit Group Assistance Fund), General Secretariat of the Presidency of the Republic, FasGeP Fund (Healthcare Fund for employees in the Rubber and Plastic segment) and the Enasarco Foundation (through Mutua Hygeia). Premiums also benefited from the renewals of all the main contracts expiring, the reforms of important health plans already in the portfolio and the increase in the insured population in the main sector funds.

Lastly, the new website was launched in December 2024 which, together with the new "UniSalute per te" product, allows customers to operate in an innovative environment, with more possibilities for customising policies than in the past. 2024 posted a profit of €98.8m, up compared to €81m at the end of 2023.

The bancassurance channel of **Arca Vita** achieved direct premiums (including investment products) of €2,785.5m (€2,540.2m at 31/12/2023, +8.8%). In particular, in the first few months of 2024, in continuity with the previous year, Arca Vita supported class I premiums with sales campaigns that favoured new business for traditional products: subsequently, also due to expectations of a gradual reduction in market rates, the Company implemented actions aimed at gradually rebalancing the portfolio mix, favouring multi-segment product premiums.

The volume of total investments reached the amount of €13,672.3m (€12,177.5m at 31/12/2023). The profit of Arca Vita was €139m (up compared to €39.3m recorded at 31/12/2023).

Arca Assicurazioni achieved a net profit at 31 December 2024 of €56m (€66m at 31/12/2023), recording premiums for €312.7m (+14.9%). The breakdown of the portfolio among the distribution channels is almost totally focused on the banking channel which, at 31 December 2024, recorded 99.1% of the total Non-Life premiums (in line with 2023). Overall, the banking channel recorded a 14.9% increase in premiums compared to the previous year, with premiums written totalling €309.9m.

With reference to the MV segment, some actions were taken to increase the tariff in order to preserve the value of the portfolio from the inertial erosion caused by evolutionary variables.

BIM Vita recorded a profit of €2.4m at 31 December 2024 (€2.7m at the end of 2023). Premiums referring to insurance contracts amounted to €19.1m (€24.6m at 31/12/2023, -28.9%). The volume of investments stood at €476.4m (€571.9m at 31/12/2023).

DDOR Novi Sad recorded a total profit (Non-Life and Life) at 31 December 2024 of €10.2m (compared to a total profit of €5.3m at 31/12/2023), thanks to the prevalent contribution of a positive Non-Life net technical result. Total premiums were up and stood at €155.8m at 31 December 2024 (of which €134.9m in the Non-Life business) compared to €137.3m at 31 December 2023 (of which €117.1m Non-Life). In a highly concentrated Serbian insurance market dominated by the Non-Life business (equal to approximately 80%), DDOR is one of the main players: in the course of 2024, the overall market, according to preliminary data published by the Serbian Chamber of Commerce and Industry, grew by roughly 14%, a trend lower than the company's growth rate of 16%.

Other Companies

With regard to the hotel sector, 2024, compared to 2023, showed an improvement in both the ADR – Average Daily Rate (€163.8 compared to €159.9) and in occupancy (76.1% compared to 74.8%). The revenues of **Gruppo UNA** increased compared to 2023 by approximately 7.5% (from €202.5m to €217.7m). At 31 December 2024, 33 structures were under direct management. The period ended with a profit of €22.5m (€25.3m at 31/12/2023). It should be noted that 2023 was impacted by income for tax benefits of €10.1m.

In the healthcare sector, Casa di Cura Villa Donatello closed 2024 with revenue of \leq 43.4m, up by around 5.3% compared to 2023 (\leq 41.2m). Revenue trends show a continuation of the positive performance in the core business, for hospitalisation (hospital stays) as well as clinic activities (visits and diagnostics). The company closed with a profit of \leq 2.6m (profit of \leq 2.7m in the previous year).

As for agricultural activities, considering the combined data of **Tenute del Cerro** and **Tenute del Cerro Wines**, packaged wine sales recorded an increase of approximately 6.8% compared to 31 December 2023, reaching €10.5m, while total revenue rose from €13.2m to €18.1m. However, the period came to a close with an overall loss for the two companies of €0.5m (profit of €1.5m at 31/12/2023) mainly due to increases in raw material costs and higher financial charges.

Transactions with Group companies and transactions with related parties

Transactions with Group companies (Art. 2497-bis of the Civil Code)

Unipol Assicurazioni provides the following most economically significant services to Group companies:

- Governance (services supporting internal control, risk management, compliance and the Actuarial Function Validation);
- Finance;
- Innovation;
- Communications and Media Relations;
- Anti-money laundering and Anti-terrorism;
- 231 support;
- Institutional Relations:
- Assessment of investments:
- Human resources and industrial relations (personnel administration, external selection, development and remuneration systems, welfare initiatives, personnel management, trade union relations, employee disputes, employee welfare, safety);
- Organisation;
- Training;
- Legal and corporate (corporate affairs, group legal register management, anti-fraud, institutional response, legal insurance consulting, privacy consulting and support, legal antitrust consulting, general legal consulting, legal dispute services, corporate legal, complaints, management of investments);
- Claims settlement;
- Insurance (distribution network regulations, MV portfolio management, MV tariff setting, Life bancassurance, first level assistance to agencies, local assistance to agencies, final user test and manuals, Non-Life management and knowledge management services, CRM, targeting and campaign management);
- IT services;
- Actuarial Function Calculation;
- Administration (accounting, tax, administrative and financial statements services);
- Management control;
- Purchase of goods and services (including real estate) and general services;
- Services for the management of Whistleblowing reports;
- Support services to the Supervisory Board;
- Sustainability;
- Corporate social responsibility (CSR) services;
- Real estate (coordination of urban planning processes, value added services, operational management of
 property sales and purchases, property leasing services, project management, logistics and real estate
 services, facility management, asset management, property management).

With the exclusion of Financial Management, which calls for consideration calculated through the application of a commission on volumes managed, in order to determine the charges to Group companies, external costs incurred are taken into account, due for example to products and services acquired from suppliers, and the costs resulting from activities carried out directly, i.e. generated by their own staff, and taking account of:

- performance targets set for the provision of the service to the company;
- strategic investments required to ensure the agreed levels of service.

The following elements are specifically taken into consideration:

- the number and cost of the dedicated staff, including pay, charges and other accessory costs attributable to personnel;
- generic functioning costs generally associated with each workplace (premises, electricity, telephone, personal
 computers, heating, depreciation of furniture, etc., in addition to IT costs associated with each activity);
- any other specific, directly attributable costs.

The approach described above is generally used also to determine the costs of the services that the Company receives from Group companies.

The main services received by the Company are summarised below.

UniSalute provides the following services to Unipol Assicurazioni:

- managing addressing services, providing medical advice and assistance by telephone, making bookings, managing and settling claims relating to specific guarantees/products on behalf of the Company;
- policyholder record updating services and administrative services associated with the payment of health policy claims

UniSalute also provides the following activities to the companies to which the Supplementary Corporate Agreement applies:

direct management of payments for healthcare services of employees (including senior executives).

SIAT - Società Italiana Assicurazione e Riassicurazioni performs the following services in favour of Unipol Assicurazioni:

- technical assistance in the negotiation and stipulation of transport and aviation contracts;
- portfolio services for agreements in the transport sector;
- administrative support in the relationships with insurance counterparties;
- management of development projects in the Transport sector.

Directly or through qualified third-party suppliers, UnipolTech is in charge of the supply and industrial management of "black boxes" in the network of installers, at agencies and, from the multichannel perspective, directly at customer homes as well. It guarantees the delivery of the connectivity service and the transmission of telematic data, its management based on artificial intelligence techniques and the provision of additional services that may be activated on customers' installed devices. UnipolTech also activated the UnipolMove brand electronic toll payment service, as it has been accredited with the European electronic toll service (first company at national and European level for both light and heavy vehicles).

It supports Unipol in the development of other mobile payment solutions to offer customers an integrated model of distinctive services, complementary to the insurance business. The first services available on the Unipol and UnipolMove Apps offer the opportunity to pay car parking fees, "blue line" parking slips, fines, road tax, for fuel, tickets for the Strait of Messina ferry and access to certain Limited Traffic Zones. From 2023, it also joined the MaaS (Mobility as a Service) NRRP calls for proposals and offers integrated payment services for micro-mobility and public transport, complementary to cars, in the cities of Rome, Milan and Turin.

There is also a partnership agreement between Unipol and UnipolTech with the aim of strengthening their reciprocal positions in the reference markets: in this sense, the agreement calls for advertising on the Unipol website and App, and in particular through the agency network as well, the services offered by UnipolTech.

UnipolService provides car repair services for Unipol Assicurazioni, while UnipolGlass provides glass-fitting services.

Leithà designs, develops and provides to Unipol services, applications, data-intensive components and innovative, high-tech tools based primarily on Artificial Intelligence, Machine Learning, Process Automation and Computer Vision solutions. It also studies and analyses data in support of the development of new insurance solutions (both in actuarial and product application distribution terms), processes and business development. This includes the necessary preparatory and instrumental activities for the implementation of commissioned research projects and the development of operating system software, operating systems, applications and database management concerning and functional to such projects.

UnipolAssistance provides the following services for the Companies of the Consortium:

- ✓ organisation, provision and 24/7 management of services provided by the Class 18 assistance insurance coverage, by taking the action requested and managing relations with professionals and independent suppliers to which the material execution of the action is assigned, also including settlement of the related remuneration.
- ✓ Contact centre activities for the customers, specialists and agencies of the Group.

Unipol Welfare Solutions (formerly UnipolSai Servizi Previdenziali) performs administrative management of open pension funds on behalf of a number of Group companies.

UnipolHome provides direct repair services to Unipol for insurance products that include this solution.

UnipolPay acts as a centre of expertise for payment solutions and experiences for the Company. In this context, UnipolPay offers the Group companies a payment account with the various associated services for collection and payment activities.

UnipolRental provides medium/long-term vehicle rental services to Unipol and other Group companies.

Welbee designs, develops and provides welfare plans for Unipol employees, made available through a digital platform, which focus primarily on flexible benefits in the welfare and health sectors.

Tantosvago provides Welbee with content services and corporate welfare experiences; in addition, the company designs, develops and provides incentive, loyalty and prize competition programmes for Unipol.

Arca Direct Assicurazioni has insurance brokerage agreements in place with Arca Vita, Arca Assicurazioni and Unipol.

DaVinci Healthcare provides Unipol and other Group companies with Mental Coach and Dedicated Physician services.

The transactions described above were concluded in compliance with applicable regulations, i.e. the cases set out in Art. 2391 of the Civil Code (Directors' interests), the Policy on intragroup transactions and the regulations of transactions with related parties.

Moreover, it is noted that Unipol conducts the following normal transactions with Group companies:

- reinsurance and coinsurance;
- leasing of property and other tangible assets;
- agency mandates;
- brokerage of collections and payments;
- secondment of personnel;
- long-term vehicle rental;
- training project management.

These transactions, which do not include atypical or unusual transactions, are settled at normal market conditions.

Tax regime for taxation of group income (so-called "tax consolidation")

The Parent Unipol exercised the Group tax consolidation option governed by Title II, Chapter II, Section II of Italian Presidential Decree 917/86 (the Consolidated Income Tax Act, Articles 117 et seq.) as consolidating entity, jointly with the companies belonging to the Unipol Group meeting the established regulatory requirements over time. The option has a three-year duration and is renewed automatically unless cancelled.

Unipol VAT Group

Unipol Assicurazioni and the subsidiaries for which there are economic, financial and organisational restrictions established by regulations in force exercised the joint option of establishment of the Unipol VAT Group pursuant to Arts. 70-bis et seq. of Italian Presidential Decree no. 633/1972 and Ministerial Decree of 6 April 2018 Italian Presidential Decree no. 633/1972. Initially valid for the three-year period 2019-2021, the option renews each year until cancelled.

1

Transactions with related parties

Consob, by issuing the Regulation introducing provisions pertaining to transactions with related parties, with resolution no. 17221 of 12 March 2010, as subsequently amended (the "Consob Regulation"), regulates the disclosure obligations and the decision-making rules pertaining to transactions with Related Parties carried out by listed companies, directly or through subsidiaries.

This regulation is a part of the broader framework of regulatory provisions for groups and conflict of interest, introduced with the reform of corporate law, in order to:

- avoid the interference of the main shareholders (i.e. the shareholders or the parties that exercise control or a significant influence on the issuer) and of the management (i.e. the key managers) in the management of the company, to the detriment of minorities;
- limit the risk that the executive bodies, carrying out operations outside ordinary activities and/or market or standard conditions, may damage the company's capital;
- allow the performance of transactions with related parties that pursue objectives of efficient management of the company's resources.

The Procedure for related-party transactions (the "**Procedure**") — prepared pursuant to Art. 4 of Consob Regulation and updated most recently by the Board of Directors of Unipol on 19 December 2024 effective as of 1 January 2025 — defines the rules, methods and principles that ensure the transparency and substantive and procedural fairness of the Transactions with Related Parties carried out by Unipol, either directly or through its subsidiaries.

The Policy on intragroup transactions adopted pursuant to IVASS Regulation no. 30 of 26 October 2016 remains in place, since applicable.

With regard to the execution of Transactions with Related Parties qualified as of "Major Significance", to supplement the information provided above in the "Information on significant events" section, please recall that:

the Board of Directors of Unipol, having voluntarily decided not to make use of the exemption procedure applicable to transactions with subsidiaries pursuant to the Procedure, approved, at the meeting of 15/16 February 2024, in compliance with the Procedure, the corporate rationalisation project of the Unipol Group through the merger by incorporation, into Unipol, of UnipolSai and three vehicles wholly owned by the Parent, Unipol Investment S.p.A., Unipol Finance S.r.l. and UnipolPart I S.p.A., preceded by a voluntary public tender offer promoted by Unipol, concerning all the ordinary shares of the Company less the UnipolSai shares held, directly and indirectly, by UnipolSai.

The Merger was reviewed in advance by the Related Party Transactions Committee (the "Committee") of Unipol which - upon completion of the activities under its area of competence - issued its favourable opinion to the administrative body on the Parent's interest in carrying out the transaction, as well as on the cost effectiveness and substantial and procedural fairness of the same.

The Merger was also reviewed in advance by the Committee of the merged entity UnipolSai which - upon completion of the activities under its area of competence - issued its favourable opinion to the respective administrative body on the Company's interest in carrying it out, as well as on the cost effectiveness and substantial and procedural fairness of the transaction.

On 23 February 2024, Unipol published, pursuant to Art.5 of the CONSOB Regulation and Art.14 of the Procedure, the relevant information document, which was made available to the public at Unipol's registered office, on the authorised eMarket Storage mechanism (www.emarketstorage.it) and on the Parent's website (www.unipol.com/it/governance/operazioni-societarie/progetto-di-razionalizzazione-societaria-del-gruppo-unipol). A similar report was made available to the public on the same date by the merged entity UnipolSai.

Subsequently, in view of the Board's approval of the Merger plan on 21 March 2024, both Committees confirmed, on 19 March 2024, the conclusions expressed in the respective opinions.

Please note that in 2024, Unipol did not approve, or carry out, directly or through subsidiaries, any additional Transactions with Related Parties qualified as of "Major Significance", or which significantly influenced the financial position or results of the companies, pursuant to Art. 5, paragraph 8 of the CONSOB Regulation.

The Transactions with Related Parties qualified as of "Minor Significance" include the following:

at the meeting of 15/16 February 2024, the Board of Directors of the subsidiary UnipolSai approved, subject to the favourable opinion of its Committee, the renewal of the agreement between UnipolSai and BPER concerning the distribution of certain insurance products of the Unipol Group and the distribution of standardised products of the BPER Group (the "New Agreement"). Banco di Sardegna S.p.A., as far as the BPER Group is concerned, and UniSalute S.p.A. and Siat - Società Italiana di Assicurazioni e Riassicurazione p.A., as regards the Unipol Group, have joined the New Agreement;

The following table shows transactions with related parties carried out during 2024. The scope of application of the Procedure also includes certain counterparties included, on a voluntary basis, pursuant to Art. 4 of the same Regulation.

1

Information on transactions with related parties at 31 December 2024

					<u> </u>	7			
			Other						
Amounts in €k	Subsidiaries	Associates	related parties (**)		Total		Incidence		
Assets	Substaturites	71550010005			1000		meta		
Bonds		73,896	1,500		75,396	0.12	(1)	1.71	(3)
Loans	695,000	6,015	,3		701,015	1.11	(1)	15.92	(3)
Bank deposits		1,451			1,451	0.00	(1)	0.03	(3)
Deposits with ceding companies	332,577				332,577	0.53	(1)	7.55	(3)
Receivables arising from direct							.,		
insurance/reinsurance business	28,147	2	47,680	(4)	75,830	0.12	(1)	1.72	(3)
Other receivables	232,837	24,213	2		257,051	0.41	(1)	5.84	(3)
Bank deposits and post office accounts	768	1,207,185			1,207,953	1.92	(1)	27.43	(3)
Sundry assets	3,104	10,758	136		13,998	0.02	(1)	0.32	(3)
Technical provisions – Reinsurers' share	21,414				21,414	0.03	(1)	0.49	(3)
Total	1,313,847	1,323,521	49,317		2,686,685	4.26	(1)	61.00	(3)
Liabilities									
Payables arising from insurance/reinsurance business	6,168	2	4,543		10,713	0.02	(1)	0.24	(3)
Sundry payables	753,796	1,591	4,545		755,878	1.20	(1)	17.16	(3)
Sundry liabilities	28,078	78	2,350		30,506	0.05	(1)	0.69	(3)
Technical provisions	339,662	70	2,350		339,662	0.54	(1)	7.71	(3)
Total	1,127,704	1,672	7,384		1,136,760	1.80	(1)	25.81	(3)
Income from:	1,12/,/04	1,0/2	7,304		1,130,700	1.00	17	25.01	(3)
Land and buildings	11,021	2,909	627		14,557	0.55	(6)	1.88	(2)
Shares, units and dividends	172,994	138,630	125		311,748	11.77	(6)	40.17	(2)
Other investments	57,321	4,493	76		61,890	2.34	(6)	7.98	(2)
Other income - Extraordinary income	141,556	66,946	1,037		209,539	7.91	(6)	27.00	(2)
Gains on realisation of investments	362	1.73	7-37		362	0.01	(6)	0.05	(2)
Total	383,253	212,977	1,865		598,095	22.59	(6)	77.08	(2)
Charges	5-5,-55	,5,,			33-7-33		1.7	,,	-
Investment management expenses	1,638	18,616	5		20,259	0.03	(6)	2.61	(2)
Losses on realisation of investments	312				312		(6)		(2)
Other charges - Extraordinary expenses	50,313	216	2,500		53,028	0.08	(6)	6.83	(2)
Total	52,263	18,832	2,505		73,599	0.12	(6)	9.48	(2)
Technical charges									
Acquisition and collection expenses	59,702	10,527	83,358	(4)	153,587	5.80	(6)	19.79	(2)
Administrative expenses	34,049	3,980	2,663		40,691	1.54	(6)	5.24	(2)
Total	93,751	14,507	86,020		194,278	7.34	(6)	25.04	(2)
Non-Life and Life technical account									
Balance of outwards reinsurance *	7,875				7,875	0.78	(7)	1.01	(2)
Balance of inward reinsurance									
net of retroceded amounts *	(7,384)				(7,384)	(0.73)	(7)	(0.95)	(2)
Total (1) The percentage based on total assets/liability	491				491	0.02	(7)	0.06	(2)

⁽¹⁾ The percentage based on total assets/liabilities in the Statement of Financial $\,$

⁽²⁾ The percentage on profit (loss) for the period.

⁽³⁾ The percentage on total sources of financing in the statement of cash flows.

⁽⁴⁾ Amounts relating to transactions with investee agencies.

⁽⁵⁾ The percentage on total memorandum accounts.

⁽⁶⁾ The percentage on total gains/losses, respectively.

⁽⁷⁾ The percentage on balance of the life and non-life technical result.

 $^{(\}mbox{\ensuremath{^{''}}})$ Negative amounts are a cost for the company.

Comments on the main items

The item bonds represents bonds issued by Group companies or other related parties held by Unipol Assicurazioni. Exposure to associates at the end of the reporting period referred to BPER for €58.9m and BPSO for €15m, while in transactions with other related parties, reference is made entirely to the company Syneteristiki for €1.5m.

At 31 December 2024, loans outstanding to subsidiaries amounted to €695m, of which €650m referring to four loans granted to UnipolRental, while the remainder consists of another three loans granted: €25m to Unipoltech, €10m to Tenute del Cerro and €10m to Società e Salute. The loan granted to Meridiano Secondo on 15 May 2012 for €36.8m was repaid in full on 13 November 2024. The amount of €650m of the outstanding loan to the subsidiary UnipolRental is broken down as follows: €150m disbursed in July 2021, maturing on 9 July 2026, €150m disbursed in April 2022, maturing on 31 March 2027, €300m disbursed in August 2024, maturing on 8 August 2028 and lastly €50m for the residual share of a last loan disbursed in August 2024 for €300m, maturing on 8 August 2029. With regard to this last loan, it should be noted that, in execution of the resolution of the Extraordinary Shareholders' Meeting of UnipolRental of 23 December 2024, on the same date UnipolSai subscribed and simultaneously paid up the share capital increase of the subsidiary, also for the part not opted by the shareholder BPER, by offsetting, up to the total amount of €250m, part of the receivable deriving from the loan mentioned above.

Loans to associates amounted to €6.0m, consisting solely of a loan provided to Borsetto.

The item bank deposits related entirely to accounts with the associate BPER Banca.

Deposits with ceding companies amounted to €332.6m and were linked entirely to reinsurance treaties in place with the subsidiaries UniSalute for €306.1m and Linear for €26.5m.

The item receivables arising from insurance and reinsurance business in terms of transactions with subsidiaries referred mainly to the companies: Irma (\in 13.6m), Uniassiteam (\in 8.3m), Unipolsai Motor Partner (\in 3.3m) and UniSalute (\in 2.7m). In transactions with other related parties, the item referred in full to receivables from corporate agencies.

The item other receivables from subsidiaries includes non-insurance receivables referring to the provision of services, the largest exposures mainly consisted of:

- €70.3m from UnipolRental, of which €56.5m for cash pooling transactions, €11.6m for VAT payments on account and €2.2m for services rendered and secondments of personnel;
- €44.9m from Arca Vita, of which €35.5m for participation in the tax consolidation regime and €9.1m for services rendered;
- €35.1m with respect to Unisalute, of which €25.6m for participation in the tax consolidation regime, €5m as a deposit established on the basis of a claims management agreement and 4.7m as a deposit for services rendered and secondment of personnel;
- €19.6m from UnipolAssistance, of which €11.3m for payments on account on services to be provided and €7.3m for payments on account on grants for specific investments;
- €11.2m from Arca Assicurazioni, of which €9.3m for participation in the tax consolidation regime and €1.5m for services rendered and secondments of personnel;
- €9.3m with respect to TantoSvago, of which €8.9m for cash pooling transactions;
- €5.7m from UNA Group, of which €4.7m for participation in the tax consolidation regime and €1m for services rendered and secondments of personnel;
- €5.3m from Linear, of which €3.5m for participation in the tax consolidation regime and €1.5m for services rendered;
- €4m from UnipolTech referring to payments on account on services to be provided;
- €4.2m from Unipol Investimenti SGR, of which €2.6m for secondments of personnel and €1.6m for participation in the tax consolidation regime;
- €3.2m from Siat, of which €1.9m for participation in the tax consolidation regime and €1.3m for services rendered and secondments of personnel.

With regard to associates, the item refers to receivables from Finitalia for \in 14m for premiums paid in advance by the latter as part of the service for paying for policies in instalments, receivables from BPER for \in 6.4 m for bank interest and receivables for contributions paid to UCI (Ufficio Centrale Italiano) for \in 3.6m.

Nearly the entire amount (€1,207m) of bank deposits with associates referred to the balance of current accounts held with BPER, whereas the item sundry assets deposited at the same bank included, for €10.7m, sums secured for claims.

Technical provisions - Reinsurers' share referred in its entirety to reinsurance relations with SIAT - Società Italiana di Assicurazione for €21.4m.

The item payables arising from insurance and reinsurance business in transactions with subsidiaries referred mainly to the companies Linear (\in 3.4m) and SIAT – Società Italiana di Assicurazione (\in 2.6m). In transactions with other related parties, the item referred in full to payables to corporate agencies.

The item sundry payables to subsidiaries includes other payables, with the largest exposures mainly consisting of:

- €416.2m to UnipolRec, of which €413.6m from cash pooling transactions and €2.5m from the tax consolidation regime;
- €62.2m to Gruppo Una, of which €60.3m from cash pooling transactions and €1.9m relating to deposits and guarantees on property rent payments;
- €44.4m to UnipolService, of which €24.4m deriving from cash pooling transactions and €20m relating to payables for services received;
- €36.8m to Unipol Finance (formerly UnipolSai Finance), deriving exclusively from cash pooling transactions;
- €31.4m with regard to Midi, mainly deriving from cash pooling transactions;
- €21.6m to UnipoTech, of which €9.2m from cash pooling transactions, €9.7m relating to payables for services received and €2.7m relating to payables from tax consolidation;
- €17.8m to UniSalute, of which €11.3m for payables relating to personnel, €2.5m relating to payables for claims and €2.7m for payments on account for rents;
- €14.4m to Unipol Assistance, of which €5m deriving from cash pooling transactions, €9.1m relating to payables for claims and €1.4m for other services received;
- €13m to Marina di Loano, mainly deriving from cash pooling transactions;
- €12.7m to Irma, mainly deriving from cash pooling transactions.

Sundry payables to associates refer in their entirety to BPER for services received.

Other liabilities to subsidiaries mainly include payables to UniSalute for services received (€16.5m), UnipolTech (€2.9m), UnipolAssistance (€2.4m), Linear (€1.9m) and SIAT – Società Italiana di Assicurazione (€1.2m). In transactions with other related parties, the item referred in full to payables to corporate agencies.

The item technical provisions mainly related to the provision for premiums from indirect business with respect to UniSalute (\in 113.2m) and Linear (\in 4.6m). This item also included claims provisions primarily for \in 193.1m with respect to UniSalute and \in 23.7m with respect to Linear.

Income from land and buildings referred primarily to leases with the subsidiaries UniSalute (€3.2m), Gruppo Una (€3.5m) and Linear (€1.7m). With regard to associates, it refers exclusively to leases with BPER (€2.9m).

The item dividend income from subsidiaries refers to:

- €64.1m from UniSalute;
- €38.1m from Arca Vita;
- €20.4m from Gruppo Una;
- €16.8m from Unipol Rental;
- €6.7m from Unipol Investimenti SGR;
- €6.2m from Linear;
- €4.7m from SIAT;
- €4.9m from Unipol Finance (formerly UnipolSai Finance);
- €2.3m from DDOR Novi Sad;

- €2.0m from Midi;
- €1.6m from UnipolService;
- €1.3m from Unipolsai Motor Partner;
- €1.1m from Bim Vita.

With regard to associates, it refers mainly to transactions with BPER for €84.3m and Banca Popolare di Sondrio for €50.1m.

Gains on other investments from subsidiaries primarily consist of interest income on loans granted to UnipolRental (€33.3m) and income from shares in mutual funds. With regard to associates, it refers mainly to BPER for €3.7m relating to income on bonds and other fixed-yield securities.

The item other income - extraordinary income from transactions with subsidiaries mainly refers to recoveries for services rendered and secondments of personnel and capital gains realised following the contribution of properties to the Tikal (\leq 9,393k) and Oikos (\leq 60,620k) real estate investment funds. In transactions with associates, income mainly refers to interest income on deposits from BPER for \leq 63.3m.

Investment management expenses mainly relate to the expense on the securities dossier.

The item Other charges - Extraordinary expenses in relations with subsidiaries mainly refers to capital losses realised following the contribution of properties to the TIKAL real estate fund ($\[\le \] 21,159k \]$) and interest expense relating to group cash pooling.

The item acquisition costs to subsidiaries and associates mainly consists of costs allocated to the technical classes. The item charges to other related parties mainly refers to commissions paid to investee agencies.

As regards administrative expenses, the amounts refer almost exclusively to costs for the provision of services and in particular with respect to the following subsidiaries: UniSalute (\in 12.1m), Meridiano Secondo (\in 4.1m), UnipolRental (\in 3.6m), Leithà (\in 2.3m), UnipolPay (\in 1.9m), SIAT – Società Italiana di Assicurazione (\in 1.7m) and real estate costs to Midi (\in 5.7m). Administrative expenses to associates refer in their entirety to BPER.

The balance of outwards reinsurance derives mainly from transactions with the subsidiary SIAT – Società Italiana di Assicurazione (\in 7.7m). The balance of inwards reinsurance relates mainly to relationships with the subsidiaries Ddor Re (\in 1,889k), Unisalute (\in 2,809k) and Linear (\in 8,311k).

Please also note that the contributions payable by the Company paid in the course of 2024 to Company employee and executive pension funds amounted to €22.1m.

Remuneration due to members of the Administration and Control Bodies and other Key Managers

The remuneration due to members of the Administration and Control Bodies and and other Key Managers, including the benefits granted under the Share-based compensation plans (*Performance Shares*), is duly represented in the Remuneration Report, prepared according to Art. 123-ter of the Consolidated Finance Act and made available, pursuant to current regulations, on the Company website.

1

Disclosure about Solvency II prudential supervision

The test for the capital adequacy of the Company is determined in compliance with the Solvency II regulations, which came into force on 1 January 2016. The main applicable legal and regulatory references are as follows:

- Framework Directive 2009/138/EC ("SII Directive"), adopted in the Italian legal system with Italian Legislative Decree 74 of 12 May 2015, which amended and supplemented Legislative Decree 209/2005 (Private Insurance Code):
- the Delegated Acts, issued with EU Delegated Regulation 35/2015 and subsequent amendments and integrations ("Regulation"), which supplement the SII Directive;
- the Guidelines issued by EIOPA, adopted through the regulations issued by IVASS, including in particular:
 - IVASS Regulation no. 18 of 15 March 2016 contains the application rules and the methods to be adopted to determine the technical provisions;
 - IVASS Regulation no. 25 of 26 July 2016 pertaining to the identification, measurement and classification of basic own fund items;
 - IVASS Regulation no. 32 of 9 November 2016 pertaining to Own Risk and Solvency Assessment provisions;
 - IVASS Regulation no. 34 of 7 February 2017 implementing provisions on the measurement of assets and liabilities other than technical provisions in the Solvency II Report;
 - IVASS Regulation no. 35 of 7 February 2017 containing provisions for the adjustment for the ability to absorb the losses of technical provisions and of deferred taxes in the determination of solvency capital requirements calculated with the standard formula.

Solvency capital requirements and relevant coverage ratios

The Company had eligible own funds to cover the capital requirements equal to 2.56 times the Solvency Capital Requirement (SCR) (at 31/12/2023, 3.13), and 5.15 times the Minimum Capital Requirement (MCR) (at 31/12/2023, 6.79). The table below summarises:

- the amount of available and eligible own funds to cover the capital requirements, with details of the individual levels;
- the amount of the SCR and MCR;
- the capital requirement coverage ratios.

Amounts in €m	Total	Tier 1 - unrestricted	Tier1- restricted	Tier 2	Tier 3
Available own funds to meet the Solvency Capital Requirement	10,041.6	8,292.1	455.1	1,294.4	
Available own funds to meet the Minimum Capital Requirement	10,041.6	8,292.1	455.1	1,294.4	
Eligible own funds to meet the Solvency Capital Requirement	10,041.6	8,292.1	455.1	1,294.4	
Eligible own funds to meet the Minimum Capital Requirement	9,100.4	8,292.1	455.1	353.2	
Solvency Capital Requirement	3,924.6				
Minimum Capital Requirement	1,766.1				
Ratio of Eligible own funds to Solvency Capital Requirement	2.56				
Ratio of Eligible own funds to Minimum Capital Requirement	5.15				

The solvency situation of the Company is subject to a specific disclosure to the market and to the Supervisory Authority by the deadline set forth by legislation in force.

The individual solvency capital requirements are calculated using the Partial Internal Model, approved by the Supervisory Authority for regulatory purposes. For the purposes of determining own funds, the volatility adjustment prescribed by Art. 36-septies of the Private Insurance Code is applied.

Partial Internal Model

The Partial Internal Model is used to calculate Unipol's individual solvency capital requirement² with reference to the assessment of the following risk factors, as well as in the aggregation process:

- Non-Life and Health Underwriting Risks;
- Life Underwriting risks;
- Market Risk:
- Credit risk.

There is a plan for the extension of the Partial Internal Model in order to include all measurable risk modules and reach a Full Internal Model type configuration.

The methodology adopted for the assessment of **Non-Life and Health underwriting risks** (represented by the sub-modules: premium risk, reserve risk, catastrophe risk and lapse risk) calls for the use of internal models for the premium and reserve sub-modules as well as, in the context of catastrophe risks, for earthquake risk and the integration of a probability distribution function calibrated on the basis of the results of the Standard Formula for other risks. The aggregation of risks is calibrated by also taking into account information available on the Italian insurance market.

Life underwriting risk (mortality/longevity risk, lapse risk and expense risk) is measured using the Partial Internal Model based on the Least Square Monte Carlo approach, consistent with the principles indicated in Solvency II regulations, which allow calculation of the Probability Distribution Forecast in relation to Life risk factors. Catastrophe risk, in addition to the Life underwriting risks relating to Unit-Linked and Pension Fund products, are assessed using the Standard Formula.

The **market risk** of the securities portfolio, for which the investment risk is not borne by the policyholders, is measured using the Partial Internal Model that adopts a Monte Carlo VaR approach. As part of the Internal Market Model, Life liabilities are replicated through cash flows with a maturity equivalent to Life provisions run-off for the guaranteed component and polynomial functions (the Least Square Monte Carlo approach) to represent the Future Discretionary Benefits component. Market risk of the securities portfolio for which investment risk is borne by policyholders and concentration risk are assessed using the Market Wide Standard Formula.

Credit risk is measured using the Partial Internal Model that adopts a CreditRisk+ approach. This model makes it possible to measure the risk of default relating to bank counterparties, concerning exposures deriving from available liquidity and financial risk mitigation through derivative contracts, as well as insurance and reinsurance exposures and bonds on which spread risk is calculated. Furthermore, the model allows the risk of default deriving from exposures to intermediaries and policyholders to be measured.

The risk aggregation process defined calls for a bottom-up approach and may be broken down into two phases:

- aggregation of the risk sub-modules which make up Market risks, Non-Life and Health Underwriting risks, Life Underwriting risks and Credit risks so as to obtain the Probability Distribution Forecast ("PDF") of each risk module:
- aggregation of the risk modules of Market risks, Non-Life and Health Underwriting risks, Life Underwriting risks and Credit risks in order to calculate the Basic SCR.

The aggregation of the sub-modules involves three distinct approaches:

- joint sampling of risk factors;
- aggregation by means of the Var-Covar method (with a posteriori determination of the PDF);
- aggregation of multiple marginal distributions through coupling functions.

² UnipolSai Assicurazioni S.p.A., merged effective as of 31 December 2024 into Unipol Gruppo S.p.A., which as a result of the merger took over all authorisations formerly held by UnipolSai and took the new name of Unipol Assicurazioni S.p.A, was authorised by IVASS to use the Partial Internal Model for the calculation of the solvency capital requirement, starting from year-end close 2016.

1

Other Information

Human resource management and development

The Company's workforce at 31 December 2024 consisted of 6,730 employees. In 2024, 120 employees stopped working for the Company due to actual termination, as a result of resignations, incentivised departures, retirement and other reasons for termination. There were 270 entries, of whom 232 new hires, more specifically 203 on permanent contracts (hired from the market or hiring of former temporary workers), 29 on fixed-term contracts, still on the workforce at 31 December 2024, and 38 new entries due to mobility processes within the insurance Group. If calculated as full time equivalent (FTE), that is, considering the number of hours actually worked, the number of employees would be 6,546.

Personnel costs for remuneration, social security expenses and post-employment benefits amounted to €552.6m.

In addition, in December 2022, a trade union agreement was signed on voluntary pre-retirement arrangements for executive personnel who will meet pension requirements due to either the number of years of contributions or old age by 31 December 2027. With reference to the trade union agreement mentioned above, at 31 December 2024, 18 Unipol executives had subscribed (9 terminated their employment on 30/11/2023, 5 on 30/06/2024 and 4 on 31/12/2024).

With reference to the new trade union agreements signed in 2024, please refer to the section of this Report entitled "Trade union agreement regarding Personnel and access to the Solidarity Fund".

Training

The Group's integrated training model was renewed in 2024 with a new brand, Academy Unipol, and a new training strategy based on four key elements: **People, Skills, Experience and Measurement**. This approach ensures that every training activity has a tangible impact, providing a real contribution to Company strategy and daily work. According to this approach, during 2024, as part of **employee** training, a total of 500 e-learning courses and 446 virtual classroom or face-to-face courses were made available, broken down by training area (technical-professional,

- Class Library: virtual or in person classroom courses or seminars on transversal skills/knowledge;
- Open Library: selection of online courses always available on the "MyAcademy" portal;
- Strategic projects: training projects to support Group initiatives and strategies;

behavioural-managerial, technological and regulatory), linked to the following areas:

- Specialised needs: customised projects for individual organisational units or professional categories.

Some of the most significant training projects include activities aimed at supporting reskilling and upskilling processes in 2024, especially following internal reorganisations. A significant example is the training course dedicated to the reorganisation of the P&C Area, which involved 89 colleagues from Retail Technical Support. Digital Customer Care courses were also held to support a change in outbound communication, involving around 120 employees at the claims call centre.

In line with the Group's strategic plan, the Academy has also introduced new learning methods as part of the "Digital Paths" project, involving around 450 employees in an innovative training experience based on learning challenges. The focus on digital training has also been extended to Cybersecurity Awareness, with an e-learning course focusing on crucial issues such as phishing, CEO fraud and risks linked to new technologies. In addition, the Academy supported the implementation of the *Digital Workplace* for the sales area, offering targeted training to maximise the use of this collaborative space.

2024 also saw the launch of "UniVerso", a training environment designed for Managers that involved an initial group of 150 colleagues through an integrated approach, combining classroom training, experiential workshops, seminars and elearning. At the same time, the Academy Unipol promoted paths closely linked to the development strategies: "Shaping Our New Ways" ended in 2024 with an initiative related to the Group's strategic drivers and left room for "Upcoming Future", designed to anticipate the key skills of the future.

Lastly, the commitment to training the Sales Network continued in 2024 with consolidated programmes, including the Master for Agents (IMA), the course dedicated to "generational turnover at the Agency" ("Costruiamo il Futuro" - Let's Build the Future) and programmes for specialist figures such as Family Welfare Specialists, Business Specialists, Omnichannel Contact Persons and Mobility Specialists. Excellent results were confirmed for the course "Becoming Agents. Preparatory course for enrolment in section A of the Single Register of Intermediaries (RUI)". Continuous attention was dedicated to the development of the Front Office and the secondary network, with the conclusion of the updated edition of the "Progetto Crescita" (Growth Project) with new modalities and content, and with the creation of a training session dedicated to the commercial development of the Casa & Servizi solution. In terms of new courses, with a view to aligning the Network of Business Specialists with the greater control of risks related to atmospheric events, in-depth classrooms have been created for Protezione Impresa.

Protection of Privacy

Regulation (EU) 2016/679 on the protection of personal data (the "GDPR") requires continuous training on personal data protection and suitable safeguards capable of demonstrating its compliance with the GDPR provisions.

With regard to training, in 2024, with the support of the Group Data Protection Officer - who carries out the activities under his responsibility for the Parent and its subsidiaries with registered office in Italy - the Company continued to provide training to employees through both e-learning courses and face-to-face meetings/lessons carried out remotely.

With regard to oversight mechanisms, the DPO, in collaboration with the Control Functions, continuously verifies the effectiveness and efficiency of these mechanisms, as well as of processes and the organisational system, to ensure that personal data management complies with current legislation and is transparent to the parties concerned. Control and adaptation activities were carried out through:

- monitoring of the record of processing activities required under Art. 30 of the GDPR;
- updating of service agreements between Group companies and between them and external suppliers;
- updating of company communication documents to outline guidelines and procedures for the proper management of personal data and to ensure the regulatory compliance of processing;
- assessment on the compliance of processes and procedures with regulatory provisions;
- monitoring of the implementation of the actions identified in the assessments;
- monitoring of the reference regulatory framework, including through the analysis of regulations and/or guidelines of the European and national authorities subject to public consultation to propose, when necessary, requests for changes, amendments, supplements or clarifications with respect to topics linked to the processing of personal data;
- impact assessments on data protection, in keeping with the privacy by design and by default principles;
- preparation of information notes and comments regarding new relevant regulations, assessing their impact on company processes and procedures and identifying the necessary adaptation measures and the activation of the ensuing interventions.

Information on key intangible resources

Key intangible resources are non-physical resources on which the business model of the company fundamentally depends and which directly or indirectly constitute a source of value creation for the company in the short, medium and long term: they can generate **strategic value** linked to improvements in the competitive, market, business, reputational and/or risk profile of the organisation, in addition to **financial value** linked to the generation of cash flows over time. Depending on the nature or method of acquisition of intangible resources, those acquired or generated by the Company may or may not also be relevant for the purposes of preparing the financial report contained in the Consolidated Financial Statements. In particular, the statement of financial position of the Company includes, under the item Intangible assets, the part of intangible assets that meet the criteria for recognition in the financial statements. For a description of the accounting recognition and measurement criteria for intangible assets and the relative qualitative and quantitative information required by accounting standards, please refer to the information provided in the notes to the financial statements.

1

Given the above, in order to provide comprehensive information about key intangible resources, which therefore also include those that do not meet criteria for recognition and measurement for accounting purposes, the Company adopts conceptual frameworks as a reference, such as the International Integrated Reporting Framework³, which identifies "capital" as the stocks of value on which success depends. Among these, Unipol identifies as key intangible resources:

- **intellectual capital**, meaning the set of processes aimed at increasing the Company's knowledge, starting from those supporting the performance of the core insurance business, and generating innovation (in the offer, operating models, the technologies adopted, etc.). This includes patents, proprietary algorithms, predictive models and digital platforms for risk analysis and claims management;
- **human capital**, which includes the skills, capabilities and experience of people, their level of engagement, continuous training and the ability to adapt to new technologies, sharing and support for the Company's governance and values;
- **social and relational capital**, which includes relations with key stakeholders, the ability to share information in order to increase individual and collective well-being, the trust built between the Company and its stakeholders, the reputation of Unipol and its level of management of long-term relationships.

These issues are dealt with in detail in the "Sustainability Statement" included in the Management Report accompanying the consolidated financial statements of the Unipol Group; particularly with regard to the role of telematics and Artificial Intelligence, actions aimed at developing skills and strengthening employee motivation, building relationships with customers and, more generally, the stakeholder engagement approach.

In addition to what is reported in these sections, to understand how key intangible resources represent a source of value creation for the company, please take note of the following.

Intellectual capital

Intellectual capital represents a key asset in building Company strategies and is continuously enhanced through investments in innovation. In December 2016, Unipol established Leithà, the Unipol Group company dedicated to new technologies, with the purpose of providing support in the construction of software prototypes and of testing new technologies and the predictive analysis of data to aid development of the Group's businesses and IT systems.

In the 2022-2024 Strategic Plan, investments in ICT (Information and Communication Technologies) were made in the Unipol Group's three ecosystems to improve the understanding of needs and the relationship with customers through predictive models, strengthen technical excellence and the accuracy of pricing & underwriting processes (thanks, for example, to the use of big data analytics) and develop prevention and protection solutions with the support of technology, starting from the Mobility area.

Human capital

During the three-year period of the Strategic Plan, Unipol worked, in the "Tech & People Evolution" area, to develop an approach that sees technology as an integral part of working life and as a tool for continuously developing people's skills, facilitating collaboration at work and strengthening engagement and sharing in a broad sense. This is why specific strategies have been developed to maintain effective communication with its employees through a system of internal physical and digital channels. Some of the most important initiatives include: the "21-day challenge", to help workers to advance in small steps on the path towards digitalisation; "Digital paths", which supported employees on a personalised digital maturity path; the "Digital Routine", which offers exercises to facilitate the adoption of effective digital habits; the "Digital Sustainability Handbook", ten best practices to reduce the environmental impact of the technological tools used every day at work; the creation of Digital Workplaces (DWPs) dedicated to individual Departments.

In 2024, the Innovation Champions community was also launched, a group of people belonging to different Functions and Companies who, through dedicated training courses and meetings, are engaged and made the sponsors of Group innovation processes.

 $^{^{3}}$ Issued by the International Integrated Reporting Council (IIRC), as updated in the January 2021 edition.

Relational capital

The trust consolidated over time in the Unipol Group represents a strategic asset for business success, first and foremost in the insurance sector, where credibility and reliability are essential elements for business growth and development.

This is why, in addition to constantly monitoring relationships with individual stakeholders, in 2014 Unipol launched a Reputation Management programme, aimed at building and protecting long-term reputational capital, structuring an integrated governance model that has clearly identified the processes to be implemented and the parties involved, and has established bodies such as:

- The **Reputation Network**, composed of the managers of the main Departments/Functions of the Group, with the following responsibilities:
 - o guaranteeing the proactive management of Reputation and reputational risk, contributing to developing the reputational culture within the Group;
 - o guaranteeing the accountability of the reputational index that has been included in the company incentive system (MBO) for Group executives.
- The **Operational Reputation Management Team**, composed of members belonging to the Risk Management and Communication and Media Relations departments, ensures the operating management of the Reputation.
- The **Reputation Supporters**, persons designated by the members of the Reputation Network who interact with the Operational Reputation Management Team in order to encourage the interception of reputational risk signals, disseminate the reputational culture in the company and allow the collection of reputational KPIs with a view to reporting.

Unipol has organised occasions for structured and systematic listening to the Group's main stakeholders, according to The RepTrak Company's RepTrak® analysis model, with annual surveys of customers, agents, employees, key opinion leaders (opinion makers, financial community and institutions) and public opinion. In 2024, the Unipol Group's public opinion reputational index in Italy reached 76.9 on a 100-point scale, in the "strong" reputational range. As part of ongoing surveys, the score recorded among employees was 82, that for insurance customers was equal to 81.2, while for non-insurance customers it was 81.6 (excellent bracket). The reputational index among Group agents was 85.7 points out of 100 (excellent bracket).

Among employees, the reputational index is 82 points, while the strategic alignment index (which measures the degree of knowledge and engagement in strategies for the pursuit of company objectives) is 72.4.

The customer relations area also contributes decisively to the company's credibility and reliability where, in the context of ongoing surveys (Multifinanziaria Retail Market by Ipsos), in 2024, the overall satisfaction index calculated on Unipol Assicurazioni policyholders is stable compared to the previous year (71.6 vs 71.4), and remains in line with the market average, which rose from 70.2 to 71.5.

Also in this context, during 2024, Unipol Assicurazioni further developed the customer listening model called "Voice of Customer" (VoC), adding new touchpoints and reaching 25 active surveys. By collecting more than 7 million customer feedback and identifying over 90 initiatives to improve their experience, Unipol Assicurazioni continues to work to improve the effectiveness in terms of receiving and analysing active listening points.

Research and development activities

In response to a market scenario undergoing constant technological evolution, the Company makes investments to develop and accelerate innovation and meet the new needs of customers.

As described in the previous chapter "Information on key intangible resources", the Intellectual capital represents a key asset in building Group strategies and is continuously enhanced through investments in innovation.

The main feature of the Group's approach is the integration of data and analytics throughout the entire insurance value chain and in support of Beyond Insurance initiatives, to support the growing importance of the services "adjacent" to the insurance business.

The areas of application range from pricing and underwriting to the assessment of needs and loyalty, from customer experience to new assistance models, from real-time settlement and reduction of the costs of claims to fraud prevention.

In the insurance sector, artificial intelligence and machine learning solutions are being researched to obtain granular information on risks and customers and further automate decision-making processes.

Tax strategy and tax management methods

The Unipol Group attaches strategic importance to the control of tax risk in the pursuit of sustainable success objectives. In order to reduce exposure to tax risks, Unipol - in line with the indications of the Organisation for Economic Co-operation and Development (OECD) as implemented by the Tax Authorities in the regulations for the establishment of cooperative compliance - has implemented a tax risk management system ("Tax Control Framework" or "TCF"), as a set of rules, procedures, organisational structures and controls to allow the recognition, measurement, management and control of tax risk. The Tax Control Framework adopted by Unipol complies with international standards and the instructions provided by the Tax Authorities, in the implementation of the cooperative compliance regime.

The Unipol TCF consists of:

- a Tax Strategy approved by the Board of Directors in 2022, defining the principles and limits on which tax-related risk management is based and strategic guidelines to ensure compliance with tax regulations;
- a Tax Risk Management Policy approved by the Board of Directors in 2023 that defines the guiding principles, roles, responsibilities, objectives and tools for managing tax risk and was drafted taking into account the Group's strategic objectives in managing taxation as defined in the Tax Strategy;
- an Internal Control System dedicated to the identification and management of tax risk, understood as the risk of
 violating tax regulations or conflict with the principles and purposes of the legal system (abuse of law). The System
 is a set of rules, procedures, organisational structures and controls to allow the recognition, measurement,
 management and control of tax risk.

The Tax Control Framework and the cooperative compliance regime, in which Unipol was admitted to participate starting in 2023, are aimed at guaranteeing the company constant monitoring of tax risks and the promotion of a corporate culture based on the principles of honesty, fairness and compliance with tax regulations, ensuring its completeness and reliability, as well as related awareness at all company levels.

Tax Strategy

The Tax Strategy is based on values adopted by the Group and recognised in the Charter of Values and the Code of Ethics. The document sets out the guiding principles of tax management within the Group, including in particular compliance with tax regulations, in the belief that through the payment of taxes due, the Group contributes to the needs of the communities in which it operates and to transparency in relations with the tax authorities.

Tax Risk Management Policy

The Tax Risk Management Policy defines the guiding principles, roles, responsibilities, objectives and tools for managing tax risk.

The Group's approach to Tax is geared towards ensuring the correct application of tax rules while maintaining a high degree of transparency in its dealings with tax authorities.

Consequently, the Group acts in full compliance with tax regulations in its various countries of operations, meeting its tax obligations, collaborating with appointed inspection bodies and thereby protecting the Group's reputation over time. The management of tax compliance risks is entrusted to the business functions and to the Tax Service Function, which reports to the Group Chief Financial Officer, in whose operations the risk may arise. To monitor tax risk, the Tax Risk Officer function was created, which is responsible for implementing, updating and monitoring the TCF.

Unipol has a relationship of full collaboration with the competent tax authorities, supporting any audit activities and responding to requests received with the highest possible speed and transparency.

Tax risk management process

Tax risk can occur both in processes typically associated with tax management, and in operating and business processes. In accordance with the guidelines defined in the Tax Strategy, Unipol pursues the objective of proactively managing tax risk, identifying and managing in the TCF the following areas in which tax risk may occur:

- Compliance risks, i.e. the risk of not correctly complying with tax obligations in accordance with the rules prescribed by law. Typically, the mitigation of these risks, for the
- compliance phase, is ensured directly by the Tax Service Function, while, for risks affecting the business processes, mitigation is offered by the first-level controls by the business functions;
- Tax fraud risks, i.e. the risk of incurring a violation that constitutes a tax fraud offence, with particular regard to predicate offences for the purposes of administrative liability of entities pursuant to Italian Legislative Decree no. 231/2001;
- Interpretation risks, i.e. risks pertaining to the application of tax provisions and arising from hermeneutic
 uncertainties on abstract regulatory cases, and from the uncertain qualification of actual cases in relation to
 abstract regulatory assumptions. In order to detect, measure and manage these risks, Unipol has adopted a
 specific Policy for managing interpretation risk, attached to the Tax Risk Management Policy.

The tax risk measurement methodology is based on qualitative-quantitative parameters that allow review at any time of the assessments made in relation to specific risks. The recognition of tax interpretation risks is carried out as part of the updating of processes with respect to the new tax aspects, when performing tax advisory activities, preparing tax returns and managing non-routine transactions. At risk governance level, the roles and responsibilities are defined for the parties involved in managing the tax variable and introducing a specific procedure to manage risks associated with interpretation uncertainties. The escalation policy defines the rules for the assumption of tax risks that require the involvement of different organisational levels up to and including the Board of Directors.

Taxation represented in the Financial Statements

The Financial Statements specify the taxes for the year and also include a statement of reconciliation of the theoretical tax burden compared to the actual tax burden with an explanation of the main reasons for deviations. The main items causing mismatches between taxes paid and taxes recognised are subject to disclosure.

The Financial Statements include, where necessary, prudential provisions against current or potential disputes concerning the application of taxes, where there are divergent interpretations with respect to those expressed by the tax authorities in the context of relations based on mutual transparency and discussion.

Tax risk is in any event one of the operational risks subject to monitoring and assessment under Solvency II regulations. The basis for the approach adopted is the identification, profiling and quantification of risks for the purpose of defining capital requirements.

The Group's Italian and foreign companies pay taxes and duties in application of the tax regulations in force in each country.

Participation in the cooperative compliance regime

On 22 December 2023, UnipolSai Assicurazioni and Unipol Gruppo submitted an application for participation in the cooperative compliance regime pursuant to Art. 7, paragraph 2 of Italian Legislative Decree no. 128 of 5 August 2015. During 2024, the Companies provided information to the Tax Authorities with respect to the various TCF verification phases. On 16 December 2024, with two separate measures, the Tax Authorities notified the Companies of their admission to the cooperative compliance regime. Starting from 1 January 2025, admission to this regime took effect for Unipol Assicurazioni S.p.A.

IT services

During 2024, activities were structured according to the 3 lines of action set forth in the ICT Strategic Plan:

- 1. Insurance Core Business Digitalisation and Process Automation:
 - the development of the new "NEW CORE-Single Product" platform continued with the release in October of the After-Sales and monthly fractioning functions to pilot agencies and the certification was launched of the functions of the omnichannel journey, which will be released in 2025;
 - the **Cronos Vita** project was launched, which calls for the migration to Unipol systems of roughly 500 individual and pension products over the next year;

1

- as part of the new **Salesforce** project, the first new functions have already been released for the preparation and sending of commercial communications (to date, approximately 100m commercial e-mails have been sent), while development continues on additional functions that will be progressively introduced in the course of 2025.
- as part of the new project for the introduction of Generative Artificial Intelligence, 11 applications were created, selected from the 22 priorities identified on the basis of business potential, and construction began on the AI Platform needed to control and integrate the new technology with core applications, an assistance chatbot was created for to respond to information and order requests, that will work based on a knowledge base of about 55k documents present in UEBA and will be released in production at the beginning of 2025, and the first version of "GenAi Code Assistant" was created to automate the writing of Java code and the relative tests, already adopted by the first development teams.

2. Evolution of technological platforms:

- The roll-out of the **new agency infrastructure (Next Gen Agency)** was completed with respect to 5,194 agency network points of sale and Assicoops, reconfiguring more than 40k devices;
- a reorganisation of the service provision structure was carried out **with a focus on Services**, a new end-2-end monitoring system was developed and the automation of operating procedures was enhanced, improving performance, doubling technological changes and decommissioning more than 400 servers;
- The process of **engineering the use of the Cloud** continued, with the introduction of shared control and management tools, and a new technology was introduced for cloud data management optimisation (SnowFlake), also used for the creation of new agency reporting for around 10k operators.

3. Integration and development of new ecosystems and Cybersecurity:

- The adaptation to the European DORA Regulation continued and activities were carried out to update and consolidate cyber defences, thanks to which we managed more than 60k attacks/month without identifying any significant problems;
- the UNIPORT programme for Bancassurance has made it possible to integrate the systems of BPER, Arca and
 Unisalute, bringing the offer to 23 products, completing the activation of all 6 BPER channels (from the branch
 to digital) and significantly improving the sales offer capacity for BPER and CPI Arca loans, and new Unisalute
 Digital products for BPER customers;
- in the **Beyond Insurance** area, system convergence activities continue (e.g. Sifà at UnipolRental, organisational and administrative systems of UnipolMove, Santagostino, DaVinci and TantoSvago towards those of the Group). To support the significant increase in volumes, UnipolMove infrastructures were enhanced and a new WelBee company welfare platform was created.

Communications

In 2024, activities in the Digital Image area continued with the usual approach entailing constant synergy of action between the web area and the social area, to ensure widespread coverage across all channels covered for maximum effectiveness in the Group's institutional communications.

The functional and experiential updating of the platforms of the corporate sites www.unipol.it and www.unipol.it and www.unipol.it and www.unipol.com started in 2023 - continued intensively, with the aim of concluding the significant upgrade at the start of the second half of the year.

In addition, in the second half of the year efforts were made especially in doing the work required to integrate the entire historical document archive of the institutional site of former UnipolSai into the Group site, with the aim of creating a single institutional web platform: a necessary step in relation to the corporate merger that led to the establishment of Unipol Assicurazioni SpA, as part of a complex rebranding activity that involved every aspect of corporate communication within the Company.

With regard to the *Corporate Sponsorship Program*, a fundamental activity that conveys the Unipol brand in various areas (from sport to culture, from art to environmental sustainability projects), the main initiatives aimed at enhancing the corporate image over the long term were: in the sports field, the production of video content and storytelling for Ducati Corse (Unipol has been Official Sponsor since 2017); the "Sport Heroes" project launched in 2023 - dedicated to five young high calibre athletes, true ambassadors of Italian sport, including at international level -, and support for the Luna Rossa Prada Pirelli team, whose boat - developed to participate in the 37th America's Cup of sailing - was launched in Cagliari in the spring. Whereas in the cultural sphere, the Group supported three significant projects carried out in Milan: the large retrospective that Palazzo Reale dedicated to Bolognese master Giorgio Morandi, the exhibition in which the Museo Diocesano compared a great Renaissance painter, Giovanni Bellini, with the sensitivity of contemporary artists; and finally, the exhibit starring Pablo Picasso, the greatest master of the twentieth century, analysed from the original and little-known perspective of his status as an unrecognised citizen in France, also at Palazzo Reale.

In addition, another step was completed for the coverage and transmission of the Unipol brand: in May the Group became the "Title Sponsor" of the Assago Forum in Milan, one of the main venues for concerts and sporting events in Italy, joining another large similar structure, the Unipol Arena in Casalecchio di Reno, which has borne that name since 2011

The unique and multiple integrated communication actions carried out have guaranteed a strong impact in terms of both visibility and constant dialogue with the Company, with branded content (posts, videos) - created specifically for the most important projects - that has reached a broad and diversified target throughout the country through institutional websites and corporate social channels YouTube, Facebook, Instagram and X, generating a reach of over 64m and nearly 144m impressions.

Non-recurring significant transactions and atypical and/or unusual transactions

For information on non-recurring significant transactions, please refer to the "Information on significant events" section relating to the merger which involved the former UnipolSai and Unipol Gruppo.

Prompt disclosure on this transaction was provided to the market through specific press releases.

In 2024 there were no significant non-recurring events and transactions or atypical and/or unusual transactions, aside from any reported among the main events of the period, that, because of their significance, importance, nature of the counterparties involved in the transaction, transfer pricing procedures, or occurrence close to the end of the year, could give rise to doubts relating to: the accuracy and completeness of the information in the present documentation, a conflict of interest, the safeguarding of the company's assets or the protection of non-controlling shareholders.

Report on corporate governance and ownership structures for 2024

The information required by Art. 123-bis, Italian Legislative Decree 58 of 24 February 1998 as amended is included in the Annual Report on Corporate Governance, approved by the Board of Directors and published together with the management report.

The Annual Report on Corporate Governance is available in the "Governance/Corporate Governance System/Annual Report" Section on the Company's website (www.unipol.com).

Communication of non-financial information

Sustainability reporting

The Company, qualifying as a large public interest entity, is subject to the separate reporting obligations envisaged by Italian Legislative Decree no. 125 of 2024 (the "CSRD Legislative Decree") with which the European legislation on corporate sustainability reporting ("Sustainability Reporting") contained in Directive (EU) 2022/2464 (Corporate Sustainability Reporting Directive or CSRD) was implemented in Italy.

Note, however, that in application of Art. 7 of the CSRD Legislative Decree the Company is exempt from the obligation to prepare a separate Sustainability Report as it is included in that prepared on a consolidated basis. This consolidated report, subject to assurance opinion by the auditor as required by Art. 8 of the CSRD Legislative Decree, is contained in the "Sustainability Reporting" section of the Management Report accompanying the Unipol Group consolidated financial statements, available on the website www.unipol.com.

1

Significant events after the reporting period

Credit rating update following the completion of the Merger

In January 2025, the credit ratings were updated following the completion of the merger by incorporation of UnipolSai Assicurazioni SpA. Unipol was assigned an Insurance Financial Strength Rating of "Baa2/Stable Outlook" by Moody's, an Insurer Financial Strength Rating of "A-/Positive Outlook" by Fitch and a Financial Strength Rating of "A (high)/Stable Trend" by Morningstar DBRS.

In addition, Moody's updated the senior unsecured debt rating and the long-term issuer rating of Unipol to "Baa3" from the previous "Ba1" and the senior unsecured medium term note programme to "(P)Baa3" from "(P)Ba1", with a Stable Outlook. Fitch improved Unipol's senior notes to "BBB+" from "BBB" and confirmed the Long-Term Issuer Default Rating at "BBB+", with a positive outlook. Morningstar DBRS updated the Issuer Rating of Unipol to "A(high)" from "BBB" with a stable trend.

PEO promoted by BPER Banca S.p.A. on all shares of Banca Popolare di Sondrio S.p.A.

On 6 February 2025, BPER Banca S.p.A. ("BPER") announced that it had taken the decision to promote a full voluntary public exchange offer pursuant to and for the purposes of Articles 102 and 106, paragraph 4, of the Consolidated Law on Finance (the "Offer"), concerning all of the ordinary shares of Banca Popolare di Sondrio S.p.A. ("BPSO") admitted to trading. For each BPSO Share for which the Offer is accepted, BPER will pay a unit price, not subject to adjustments except for the effects deriving from the distribution of dividends or transactions on the capital of BPSO, equal to 1.450 newly issued BPER ordinary shares.

On 13 February 2024, the Unipol Assicurazioni Board of Directors performed an initial analysis of the structure and characteristics of the Offer, agreeing with the strategic and business rationale of the transaction, which involves two banks with common roots and linked by a multi-year sharing of product companies in a number of areas of activity: from asset management to leasing and insurance. Also taking into account the acceleration of the Italian banking sector consolidation process currently underway, as significant shareholders and bancassurance partners of both institutions, the Administrative Body underscored the importance, for both BPER and BPSO, of undertaking - hopefully with constructive spirit on both sides - a combination process that will make it possible to strengthen their size and competitive positioning as well as foster their evolution, with positive repercussions on the business activities in common with the Unipol Group, while also enhancing traditional links with the reference geographical areas, a hallmark of the history of both institutions.

Business outlook

International macroeconomic forecasts for the year 2025 are characterised by expectations of global economic growth, with a still solid US economy and an acceleration in Euro Area GDP growth. In Italy, growth is expected to be driven by an increased contribution of private consumption and the end of the negative inventory cycle; furthermore, a convergence of Italian inflation at slightly below the ECB target of 2% is expected.

However, there is still a great deal of uncertainty linked to the possible resolution of the Russia-Ukraine conflict, as well as the progressive consolidation of global protectionist policies.

With regard to the Non-Life insurance business, the effects of climate change are leading to changes in products, at both tariff and regulatory level. As concerns MV TPL, although in a still highly competitive market context, ongoing actions are aimed at achieving positive margins by favouring portfolio selection and cost containment, also thanks to the know-how acquired in the area of telematics and the constant increase in MV claims channelled to the UnipolService and UnipolGlass networks, allowing for excellent results in terms of limiting average repair costs.


In the Life segment, traditional Class I products will continue to be offered across all production networks in 2025 as well, to promote the profitability of segregated funds, alongside multi-segment and protection products, while maintaining leadership in the Pension Funds sector.

Investment management continues to be aimed at the consistency of assets and liabilities and optimising the risk/return profile and liquidity of the portfolio, also with regard to the maintenance of an adequate level of solvency. The Group has completed the preparation of the new 2025-2027 Strategic Plan, which will be presented to the markets on 28 March 2025.

Excluding unforeseeable events, also given the uncertainties in the reference context, the operating result for the current year is expected to be positive.

Milan, 27 March 2025

The Board of Directors





■ Financial statements

Statement of Financial Position Year 2024

Amounts in €

Annex I

Company

Unipol Assicurazioni S.p.A.

Share capital

Subscribed € 3,365,292,408 Paid-up € 3,365,292,408

Registered Office at

BOLOGNA - Via Stalingrado 45

Statement of financial position ASSETS

				AMOUNTS F	OR THE Y	EAR		
A. SUBSCRIBED CAPITAL, UNPAID								
of which called							1	
B. INTANGIBLE ASSETS			2					
Acquisition commissions to be amortised								
a) Life business								
b) Non-Life business	3	69,942,029						
2. Other acquisition costs	4	14,606,840	5	84,548,869				
			6					
3. Start-up and expansion costs			7					
4. Goodwill			8	1,592,867,911				
5. Other long-term costs			9	461,549,625			10	2,138,966,405
C. INVESTMENTS								
I - Land and buildings								
1. Property for corporate business			11	491,332,780				
2. Property for use by third parties			12	395,070,360				
3. Other property			13	8,758,859				
4. Other property rights			14	2,279,472				
5. Fixed assets in progress and payments on account			15		16	897,441,471		
II - Investments in group companies and other investees								
1. Shares and holdings in:								
a) holding companies	17							
b) subsidiaries	18	3,743,024,308						
c) affiliates	19							
d) associates	20	1,115,917,884						
e) other	21	21,607,219	22	4,880,549,411				
2. Bonds issued by								
a) holding companies	23							
b) subsidiaries	24							
c) affiliates	25							
d) associates	26	73,896,287						
e) other	27	1,500,000	28	75,396,287				
3. Loans to:	,							
a) holding companies	29							
b) subsidiaries	30	695,000,000						
c) affiliates	31	33, 44, 44						
d) associates	32	6,015,319						
e) other	33	0,0,5,5	34	701,015,319	35	5,656,961,017		
	33		51	ried forward	33	3,-3-13-1017		2,138,966,405

	AMOUNTS FOR	THE PREVIOUS YEAR	
			181
	182		
183			
184	185		
104	186		
	187		
	188		
	189 103,016		190 103,016
	1.25		-, <u>,,</u>
	191		
	192		
	193		
	194	_	
	195	196	
197 198 6,987,286,736			
199 200 556,969,688			
201	202 7,544,256,424		
202			
203			
204			
205 206 3,000,000			
	208 3,000,000		
207	2,000,000		
344			
209 210 450,000,000			
210 450,000,000			
212	214 450,000,000	215 7,997,256,424	
215	to be carried forward	215 /,337,430,424	103,016
		<u>l</u>	105,010

ASSETS

				AMOUNTS F	OR THE	YEAR	
			amoun	t carried forward			2,138,966,4
C. INVESTMENTS (continued)							
III - Other financial investments							
1. Shares and holdings							
a) Listed shares	36	1,333,397,611					
b) Unlisted shares	37	254,239,535					
c) Holdings	38	0 11 001000	39	1,587,637,146			
2. Mutual investment fund units			40	5,650,398,601			
3. Bonds and other fixed-yield securities			70	3,1331,331,11			
a) listed	41	29,082,544,898					
b) unlisted	42	416,519,972					
c) convertible bonds	43	1 13 3137	44	29,499,064,870			
4. Loans	- 73		77	3/133/ 1/-/-			
a) collateralised loans	45						
b) loans on policies	46	9,850,358					
c) other loans	47	11,573,320	48	21,423,678			
5. Mutual investment units		137 313	49	11 3/-7-			
6. Bank deposits			50	101,450,817			
7. Sundry financial investments			51	78,107,200	52	36,938,082,312	
IV - Deposits with ceding companies			Ji	, 5, 5, 1	53	435,167,991	54 43,927,652,
D. INVESTMENTS BENEFITING LIFE BUSINESS POLICYHOLDERS THAT BEAR THE RISK AND INVESTMENTS ARISING FROM PENSION FUND MANAGEMENT							
l - Investments linked to investment funds and market indices					55	1,403,521,728	
II - Investments arising from pension fund management					56	6,819,748,233	57 8,223,269,9
D. bis TECHNICAL PROVISIONS - REINSURERS' SHARE							
I - NON-LIFE BUSINESS							
1. Premium provision			58	97,081,310			
2. Claims provision			59	520,737,601			
3. Provision for profit sharing and reversals			60	4,509			
4. Other technical provisions			61		62	617,823,420	
II - LIFE BUSINESS							
1. Mathematical provisions			63	11,709,708			
2. Premium provision from supplementary insurance			64				
3. Provision for amounts payable			65	2,203,189			
4. Provision for profit sharing and reversals			66				
5. Other technical provisions			67				
6. Technical provisions where the investment risk is borne by policyholders and provisions arising						42.042.2	Co C
from pension fund management			68		69	13,912,897	70 631,736,
			to be c	arried forward			54,921,625,4

	AMOUNTS FOR	THE PREVIOUS YEAR	
	amount carried forward		103,016
	anoanceanted forward		
216			
217			
218	219		
	220		
221 454,809,104			
222			
223	224 454,809,104		
225			
226			
227	228		
	229		
	230		
	231	232 454,809,104	
		233	₂₃₄ 8,452,065,528
		235	
		236	237
	238		
	239		
	240		
	241	242	
	243		
	244		
	245		
	246		
	247	212	250
	to be carried forward	249	250
	to be carried for ward		8,452,168,544

ASSETS

		AMOUNTS FOR THE YEAR						
			amount ca	arried forward				54,921,625,47
. RECEIVABLES								
I - Receivables relating to direct insurance business from:								
1. Policyholders								
a) for premiums for the year	71	599,627,584						
b) for premiums for previous years	72	2,831,838	73	602,459,422				
2. Insurance intermediaries			74	929,181,217				
3. Insurance company current accounts			75	23,079,892				
Policyholders and third parties for amounts to be collected			76	180,661,647	77	1,735,382,178		
II - Receivables relating to reinsurance business, from:								
1. Insurance and reinsurance companies			78	332,905,677				
2. Reinsurance intermediaries			79	465,299	80	333,370,976		
III - Other receivables					81	3,119,534,021	82	5,188,287,1
. OTHER ASSETS								
I - Property, plant and equipment and inventories:								
Office furniture and machines and internal means of transport			83	54,381,642				
2. Movable assets entered in public registers			84					
3. Plant and equipment			85	29,269,539				
4. Inventories and sundry goods			86	4,909,828	87	88,561,009		
II - Cash and cash equivalents								
1. Bank deposits and post office accounts			88	1,273,269,405				
2. Cheques and cash in hand			89	20,874	90	1,273,290,279		
IV - Other assets								
1. Transitory reinsurance accounts			92					
2. Sundry assets			93	1,212,112,773	94	1,212,112,773	95	2,573,964,0
. ACCRUALS AND DEFERRALS								
1. Interest					96	343,266,896		
2. Rental income					97	4,659,756		
3. Other accruals and deferrals					98	46,331,177	99	394,257,8
TOTAL ASSETS							100	63,078,134,5

	HE PREVIOUS YEAR	AMOUNTS FOR	
8,452,168,544		mount carried forward	
			251
		:53	252
		54	
		55	
1	57	56	
1			
1		58	
	60	59	
262 300,120,315	61 300,120,315		
		63 1	
		64	
	505.700	65	
	67 505,709	505,708	
		022 211 0 40	
	922 221 100	68 822,211,040	
	70 822,221,189	69 10,149	
1040 422 017	225 600 212	72	
275 1,048,422,917	₇₄ 225,696,019	225,696,019	
	76 18,983,060		
	77 1,680		
279 30,283,309	₇₈ 11,298,569		
9,830,995,085			

LIABILITIES AND SHAREHOLDERS' EQUITY

				AMOUN	ITC FOR THE VEAR		
_	SHAREHOLDERS'EOUITY			AMUUN	NTS FOR THE YEAR		
Α.							
	l - Subscribed capital or equivalent provision			101	3,365,292,408		
	II - Share premium reserve			102	1,345,677,187		
	III -Revaluation reserves			103	96,559,196		
	IV -Legal reserve			104	673,058,482		
	V - Statutory reserve			105			
	VI - Reserve for shares of the holding company			400			
	VII - Other reserves			107	834,727,381		
	VIII - Retained profit (loss)			108			
	IX - Profit (loss) for the year			109	775,991,217		
	X - Negative reserve for treasury shares			401	(14,057,573)	110	7,077,248,298
В.	SUBORDINATED LIABILITIES			10.	(1,750,000,000
C.	TECHNICAL PROVISIONS					111	1,/50,000,000
	I-NON-LIFE BUSINESS						
	1. Premium provision	112	3,291,623,678				
	2. Claims provision	113	10,908,910,979				
	3. Provision for profit sharing and reversals	114	9,374,922				
	4. Other technical provisions	115	968,444				
	5. Equalisation provisions	116	59,546,879	117	14,270,424,902		
	II - LIFE BUSINESS			,			
	1. Mathematical provisions	118	25,711,589,317				
	2. Premium provision from supplementary insurance	119	618,070				
	3. Provision for amounts payable	120	242,017,112				
	4. Provision for profit sharing and reversals	121	4,416,213				
	5. Other technical provisions	122	98,038,208	123	26,056,678,920	124	40,327,103,822
	TECHNICAL PROVISIONS WHERE THE INVESTMENT RISK IS BORNE BY POLICYHOLDERS AND ARISING FROM PENSION FUND MANAGEMENT		3,73,75				
	l - Provisions relating to contracts connected to investment funds and market indices			125	1,403,521,726		
	II - Provisions arising from pension fund management			126	6,819,748,233	127	8,223,269,959
		to be carr	ied forward				57,377,622,079

	AMC	UNTS FOI	R THE PREVIOUS `	YEAR	
		281	3,365,292,408		
			1,345,677,187		
		282	1,343,0//,10/		
		283	673,058,482		
		284	0/3,050,402		
		285			
		500			
		287	416,468,076		
		288			
		289	377,820,052		
		501	(1,438,382)	290	6,176,877,823
				291	
					_
	292				
	293				
	294				
	295				
<u> </u>	296	297			
<u> </u>	298				
<u> </u>	299				
<u> </u>	300				
	301				
	302	303		304	
		305			
				207	
	to be carried forward	306		307	6,176,877,823
	to be connect for word	1			0,1/0,0//,023

LIABILITIES AND SHAREHOLDERS' EQUITY

			AMOUN	TS FOR THE YEAR				
	amount carried	forward				57,377,622,079		
PROVISIONS FOR RISKS AND CHARGES						3/13////-/		
1. Post-employment benefits and similar obligations			128	1,454,537				
2. Provisions for taxes			129	35,254,486				
3. Other provisions			130	595,110,396	131	631,819,41		
. DEPOSITS RECEIVED FROM REINSURERS			1,50	333, 133		119,615,73		
G. PAYABLES AND OTHER LIABILITIES					132	119,015,75		
-Payables arising from direct insurance business, to:								
1. Insurance intermediaries	133	38,748,950						
2. Insurance company current accounts	134	12,817,131						
3. Policyholders for guarantee deposits and premiums	135	43,370,294						
4. Guarantee funds in favour of the policyholders	136	16,919,075	137	111,855,450				
II -Payables arising from reinsurance business, to:	130	13 . 31 - 13	13/	***/-33/13-				
1. Insurance and reinsurance companies	138	79,054,332						
2. Reinsurance intermediaries	139	3,550,694	140	82,605,026				
III - Bond loans	.55	0.00 . 0 .	141	2,402,000,000				
IV - Payables to banks and financial institutions			142					
V - Collateralised payables			143					
VI - Sundry loans and other financial payables			144	33,439,249				
VII - Post-employment benefits			145	26,200,201				
VIII - Other payables			15					
1. Policyholders' tax due	146	156,159,857						
2. Sundry tax payables	147	116,344,456						
3. Social security charges payable	148	39,710,534						
4. Sundry payables	149	865,891,889	150	1,178,106,736				
IX - Other liabilities								
1. Transitory reinsurance accounts	151							
2. Commissions for premiums under collection	152	100,018,625						
3. Sundry liabilities	153	931,107,881	154	1,031,126,506	155	4,865,333,16		
. ACCRUALS AND DEFERRALS								
1. Interest			156	83,593,102				
2. Rental income			157	14,915				
3. Other accruals and deferrals			158	136,123	159	83,744,14		
TOTAL LIABILITIES AND SHAREHOLDERS' EQUITY			-		160	63,078,134,53		

Ab	IOLINIT	'S FOR THE PREVIOUS	/EAD	
Alvi	IOONI	3 FOR THE PREVIOUS	EAR	
amount carried forward				6,176,877,823
	308			
	309	42,200		
	310	6,573,101	311	6,615,301
			312	
313				
314				
315	-			
316	317			
318				
319	320	2,402,000,000		
	321 322	2,402,000,000		
	323			
	324			
	324	43,695		
	رعر	131-33		
326				
327 663,020	5			
328 415,786				
329 1,185,985,584		1,187,064,390		
331				
332				
333 22,009,674	1 334	22,009,674	335	3,611,117,759
	336	36,384,202		
	337	50,504,202		
	338		339	36,384,202
	355			
			340	9,830,995,085

(*) For foreign companies, a signature of the general representative for Italy is required.

(**) Specify the office of the party signing

■ Financial statements

Income statement Year 2024

Amounts in €

Annex II

Company

Unipol Assicurazioni S.p.A.

Share capital

Subscribed € 3,365,292,408 Paid-up € 3,365,292,408

Registered Office at

BOLOGNA - Via Stalingrado 45

Income statement

				AMOU	INTS FOR THE YEA	₹	
	I. NON-LIFE BUSINESS TECHNICAL ACCOUNT						
1.	EARNED PREMIUMS, NET OF REINSURANCE						
	a) Gross premiums written			1	7,904,110,777		
	b) (-) Premiums ceded to reinsurers			2	363,325,245		
	c) Change in the gross amount of the premium provision			3	95,886,774		
	d) Change in reinsurers' share of the premium provision			4	6,538,982	5	7,451,437,740
2.	(+) INVESTMENT INCOME TRANSFERRED FROM THE NON-TECHNICAL ACCOUNT (ITEM III.6)					6	387,806,136
3.	OTHER TECHNICAL INCOME, NET OF REINSURANCE					7	63,186,810
4.	CHARGES RELATING TO CLAIMS, NET OF AMOUNTS RECOVERED AND REINSURANCE						
	a) Amounts paid						
	aa) Gross amount	8	5,443,603,986				
	bb) (-) reinsurers' share	9	405,936,130	10	5,037,667,856		
	b) Change in recoveries net of the reinsurers' share						
	aa) Gross amount	11	206,384,651				
	bb) (-) reinsurers' share	12	20,098,946	13	186,285,705		
	c) Change in claims provision						
	aa) Gross amount	14	(477,278,633)				
	bb) (-) reinsurers' share	15	(326,226,593)	16	(151,052,040)	17	4,700,330,111
5.	CHANGE IN OTHER TECHNICAL PROVISIONS, NET OF REINSURANCE					18	216,943
6.	REVERSALS AND PROFIT SHARING, NET OF REINSURANCE					19	1,988,376
7.	OPERATING EXPENSES:						
	a) Acquisition commissions			20	1,449,257,456		
	b) Other acquisition costs			21	250,734,481		
	c) Change in commissions and other acquisition costs to be amortised			22	(1,226,076)		
	d) Collection commissions			23	175,958,020		
	e) Other administrative expenses			24	425,226,643		
	f) (-) Commissions and profit sharing from reinsurers			25	92,872,752	26	2,209,529,924
8.	OTHER TECHNICAL CHARGES, NET OF REINSURANCE			.5		27	179,996,619
9.	CHANGE IN EQUALISATION PROVISIONS					28	9,664,978
10.	NON-LIFE BUSINESS TECHNICAL RESULT (Item III.1)					29	800,703,735

AMO	UNTS FOR THE PREVIOUS	YEAR
	111	
	112	
	113	
	114	115
		116
		117
118		
119	120	
121		
122	123	
124		
125	126	127
		128
		129
	130	
	131	
	132	
	133	
	134	
	135	136
		137
		138
		139

Income Statement

			AMO	UNTS FOR THE YEAF	l	
	II. LIFE BUSINESS TECHNICAL ACCOUNT					
1.	PREMIUMS FOR THE YEAR, NET OF REINSURANCE:					
	a) Gross premiums written		30	3,601,599,904		
	b) (-) Premiums ceded to reinsurers		31	8,526,643	32	3,593,073,261
2.	GAINS ON INVESTMENTS:					
	a) Gains arising from shares and holdings		33	109,429,094		
	(of which: from group companies and other investees		34	64,696,195)		
	b) Gains on other investments:					
	aa) from land and buildings	35 135,0	22			
	bb) from other investments	36 864,305,38	34 37	864,440,406		
	(of which: from group companies and other investees		38	19,478,387)		
	c) Reversals of value adjustments on investments		39	62,227,757		
	d) Gains on realisation of investments		40	94,145,275		
	(of which: from group companies and other investees		41)	42	1,130,242,532
3.	UNREALISED GAINS RELATING TO INVESTMENTS BENEFITING POLICYHOLDERS THAT					
	BEAR THE RISK AND INVESTMENTS ARISING FROM PENSION FUND MANAGEMENT				43	519,786,075
4.	OTHER TECHNICAL INCOME, NET OF REINSURANCE				44	61,822,044
5.	CHARGES RELATING TO CLAIMS, NET OF REINSURANCE					
	a) Amounts paid					
	aa) Gross amount	45 3,538,766,0	77			
	bb) (-) Reinsurers' share	46 2,047,9	14 47	3,536,718,163		
	b) Change in provision for amounts payable					
	aa) Gross amount	48 (17,643,10	9)			
	bb) (-) Reinsurers' share	49 (132,92	3) 50	(17,510,186)	51	3,519,207,977
6.	CHANGE IN MATHEMATICAL PROVISIONS AND OTHER TECHNICAL PROVISIONS, NET OF REINSURANCE					
	a) Mathematical provisions					
	aa) Gross amount	52 25,763,6	25			
	bb) (-) Reinsurers' share	53 (617,65	7) 54	26,381,282		
	b) Premium provision from supplementary insurance:					
	aa) Gross amount	55 (28,24	6)			
	bb) (-) Reinsurers' share	56	57	(28,246)		
	c) Other technical provisions					
	aa) Gross amount	58 (558,83	0)			
	bb) (-) Reinsurers' share	59	60	(558,830)		
	d) Technical provisions where the investment risk is borne by the policyholders and arising from pension fund management					
	aa) Gross amount	61 887,590,1	76			
	bb) (-) Reinsurers' share	62	63	887,590,176	64	913,384,382

AMO	OUNTS FOR THE PREVIOUS	YEAR
	140	
	141	142
L. G. aki aki G. ana anana si ana da khasisan akan	143	
(of which: from group companies and other investees	144	
145		
146	147	
(of which: from group companies and other investees	148	
	149	
	150	
(of which: from group companies and other investees	151	152
		153
		154
155		
156	157	
158		
159	160	161
162		
163	164	
165		
166	167	
100	,	
168		
169	170	
169	170	
171		
	172	174
172	173	174

Income Statement

	•	•	AMOU	NTS FOR THE YEAR		
7.	REVERSALS AND PROFIT SHARING, NET OF REINSURANCE				65	(361,878)
8.	OPERATING EXPENSES:					
	a) Acquisition commissions		66	53,533,517		
	b) Other acquisition costs		67	35,373,239		
	c) Change in commissions and other acquisition costs to be amortised		68	1,569,497		
	d) Collection commissions		69	5,103,580		
	e) Other administrative expenses		70	82,421,821		
	f) (-) Commissions and profit sharing from reinsurers		71	809,216	72	174,053,444
9.	ASSET AND FINANCIAL CHARGES:					
	a) Investment management expenses and interest expense		73	84,448,546		
	b) Value adjustments to investments		74	58,398,372		
	c) Losses on realisation of investments		75	46,207,801	76	189,054,719
10.	UNREALISED ASSET AND FINANCIAL CHARGES RELATING TO INVESTMENTS BENEFITTING POLICYHOLDERS THAT BEAR THE RISK AND INVESTMENTS ARISING FROM PENSION FUND MANAGEMENT				77	144,877,440
11.	OTHER TECHNICAL CHARGES, NET OF REINSURANCE				78	61,034,030
12.	(-) SHARE OF PROFITS ON INVESTMENTS TRANSFERRED TO NON-TECHNICAL ACCOUNT (item III.4)				79	98,916,566
13.	LIFE BUSINESS TECHNICAL RESULT (item III.2)				80	204,757,232
	III. NON-TECHNICAL ACCOUNT					
1.	NON-LIFE BUSINESS TECHNICAL RESULT (item l.10)				81	800,703,735
2.	LIFE BUSINESS TECHNICAL RESULT (item II.13)				82	204,757,232
3.	GAINS ON NON-LIFE BUSINESS INVESTMENTS:					
	a) Gains arising from shares and holdings		83	293,786,594		
	(of which: from group companies and other investees		84	247,052,299)		
	b) Gains on other investments:					
	aa) from land and buildings	85 37,117,724				
	bb) from other investments	86 469,560,447	87	506,678,171		
	(of which: from group companies and other investees		88	57,902,236)		
	c) Reversals of value adjustments on investments		89	73,955,901		
	d) Gains on realisation of investments		90	109,759,959		
	(of which: from group companies and other investees		91	361,747)	92	984,180,625


ΔΜ	OLINTS F	OR THE PREVIOUS	VFΔR	
Alti	00111311	OK THET KEVIOUS		
			175	
	_			
	176			
	177			
	178			
	179			
	180			
	181		182	
	183			
	184			
	185		186	
			187	
			188	
			189	
			190	
			190	
			191	
			192	
		420 400 FF0		
(of which, from group companies and other investers	193	429,499,559		
(of which: from group companies and other investees	194			
195 196 41,350,82	,	41 250 921		
196 41,350,82 (of which: from group companies and other investees		41,350,821		
(or writch: noingroup companies and other investees	198	J		
	199	1,576,291		
(of which from group approximately investigated	200	16,336,916		400.763.507
(of which: from group companies and other investees	201)	202	488,763,587


Income Statement

		-	AMOUNT	S FOR THE YEAR	}	
4.	(+) SHARE OF PROFITS ON INVESTMENTS TRANSFERRED FROM LIFE BUSINESS TECHNICAL ACCOUNT (item II.12)				93	98,916,566
5.	NON-LIFE BUSINESS ASSET AND FINANCIAL CHARGES:					
	a) Investment management expenses and interest expense		94	158,088,074		
	b) Value adjustments to investments		95	124,471,574		
	c) Losses on realisation of investments		96	84,839,524	97	367,399,172
6.	(-) SHARE OF PROFITS ON INVESTMENTS TRANSFERRED TO NON-LIFE BUSINESS TECHNICAL ACCOUNT (item I.2)				98	387,806,136
7.	OTHER INCOME				99	323,087,022
8.	OTHER CHARGES				100	647,665,094
9.	PROFIT (LOSS) FROM ORDINARY OPERATIONS				101	1,008,774,778
10.	EXTRAORDINARY INCOME				102	210,519,405
11.	EXTRAORDINARY EXPENSES				103	218,033,967
12.	PROFIT (LOSS) FROM EXTRAORDINARY OPERATIONS				104	(7,514,562)
13.	PRE-TAX PROFIT (LOSS)				105	1,001,260,216
14.	INCOME TAX FOR THE YEAR				106	225,268,999
15.	PROFIT (LOSS) FOR THE YEAR				107	775,991,217

AMOUNTS FOR	THE PREVIOUS	YEAR	
		203	
204	1,078,101		
205	131,713		
206	3,124,291	207	4,334,105
		208	
		209	40,447,541
		210	161,638,979
		211	363,238,044
		212	16,051,863
		213	13,848,943
		214	2,202,920
		215	365,440,964
		216	(12,379,088)
		217	377,820,052

The undersigned declare that these financial statements are	e truthful and comply with the records.	
Legal representatives of the Company (*)		
Legal representatives of the Company (*)		
The Chairman		
The Chairman	(sicile)	
The Chairman		
The Chairman Carlo Cimbri (*) For foreign companies, a signature of the general representative for Italy in the companies of the general representative for Italy in the companies of the general representative for Italy in the companies of the general representative for Italy in the companies of the general representative for Italy in the companies of the general representative for Italy in the companies of the general representative for Italy in the companies of the general representative for Italy in the companies of the general representative for Italy in the companies of the general representative for Italy in the general representat	(30%)	
Legal representatives of the Company (*) The Chairman Carlo Cimbri (*) For foreign companies, a signature of the general representative for Italy is (**) Specify the office of the party signing	(30%)	
The Chairman Carlo Cimbri (*) For foreign companies, a signature of the general representative for Italy in the companies of the general representative for Italy in the companies of the general representative for Italy in the companies of the general representative for Italy in the companies of the general representative for Italy in the companies of the general representative for Italy in the companies of the general representative for Italy in the companies of the general representative for Italy in the companies of the general representative for Italy in the companies of the general representative for Italy in the general representat	(30%)	





Introduction

The Company purpose is management of all insurance, reinsurance and capitalisation classes allowed by law.

The Company may also manage all forms of supplementary pensions (*previdenza complementare*) provided for under the applicable laws, as subsequently amended and supplemented, and establish, create and manage open pension funds and carry out any activity accessory or instrumental to the operation of such funds.

As extensively commented on in the Management Report, it should be noted that on 31 December 2024 the merger by incorporation (the "Merger") into the holding company Unipol Gruppo SpA (the "Merging Company") of UnipolSai Assicurazioni SpA ("UnipolSai"), as well as Unipol Finance Srl, UnipolPart I SpA and Unipol Investment SpA, companies wholly owned by Unipol Gruppo, which in turn held equity investments in UnipolSai (the "Intermediate Holding Companies"), became legally effective. As a result of the merger, the Merging Company took over all authorisations for the exercise of insurance and reinsurance activities previously held by UnipolSai and took on the name of Unipol Assicurazioni SpA ("Unipol Assicurazioni" or, for short, "Unipol").

The Merger became retroactively effective for accounting and tax purposes as of 1 January 2024. Therefore, the financial statements of Unipol Assicurazioni at 31 December 2024 incorporate:

- with reference to the statement of financial position, the effects of the merger caused with regard to the statement of financial position amounts at the date on which the Merger became effective for accounting purposes, as well as the additional changes that occurred during the year 2024;
- with reference to the income statement, the business trends of the companies participating in the Merger during the entire 2024 financial year and, therefore, the recognition of all costs/revenues and charges/income pertaining to the 2024 financial year, net of the elimination of any costs/revenues deriving from any relationships between the same companies.

The financial statements have been prepared in observance of current statutory rules and those specific for the insurance sector. More specifically, they have been drawn up in compliance with the provisions set forth under Title VIII of Italian Legislative Decree 209 of 7 September 2005 (Insurance Code), of Italian Legislative Decree 173 of 26 May 1997 and ISVAP Regulation no. 22 of 4 April 2008 (the "Regulation") as amended, and implementing the instructions issued on the subject by the Supervisory Authority. For whatever is not explicitly regulated by the regulations of the sector, please refer to the general rules regarding financial statements in the Civil Code and the accounting standards issued by the Italian Accounting Standards Setter (OIC).

The financial statements comprise the Statement of financial position, the Income statement and these Notes along with their annexes, prepared according to the statements laid out in accordance with the Regulation. They are accompanied by the Statement of cash flows prepared in free form.

It is also accompanied by the Management Report.

The Statement of financial position and the Income statement are drawn up in Euro, without decimals, whilst amounts indicated in the Notes to the financial statements and the other tables are expressed in €k, unless otherwise indicated. In order to supplement the disclosures provided in the aforementioned mandatory statements, the reclassification tables of the statement of financial position and income statement, as well as the statement of changes in shareholders' equity, are annexed.

The layout of the financial statements offers a comparison with the figures of the previous year. Where necessary, in the event of a change to the accounting standards, measurement or classification criteria, the comparative data are restated and reclassified in order to provide homogeneous and consistent information.

In this regard, at 31 December 2023, in consideration of the different activity carried out until that date, the Merging Company was required to prepare the financial statements in compliance with the provisions of the Italian Civil Code and the national accounting standards approved by the Italian Accounting Standards Setter applicable by companies in general.

For comparative purposes, the values of the 2023 financial statements of the Merging Company have been appropriately reclassified and shown, in the column referring to the previous year, according to the financial statement items of the insurance companies.

Considering that the comparative analysis of the economic and financial data is considerably impacted by the effects of the Merger, to facilitate the reading of such data, where deemed appropriate, the Notes to the Financial Statements include:

 for separate statement of financial position items, the recognition of the effects of the Merger and other post-Merger changes; for the income statement items, the comparison with the 2023 financial statement figure of the Merging Company, and with the 2023 Aggregated figure, calculated on the basis of the aggregation of the 2023 figures of the companies participating in the Merger, adjusted for the elimination of costs/revenue arising from any transactions that took place between the same companies.

For additional information on the effects of the Merger, please also refer to the Management Report under the paragraph "Comparative analysis of figures with the previous year".

The measurement criteria were adopted on the basis of going concern assumptions, in application of the rules of accrual, materiality and significance of the accounting data.

No changes were made to the measurement criteria previously applied by the Merging Company and the other companies participating in the Merger, which were already uniform where the prerequisites were met.

No significant events occurred after year end that could affect the financial statement results.

The Unipol administrative bodies and the manager in charge of financial reporting have provided the statement on the financial statements pursuant to Art. 81-ter, Consob Regulation 11971 of 14 May 1999, as amended.

The financial statements of Unipol Assicurazioni are audited by the independent auditors EY SpA, which has been appointed to audit the financial statements of the Company for the 2021-2029 period.

Accounting effects of the Merger

The Merger, which, as already mentioned, became retroactively effective for accounting purposes as of 1 January 2024, was carried out with continuity of accounting and tax values, acquiring all statement of financial position items of the merged companies as set forth in the respective financial statements at 31 December 2023 and recognising the following merger adjustments:

- cancellation of the value of the equity investments held by the Merging Company in the Intermediate Holding Companies (totalling €1,474,574,224) as a balancing entry to the shareholders' equity items of the merged companies, with the emergence of a merger surplus for a total of €409,604,706 recognised as an increase in Other reserves in the shareholders' equity of the Merging Company;
- cancellation of the value of the equity investment held by the Merging Company in UnipolSai (totalling €7,757,394,861, as restated following the effects of the public tender offer and the additional purchases made in 2024 as part of the Merger), with the emergence of a deficit equal to €1,440,092,166, allocated entirely to goodwill as the conditions set forth in Art. 2426 of the Italian Civil Code were met;
- elimination of dividends received from companies participating in the Merger and other reciprocal receivable/payable items;
- restatement of the book value of the Unipol shares held by the merged entity UnipolSai to increase the negative reserve for treasury shares in the portfolio for €2,861,411;
- replenishment in application of Art. 172, par. 5, Italian Presidential Decree 917/1986 of the revaluation reserve pursuant to Art. 15 of Decree Law 185/2008, previously held by UnipolSai for €96,559,196, among the items of Shareholders' equity and through the use of Other reserves.

In compliance with the reference accounting standards, the goodwill recognised in relation to the merger of UnipolSai will be amortised over a period of twenty years, starting from the 2024 financial year, in consideration of the ability of the business of the merged entity UnipolSai to generate positive economic results over time, taking into account its strong and stable competitive positioning in the reference market.

As a result of the Merger, there was therefore a net increase in the shareholders' equity of the Merging Company of €406,743,295.

As already described in the introduction, the statement of financial position values set forth in the 2023 financial statements of the Merging Company were preliminarily restated according to the financial statement items of the insurance companies and, for comparative purposes only, the income statement items were also reclassified, with no impact on the result for the year 2023 or on shareholders' equity at 31 December 2023.

The tables below show the reconciliation between the items of the 2023 financial statements approved by Unipol Gruppo and the items of the financial statements pursuant to ISVAP Regulation 22/2008.

Statement of Financial Position

ASSETS

An	nounts in €k									
			SETS	μL	D		ICIAL	1		
			NTANGIBLEASSETS	PROPERTY, PLANT AND EQUIPMENT	FINANCIAL FIXED ASSETS	ES	FINANCIAL	SASH AND CASH	ACCRUALS AND DEFERRALS	
			VGIBI		ACIAL TS	ECEIVABLES	CURRENT	SASH AND CAS	UALS	_
AS	SETS		MA	PROP AND E	FINA	EG EG	CURR	SASH	ACCR DEFE	FOTAL
A.	Subscribed capital, unpaid	1								
В.	Intangible assets									
	Acquisition expenses to be amortised	2								
	2. Other assets	3	103							103
	Total	4	103							103
C.	Investments									
	I - Land and buildings	5								
	II - Investments in group companies and other investees									
	1. Shares and holdings	6			7,543,121		1,136			7,544,256
	2. Bonds	7			3,000					3,000
	3. Loans	8			450,000					450,000
	Total investments in group companies and other									
	investees	9			7,996,121		1,136			7,997,256
	III - Other financial investments									
	1. Shares and holdings	10								
	2. Mutual investment fund units	11			277.500		77.2.42			45.4.000
	3. Bonds and other fixed-yield securities	12			377,566		77,243			454,809
	4. Loans	13								
	5. Other Total other financial investments	14			277.566		77.242			454.900
		15			377,566		77,243			454,809
	IV - Deposits with ceding companies Total	16								
D.	Investments benefiting life business policyholders	17								
	that bear the risk and investments arising from									
	pension funds management									
	lem:lem:lemma:l									
	funds and market indices	18								
	II - Investments arising from pension fund management	19								
_	Total	20								
<u>D.</u>	bis Technical Provisions - reinsurers' share									
	I - Non-life business technical provisions	21								
	II - Life business technical provisions (excl. technical									
	provisions under point III) III - Life business technical provisions where the	22								
	investment risk is borne by policyholders and									
	provisions arising from pension fund management	23								
	Total	24								
<u>E.</u>	Receivables									
	I - Receivables relating to direct insurance business	25								
	II - Receivables relating to reinsurance business	26								
	III - Other receivables	27				300,120				300,120
	Total	28				300,120				300,120
<u>F.</u>	Other assets									
	I - Property, plant and equipment and inventories	29		506						506
	II - Cash and cash equivalents	30						822,221		822,221
	IV - Other assets	31				225,696				225,696
	Total	32		506		225,696		822,221		1,048,423
G.	Accruals and deferrals	33			17,821		1,162		11,300	30,283
	TOTAL ASSETS - UNIPOL ASSICURAZIONI	34	103	506	8,391,508	525,816	79,540	822,221	11,300	9,830,995
	item transferred from liabilities to be deducted	35				_			(10,833)	(10,833)
	TOTAL ASSETS - UNIPOL GRUPPO	36	103	506	8,391,508	525,816	79,540	822,221	467	9,820,162

Statement of Financial Position

LIABILITIES AND SHAREHOLDERS' EQUITY

An	nounts in €k						
			SHAREHOLDERS' EQUITY	PROVISIONS FOR RISKS AND CHARGES	POST- EMPLOYMENT BENEFITS	AYABLES	AL.
LIA	BILITIES		SHAREH EQUITY	PRO FOR CHA	POST EMPL BENE	PAY.	TOTAL
A.	Shareholders' equity						
	I - Subscribed capital or equivalent reserve	35	3,365,292				3,365,292
	II - Share premium reserve	36	1,345,677				1,345,677
	III - Legal reserve	37	673,058				673,058
	IV - Other equity reserves	38	416,468				416,468
	V - Retained profit (loss)	39					
	VI - Profit (loss) for the year	40	377,820				377,820
	VII - Negative reserve for treasury shares	41	(1,438)				(1,438)
	Total	42	6,177				6,176,877
_	Subordinated liabilities	43					
<u>C</u> .	Technical provisions						
	I - Non-Life business						
	1. Premium provision	44					
	2. Claims provision	45					
	3. Sundry technical provisions	46					
	4. Equalisation provisions	47					
	Total non-life technical provisions	48					
_	II - Life business						
_	1. Mathematical provisions	49					
	2. Provision for amounts payable	50					
_	3. Sundry technical provisions	51					
	Total life business technical provisions	52					
_	Total	53					
D.	Technical provisions where the investment risk is borne by policyholders and investments arising from pension fund management						
	I - Provisions relating to contracts connected to investments fund and market indices	54					_
	II - Provisions arising from pension fund management	55					
	Total	56					
E.	Provisions for risks and charges	57		6,615			6,615
<u>F.</u>	Deposits received from reinsurers	58					
G.	Payables and other liabilities						
	I - Payables arising from direct insurance business	59					
	II - Payables arising from reinsurance business	60					
	III - Bond loans	61				2,402,000	2,402,000
	IV - Payables to banks and financial institutions	62					
	V - Sundry payables and loans	63				1,187,064	1,187,064
	VI - Post-employment benefits	64			44		44
	VII - Other liabilities	65				22,010	22,010
	Total	66			44	3,611,074	3,611,118
<u>H.</u>	Accruals and deferrals	67				36,384	36,384
	TOTAL LIABILITIES AND SHAREHOLDERS' EQUITY-	_	c	6.61-		2647450	0.000.00=
_	UNIPOL ASSICURAZIONI	68	6,177	6,615	44	3,647,458	9,830,995
	item transferred to assets to be deducted TOTAL LIABILITIES AND SHAREHOLDERS' EQUITY-	69				(10,833)	(10,833)
	UNIPOL GRUPPO	70	6,177	6,615	44	3,636,625	9,820,162

Income Statement

Amounts in €k

Am	ounts in €k						
		A) VALUE OF PRODUCTION	B) COSTS OF PRODUCTION	C) FINANCIAL INCOME AND CHARGES	D) VALUE ADJUSTMENTS TO FINANCIAL ASSETS	TAXES	TOTAL
	I. NON-LIFE BUSINESS TECHNICAL ACCOUNT						
	II. LIFE BUSINESS TECHNICAL ACCOUNT						
	III. CONTO NON TECNICO						
1.	Non-Life business technical result (item I. 10)						
2.	Life business technical result (item II. 13)						
3.	Gains on Non-Life business investments						
	a) Gains arising from investments			470,850			470,850
	b) Reversals of value adjustments on investments						
	c) Gains on realisation of investments			16,337	1,576		17,913
	Total			487,187	1,576		488,764
4.	(+) Share of profits on investments transferred from the Life business technical account (item II. 12)						
5.	Non-Life business asset and financial charges						
	a) Investment management expenses and interest expense		537	541			1,078
	b) Value adjustments on investments			3,124	132		3,256
	c) Losses on realisation of investments						
	Total		537	3,665	132		4,334
6.	(-) Share of profits on investments transferred to the Non-Life business technical account (item I. 2)						
7.	Other income	16,934		23,513			40,448
8.	Other charges		45,713	115,926			161,639
9.	Profit (loss) from ordinary operations	16,934	(46,250)	391,109	1,445		363,238
10.	Extraordinary income	2,192		2,088		11,772	16,052
11.	Extraordinary expenses		623	13,198		27	13,849
12.	Profit (loss) from extraordinary operations	2,192	(623)	(11,111)		11,745	2,203
13.	Pre-tax profit (loss)	19,126	(46,873)	379,998	1,445	11,745	365,441
14.	Income tax on profit (loss) for the year					(12,379)	(12,379)
15.	Profit (loss) for the period	19,126	(46,873)	379,998	1,445	24,124	377,820

Considering that Unipol Assicurazioni, like UnipolSai, carries out insurance activities in both the Non-Life and Life businesses, the statement of financial position items of the Merging Company and all merged entities were allocated to the two separate sectors, Non-Life and Life, according to the following criteria:

- with reference to the Merging Company, all statement of financial position items were attributed to the Non-Life business with the exception of the following specifically assigned to the Life business:
 - a portion of the value of the UnipolSai equity investment in order to break down the merger deficit between the segments in a similar proportion to the breakdown of goodwill shown in the consolidated financial statements;
 - a portion, corresponding to a nominal value of €200m, of the senior bond issued by Unipol Gruppo maturing in September 2030;
 - a portion of shareholders' equity totalling €2,199,027,078.87, broken down as follows: Share capital €841,323,102.01; Share premium reserve €981,205,318.48; Legal reserve €168,264,620.40; Other reserves €208,234,037.98;
- with reference to the Intermediate Holding Companies, all statement of financial position items were attributed to the Non-Life segment;
- lastly, with reference to UnipolSai, the original allocation to the Non-Life and Life segments as shown in the financial statements of UnipolSai at 31 December 2023 was maintained.

The distribution of income statement items between the Non-Life and Life segments is consistent with the distribution of the statement of financial position items described above.

With reference to the reclassification of income statement items, the costs/revenues and charges/income of the Merging Company and the Intermediate Holding Companies were allocated to the non-technical account, as they in fact did not contribute to the exercise of insurance activities in the course of 2024, since they concerned for the most part the items Other charges and Other income. Exceptions are income from investments, charges on senior loans issued and taxes for the year and previous years, for which the insurance income statement requires the recognition of specific items by nature and on an economic basis and in any event outside the technical account.

EU ESEF Regulation - Financial statements in the single electronic reporting format

The "Transparency Directive" (2004/109/EC) requires listed companies to publish their annual financial report in the "single electronic reporting format". To this end, Regulation (EU) 2019/815 of 2018 (the "ESEF Regulation"), as supplemented by national regulations, imposed the obligation of drafting such reporting in XHTML format starting from 2021, also marking up certain information in the consolidated financial statements using XBRL specifications. In particular, the consolidated financial statements contain the mark-up of numerical data contained in the Statement of financial position, Income statement and Comprehensive income statement, Statement of changes in shareholders' equity and Statement of cash flows, as well as the information elements identified in Annex II of the regulation if these are reported in the explanatory notes.

Part A: Measurement criteria

The accounting policies and the most significant criteria used in drawing up the financial statements are set out below.

Intangible assets

Intangible assets of a long-lasting nature are recorded at purchase or production cost.

The accessory charges are also included in the purchase cost while the production cost comprises all costs directly chargeable to the single assets. They are amortised from the time they become available for use, or when they in any case generate economic benefits.

Acquisition commissions to be amortised

The acquisition commissions on Non-Life long-term contracts are capitalised and amortised on a straight-line basis over three years. For the Life business, the commissions are amortised up to their respective loading, based on the duration of the contract, for a period no longer than ten years.

All other charges pertaining to acquisition of the contracts and their management are reflected in the income statement of the year when they are incurred.

Start-up and expansion costs

Expense incurred if the company is set up or for amendments to the By-Laws is recorded in this item.

Charges regarding capital increases are amortised in a maximum period of five years, starting from the year when the capital increase takes effect, taking into account their future utility and their presumed useful life.

Goodwill

The goodwill acquired against payment is recorded under assets at cost, since it is included in the amount paid for the acquisition, and it is amortised on the basis of the useful life over a maximum period not longer than 20 years.

Other long-term costs

Long-term costs comprise those incurred for company reorganisation projects and increasing costs on leased real

These costs are amortised in a period ranging from two to ten years in consideration of their functionality and presumed useful life. For projects under development, amortisation is suspended until the year in which they are first used

Costs for purchases of portfolio regarding the Life business are amortised on a straight-line basis, in consideration of the average residual life of the contracts involved.

Trademarks are amortised in ten years.

Other long-term costs are amortised over their estimated useful lives.

Investments

Land and buildings

Properties are classified as fixed assets.

The costs of improvements and conversions are capitalised if they result in an increase in the useful life of the assets and of their profitability.

Properties used in operations for use by the company or leased to third parties are depreciated with a 3% constant rate. The land, including the portions of land regarding the buildings, is accounted for separately and is not depreciated. The properties not used for corporate business but instead as residential property are also depreciated, unless the constant maintenance carried out to prolong their use over time and retain their value justifies not depreciating them. Assets that suffer impairment losses are written down.

The market value of the properties is given by an expert's analytical assessment for each real estate portion, unit or complex made by an independent external entity. Both the estimate reports and the external entity meet the requirement set forth in ISVAP Regulation no. 22 of 4 April 2008 and subsequent integrations or amendments (Art. 16 to 20).

Investments in group companies and other investees

These are mainly represented by long-term commitments such as controlling interests, interests in affiliates and in other companies.

The investments concerned are recognised at purchase or subscription cost or at a value below cost if, on the basis of the financial position of the companies invested in, the investments show evidence of impairment.

The shares of parent companies held to serve executive personnel incentive plans based on financial instruments are recognised in the short-term portfolio and valued at the lower of cost and market value.

Other financial investments

All long-term and short-term debt and equity instruments falling within the Company's portfolio are assigned based on the classification criteria established in a special framework resolution passed by the Board of Directors. In particular, the following types of assets are classified amongst long-term investments:

a) investments in financial instruments (debt and equity instruments) under item C.II (Investments in group companies and other investees) of the Assets accounts of the Statement of Financial Position pursuant to Italian Legislative Decree 173/1997 if considered strategic with particular reference to the medium to long-term development objectives;

for the Life business

- b) the investments in financial instruments under item C.III (Bonds issued by holding companies, subsidiaries, associates, affiliates and other companies) of the Assets accounts of the Statement of Financial Position pursuant to Italian Legislative Decree 173/1997 for the part intended to hedge provisions for types of defined benefit policies as they are characterised by maximum correlation with commitments undertaken;
- the investments in bonds and other fixed-yield securities under item C.III.3 (Bonds and other fixed-yield securities)
 of the Assets accounts of the Statement of Financial Position pursuant to Italian Legislative Decree 173/1997
 other than those indicated in point b) if consistent with the time horizon and level of the benefit guaranteed to the
 policyholders;
- d) the investments in equity instruments and the like under items C.III.1 (Shares and holdings) of the Assets accounts of the Statement of Financial Position pursuant to Italian Legislative Decree 173/1997 and C.III.2 (Mutual investment fund units) of the Assets accounts of the Statement of Financial Position pursuant to Italian Legislative Decree 173/1997 if their aptitude to form a long-term investment proves evident and, in any case, they must be residual in nature with respect to the sum total of the portfolio of a long-lasting nature.

3

The investments described in point c) and point d) must not in any case exceed the maximum limit of 70% of the total items C.III.1, C.III.2 and C.III.3 of the Assets accounts of the Statement of Financial Position pursuant to Legislative Decree 173/1997 (the limit excludes, both in numerator and denominator, the investments under item C.III of the Assets accounts of the Statement of Financial Position pursuant to Italian Legislative Decree 173/1997 of the afore-mentioned point b)).

It is specified that the investments in financial instruments under item D (Investments benefiting Life business policyholders that bear the risk and investments arising from pension fund management) of the Assets accounts of the Statement of Financial Position pursuant to Italian Legislative Decree 173/1997 must always be assigned to the "investments with short-term use" compartment for consistency with the current value measurement criterion applied to them, even if they have the characteristics for falling under "investments with long-term use".

for the Non-Life business

- e) the investments in bonds and other fixed-yield securities under item C.III.3 (Bonds and other fixed-yield securities) of the Assets accounts of the Statement of Financial Position pursuant to Italian Legislative Decree 173/1997 with long-term investment aims as they are functional for the insurance business;
- f) the investments in equity instruments and the like under items C.III.1 (Shares and holdings) of the Assets accounts of the Statement of Financial Position pursuant to Italian Legislative Decree 173/1997 and C.III.2 (Mutual investment fund units) of the Assets accounts of the Statement of Financial Position pursuant to Italian Legislative Decree 173/1997 if their aptitude to form a long-term investment proves evident and, in any case, they must be residual in nature with respect to the sum total of the portfolio of a long-lasting nature.

The investments described in point e) and point f) must not in any case exceed the maximum limit of 60% of the total items C.III.1, C.III.2 and C.III.3 of the Assets accounts of the Statement of Financial Position pursuant to Italian Legislative Decree 173/1997.

Without prejudice to the above, the measurement criteria of the other financial investments are explained hereunder.

Shares and mutual fund units

Shares classified as current assets and mutual investment fund units are recognised at the lower of average purchase cost and market value, which for listed securities is the average price recorded in the last month of the year and for unlisted securities a prudent estimated realisable value.

The shares and mutual fund units classified as durable goods are kept at the purchase cost, if necessary adjusted by the write-downs due to impairment considered long-term.

Bonds and other fixed-yield securities

The securities held long term among the Company's assets are measured at the average purchase or subscription cost, adjusted or integrated by an amount equal to the accrued portion for the year of the negative or positive difference between the repayment value and the purchase price, with separate recognition of the portion for the year relating to any issue spreads. Write-downs are made only in the event of confirmed impairment. For implied rate securities (zero coupon bonds, etc.) the capital adjustment already accrued during the year is taken into account.

Securities used for current commitments are aligned to the lower between the average cost, increased or adjusted for issue spreads accrued, and the market cost (for listed securities) formed from the arithmetic mean of prices recorded in December and (for unlisted securities) from the estimated realisable value at the end of the year, determined on the current value of securities traded on regulated markets and with similar characteristics.

Write-downs in previous years are not maintained if the reasons giving rise to such write-downs should no longer apply.

Loans

They are recognised at their estimated realisable value.

Financial derivatives

Financial derivatives, as defined by ISVAP Regulation no. 36 of 31 January 2011 and subsequent amendments, are used only for hedging purposes, to reduce the risk profile of the assets/liabilities hedged, i.e. to optimise their risk/return profile.

The derivative contracts in force at the end of the period are measured according to the "principle of valuation consistency". Specifically, the unrealised capital losses or gains are charged to the income statement consistently with the corresponding unrealised capital losses and gains calculated on the assets and liabilities hedged.

According to the provisions of Art. 2427-bis of the Civil Code, the fair value of the derivative is indicated for transactions existing at the close of the year.

This value represents the amount at which an asset can be exchanged (or a liability paid off) in a free transaction between aware and independent parties.

For those financial instruments for which there is an active market, the fair value coincides with the market value, while the fair value for instruments for which there is no active market is determined based on the current value of a similar instrument or by using generally accepted valuation models and techniques.

Premiums collected or paid for options on securities, shares, currencies or interest rates in place at year end are respectively recognised in items G.VI "Sundry loans and other financial payables" and C.III.7 "Sundry financial investments".

On expiry of the option:

- if exercised, the premium is recorded as an adjustment to the purchase or sale price of the underlying asset;
- if abandoned, the premium is recognised under "Gains/losses on realisation of investments".

Gains on securities

The interest income accrued is recognised to the income statement according to the accruals principle, as is the difference accrued between the repayment value and the price of issuing bonds and similar securities. The difference between the repayment value and the carrying amount of the accrued difference is considered for the securities constituting fixed assets.

The dividends are recognised in the year in which their distribution is resolved.

The gains and losses arising from the trading of fixed-yield securities and shares are recognised to the income statement according to the actual date of redemption.

Deposits with ceding companies

The item includes the deposits set up with ceding companies in connection with risks underwritten in reinsurance, and are recorded at nominal value.

Investments benefiting Life business policyholders that bear the risk and investments arising from pension fund management

These are recorded at current value, pursuant to the provisions of Art. 17, paragraph 2 of Italian Legislative Decree 173/97, particularly:

- a) for listed investments, it is the value of the last trading day of the year;
- b) for the investments traded in unregulated markets, it is an estimate of their realisable value on the same date;
- c) for the other assets and liabilities and the cash and cash equivalents, it is usually their nominal value.

Receivables

They are recognised at their estimated realisable value.

In particular:

3

- receivables from policyholders for premiums of the year and of previous years represent the receivables accrued, but not yet collected at year end. The specially set up bad debt provision takes into account the possible future loss calculated based on experience and on final data of the year in progress;
- receivables from intermediaries include the receivable from agents, brokers and other intermediaries, in
 addition to the receivables for reimbursements paid to preceding agents. They are directly adjusted by way
 of write-offs for final losses and write-downs for assumed non-collection, done by allocating the amount
 resulting from the analytical verification of the single positions to a special provision;
- receivables from companies are the year-end balances adjusted by a special provision for any write-downs resulting from the checks made on the single positions of doubtful collection;
- receivables from third parties and policyholders for amounts to be collected are made up of recoveries to carry out in connection with the claims for which payment of the indemnity has been made. These receivables are considered collectable based on a prudent valuation;
- receivables relating to reinsurance business with companies include all receivables deemed collectable and
 are consequently adjusted by a special bad debt provision calculated based on the checks on the single
 positions;
- other receivables include all receivables that do not fall under the above-mentioned items and, if the relative
 requirements are met, are adjusted by a special provision for depreciation determined on the basis of the
 assumed collectability. As recommended by IVASS application clarification of 23 March 2021, this item
 includes tax credits relating to tax subsidies (such as the *ecobonus* and the *sismabonus*) acquired from third
 parties (direct beneficiaries or previous purchasers) and recoverable by offsetting future payments
 according to methods and timing established in the reference regulation.

Other assets

Furniture, office machinery, plant and movables recorded in public registers

The assets falling under fixed assets are stated in the financial statements at purchase cost or at transfer values and are amortised based on their estimated useful life.

Subordinated liabilities

The loans issued that fall within this category are recognised at their nominal value.

Accruals and deferrals

Accruals and deferrals are calculated on an accrual basis.

Non-Life business technical provisions

Premium provision

The **premium provision** in the Italian direct portfolio broken down into its components is determined by applying Articles 37 and 37-bis of Italian Legislative Decree 209/2005 and in compliance with the provisions and valuation methods provided for by Annex no. 15 to ISVAP Regulation no. 22 of 4 April 2008 (former ISVAP Regulation no. 16 of 4 March 2008 as amended):

a) the provision for unearned premiums is calculated using, for the classes concerned, the analytical method "pro rata temporis" provided for by paragraph 5 of the mentioned annex 15, of the above-mentioned Regulation, except for the risks in the Credit class for contracts executed or renewed by 31 December 1991, for which the calculation criteria provided for in Annex 15-bis of the Regulation no. 22 and subsequent integrations and amendments apply;

- b) the provision for unexpired risks, connected with the technical performance and intended to cover the part of risk falling within the period after year end, consists in accordance with the simplified method laid down in paragraph 6 of the aforesaid Regulation of the classes where valuation of the total amount of the reimbursements and relevant costs arising from insurance contracts concluded before the year ended exceeds that of the provision for unearned premiums and of the premium instalments that will become due after that date in connection with the same contracts; for unearned premiums for unearned premiums;
- c) the provisions in addition to the provision for unearned premiums, connected with the special nature and characteristics of some risks (damages caused by hail and other natural disasters: damages caused by earthquake, seaquake, volcanic eruption and associated phenomena; damages caused by nuclear energy and risks included in the Bonds business) are determined based on the provisions given in the mentioned Annex 15 paragraphs 9 to 20.

The **provision for profit sharing and reversals** in the health business is calculated in respect of amounts to pay to the policyholders for contracts containing the profit participation or reversals clause.

The reinsurers' share of the premium provisions is calculated by applying to the premiums ceded the same criteria as those used for calculating the premium for direct insurance business provision.

Other technical provisions

The item includes the ageing provisions of the health class, intended to cover the deterioration of the risk as the age of the policyholders rises, calculated on the basis of the flat-rate method provided for by Art. 44, paragraph 3 of Annex no. 15 of ISVAP Regulation no. 22 of 4 April 2008 as amended, to the extent of 10% of the gross premiums written of the year pertaining to contracts having the characteristics given under paragraph 43/1 of the annex.

Equalisation provisions

The equalisation provisions allocated to equalise fluctuations in the rate of claims of future years or to cover particular risks such as credit risk, risk of natural disasters or damages caused by nuclear energy are calculated according to the provisions in ministerial decree no. 705 of 19 November 1996 as defined in paragraph 50 of annex 15 to ISVAP Regulation no. 22 of 4 April 2008.

Claims provision

The direct claims provision is ascertained analytically by estimating the presumed cost of all the claims outstanding at the end of the year and on the basis of prudent technical valuations carried out with reference to objective elements, in order to ensure that the total amount set aside is enough to meet the claims to be settled and the relative direct expenses and settlement expenses.

In particular, the provisions for claims reported are estimated using the inventory method and the adjusters' estimates are also combined, where application conditions are satisfied, with the results of statistical methods such as the Chain Ladder, the Bornhuetter Ferguson and the ACPC (Average Cost Per Claim) and with valuations based on the average costs for the year (for similar groups covering a sufficiently large number of claims).

These methods were applied after consistency of the underlying data had been verified using the model assumptions.

The Chain Ladder method is applied to the "paid" and "loading" factors. The method is based on historical analysis of the factors that affect the trend in claims. The selection of these factors is based on the figures for the accumulated amounts paid out, which produces an estimate of the final cost per year of occurrence if the claims for that year have not been paid in full.

3

The Chain Ladder method is suitable for sectors in which the figures are stable and is therefore not suitable in cases in which there are no significantly stable previous periods and in cases of significant changes in the settlement rate. The Bornhuetter Ferguson method uses a combination of a benchmark, or estimates of the ratio of losses to 'a priori' premium and an estimate based on claims incurred (Chain Ladder). The two estimates are combined using a formula that gives greater weight to experience. This technique is used in situations in which the figures are not suitable for making projections (recent years and new classes of risk).

The ACPC method is based on a projection of the number of claims to be paid and the respective average costs. This method is based on three fundamental assumptions: settlement rate, basic average costs and exogenous and endogenous inflation.

These methods extrapolate the final cost according to the year in which the claim is incurred and according to similar groups of risk on the basis of the trends in claims recognised in the past. When there was reason for deeming the trends recognised to be invalid some of the factors were modified and the projection adapted to fit the available information.

Some examples of what affects the trends could be:

- changes in the claims handling procedures involving different approaches to settlement/reserving;
- market trends showing increases higher than inflation (may be linked to the economic situation or to political, legal or social developments);
- random fluctuations including the impact of "major" claims.

Claims incurred but not yet reported are estimated on the basis of the historical trends within the company, with the number and the average costs of the claims being estimated separately.

The reinsurers' share of the claims provision reflects the sums recovered from them to meet the reserves, the amounts being laid down in the individual policies or in the contracts.

Life business technical provisions

The amount recognised is calculated in accordance with Art. 23-bis and with Annex 14 and 14-bis to ISVAP Regulation no. 22 of 4 April 2008, as amended by IVASS Measure no. 53 of 6 December 2016. The technical provisions are broken down as follows:

1. Mathematical Provisions:

The mathematical provision for direct insurance is calculated analytically for each contract on the basis of pure premiums, with no deductions for policy acquisition costs to be amortised, and by reference to the actuarial assumptions (technical interest rates, demographic models of death or disability) used to calculate the premiums on existing contracts, in accordance with paragraphs 11, 12, 13, 14, 15, 16 and 19 of Annex no. 14 of ISVAP Regulation no. 22/2008. The mathematical provision includes the portion of pure premiums related to the premiums accrued during the year. It also includes all the revaluations made under the terms of the policy and is never less than the surrender value.

2. Additional Provisions:

- Additional provision for demographic risk: in this regard, it was decided to add to the provisions to be set up
 to cover commitments undertaken with the policyholders, in compliance with Paragraph 36, Annex 14 of
 ISVAP Regulation no. 22/2008 after having verified a variance between the demographic bases used to
 calculate the principals forming the annuities and table A62 prepared by ANIA.
- Additional provision to cover the possible variance between the expected rates of return on the assets held as a hedge against the technical provisions and commitments by way of levels of financial guarantees and adjustments made to the benefits provided under the policies, in compliance with paragraph 22 of Annex no. 14 to ISVAP Regulation no. 22/2008.

- Additional provision covering the time offset between the period in which the return to be paid contractually
 was accrued and the time when it is actually paid to the policyholder, in compliance with paragraph 23 of
 Annex no. 14 to ISVAP Regulation no. 22/2008.
- The additional provision set up to fund guaranteed benefits on maturity or when certain events occur (as laid down in Art. 2, paragraph 1, of Italian Legislative Decree 209 of 7/9/2005), in compliance with paragraph 41 of Annex no. 14 to ISVAP Regulation no. 22/2008.

3. Provision for amounts payable:

The provision for amounts payable is determined according to the criteria laid down in Art. 23-bis, paragraph 5, of ISVAP Regulation no. 22/2008 and it includes the total amount needed to cover payment of benefits that have fallen due but not so far been paid, surrendered policies and claims not yet paid.

4. Technical provisions for supplementary insurance:

The Technical provisions of supplementary insurance were calculated on the basis of gross premiums according to the *pro-rata temporis* method, in compliance with the provisions of paragraph 18 of Annex no. 14 to ISVAP Regulation no. 22/2008.

5. Provision for profit sharing and reversals:

The Provision for profit sharing and reversals includes the amounts to be attributed to the policyholders or to the beneficiaries of the contracts by way of technical profit sharing and premium reversal, provided that such amounts were not attributed to the policyholders, in accordance with paragraph 6 of Article 23-bis of ISVAP Regulation no. 22/2008.

6. Other Technical Provisions:

Other technical provisions entirely consist of amounts set aside for future operating expenses and are calculated on the basis of the provisions of paragraphs 17 and 20 of Annex no. 14 of ISVAP Regulation no. 22/2008.

For all the other methodological aspects regarding calculation of the technical provisions, including the additional provisions, please refer to the Actuarial function.

Technical provisions where the investment risk is borne by policyholders and provisions arising from pension fund management

According to the provisions of paragraph 39 of Annex no. 14 to ISVAP Regulation no. 22/2008, for Unit-Linked policies and class VI contracts pursuant to Art. 2, paragraph 1, of Italian Legislative Decree 209/2005, the mathematical provisions were calculated on the basis of the number and value of the shares of the respective investment lines in effect on the measurement date, i.e. at the market value of the corresponding covering assets.

For Index Linked insurance (per Art. 41, paragraph 2, of Italian Legislative Decree 209/2005), the mathematical provision was calculated by duly taking into account the provisions of paragraph 40 of Annex no. 14 to ISVAP Regulation no. 22/2008.

Provisions for risks and charges

These include the allocations deemed most suitable for liabilities temporary in nature, of certain or probable existence whose amount or contingency date cannot be determined at year end.

They do not include the provisions used to correct values of asset items. In particular:

- the income tax provisions include the tax expenses allocated for items that will be taxed in subsequent years;
- the other provisions include the foreseeable expenses of various types and those deriving from the dispute in progress, analytically measured for the single positions.

Income tax for the year

Income tax for the year is calculated according to current tax regulations and recognised among costs for the year. These comprise charges/income for:

- current tax for the year;
- tax from previous years, the amount of which has changed at the initiative of the taxpayer or the Tax Administration, or due to the closure of disputes;
- deferred tax assets and liabilities arising during the year and usable in future years;
- the portion for the year of deferred tax assets and liabilities generated in previous years.
- the expense, if any, for substitute tax of the income tax related to special cases.

Deferred tax assets and liabilities, calculated on the temporary differences between profit (loss) for the year and taxable income, arisen or deducted during the year, are recognised as affecting deferred tax assets and the provision for deferred taxes, respectively. Deferred tax assets and liabilities are calculated on the basis of the tax rates set by current tax regulations and applicable to future years in which all or part of the temporary differences that underly them are expected to be reabsorbed.

Deferred tax assets are recognised only if it is reasonably certain that they will be recovered in future years. Deferred tax liabilities are always recognised.

The disclosure pursuant to Art. 2427, paragraph 1, letter 14 of the Civil Code, together with the statement of reconciliation between theoretical and effective tax charges, is provided in section 21 - Information on the non-technical account.

Pursuant to Art. 117 et seq. of Italian Presidential Decree 917/1986 and Italian Ministerial Decree of 9 June 2004, the Company participates, as consolidating company, in the IRES tax consolidation regime, with 45 companies taking part as consolidated companies. Unipol has signed an agreement with these companies regulating the economic and financial aspects governing the regime in question, recognising in its financial position the effects of the transfer of the IRES taxable income of the consolidated companies, calculated pursuant to the law, keeping into account the applicable consolidation adjustments and the tax credits accrued.

Payables and other liabilities

These are recorded at their nominal value and represent the Company's payables to third parties. Specifically, post-employment benefits reflect the liabilities accrued with all the workforce at year end, in conformity with current laws and the collective labour agreements.

Treasury shares

Treasury shares in the portfolio are recognised on the basis of their purchase value as a direct decrease in shareholders' equity, in a special item Negative reserve for treasury shares in the portfolio.

Earned premiums

The total for the year is obtained by adding the premium provision. Gross and ceded written premiums included all amounts accrued during the year for the insurance contracts, regardless of the fact that these amounts have been collected, net of cancellations caused by technical reversals of single securities issued during the year, and by contract changes, with or without premium changes, introduced with replacements or appendices, in conformity with the provisions of ISVAP Regulation no. 22 of 4 April 2008 as amended and integrated.

Profit from investments in the income statement

Shares of profits from investments to the technical account of the Non-Life business and to the non-technical account of the Life business are assigned in compliance with the provisions of ISVAP Regulation no. 22 of 4 April 2008 as amended and integrated, as explained in the relevant sections of the Notes to the Financial Statements.

Inwards reinsurance

The technical components communicated by the ceding companies relating to the year, even if incomplete, are estimated for the residual part in order to determine the correct competence and the pertinent retrocessions. The technical provisions are those communicated by the ceding companies, potentially supplemented to take additional foreseeable losses into account.

Translation of balances in foreign currencies

Items expressed in foreign currencies are treated in accordance with the principles of multicurrency accounting. In compliance with Art. 2426, paragraph 8-bis of the Civil Code, property, plant and equipment, intangible assets and financial assets (held as investments) in foreign currencies are recognised at the spot rate at the time of purchase. Other items expressed in a foreign currency are recognised at the year-end rates. All translation differences are recognised in the Income Statement.

Exchange rates used

The main exchange rates used for the translation into euros are as follows:

		_
Currencies	31/12/2024	29/12/2023
US Dollar	1.0389	1.1050
Pound Sterling	0.8292	0.8691
Swiss Franc	0.9412	0.9260
Canadian Dollar	1.4948	1.4642
YEN	163.0600	156.3300
Swedish Krona	11.4590	11.0960

Criteria adopted in breaking down the elements common to the Non-Life and Life businesses

The Company is authorised to jointly carry on insurance and reinsurance activity in both the Life and Non-Life

Pursuant to Art. 7 of ISVAP Regulation no. 17 of 11 March 2008 implementing Art. 11, paragraph 3 and 348 of Italian Legislative Decree 209 of 7 September 2005, the overheads are recognised to the appropriate account when they are directly chargeable to it on the basis of the information regarding the cost centre.

The costs and revenue common to the two management accounts that were impossible to assign from the very beginning to a specific account and that were therefore recognised indistinctly were broken down at year end based on the framework resolution passed by the Board of Directors according to the criteria consistent with the organisational structure and by using appropriate parameters. In particular:

Acquisition costs

The common costs of the organisational units that pertain to the company's technical/commercial structure, whether central or local, are divided up based on productivity parameters that primarily include the value of the premiums and the number of contracts in the Non-Life and Life portfolios. As the case may be, a single parameter or a combination of several parameters can be used.

Settlement expenses

Considering that the settlement activities are assigned to separate organisational units between the Non-Life and Life businesses, as a rule settlement expenses common to the two management accounts do not arise.

If in the aftermath of organisational changes common cost centres should arise in the future, the relevant costs must be divided based on suitable quantitative parameters in connection with the activity the organisational units to which they refer carry out.

Administrative expenses

The common administrative expenses (referring to organisational units not directly attributable to a specific management account) are divided between Non-Life and Life businesses on the basis of suitable quantitative parameters in connection with the type of activity carried out by the organisational unit to which they refer (i.e. the number of parties, number of policies in portfolio, the amount of the premiums, etc.). As the case may be, a single parameter or a combination of several parameters can be used.

Gains on investments

Recognition of the gains on assets and financial income reflects the actual income coming from the loans and the liquid funds pertaining to the Life business and the Non-Life business.

In the case of advances made by one business on behalf of the other, shares of income calculated in proportion to the entity and to the duration of the disbursements made, applying market rates, are recognised to the account involved.

Asset and financial charges

These are mostly distinctly recognised (Life and Non-Life) from the very origin.

The common costs, mostly pertaining to the structure expenses, are divided up on the basis of the incidence of the investments between the two businesses.

Other gains and other losses

These are assigned to each management account consistently with the attribution of the event or of the statement of financial position and income statement entries to which they relate.

Gains from recoveries of common costs from third parties are divided with criteria consistent with those used for dividing the costs recovered.

Extraordinary income and expenses

The capital gains and losses deriving from the disposal of properties, tangible assets, profits and losses deriving from the trading of securities classified as "long-term" and extraordinary gains and losses are charged to the management accounts based on their origin, meaning based on how the assets are attributed on the date of their realisation or their measurement.

Income tax

Income tax pertaining to investment property is assigned to each management account based on the allocation of the investments to which they refer.

Income tax (IRES, IRAP and deferred tax assets/liabilities) are assigned based on the contribution of each business to the tax result of the year.

Uncertainty in the use of estimates

The application of certain accounting standards implies significant elements of judgment based on estimates and assumptions which are uncertain at the time they are formulated.

As regards the 2024 financial statements, it is believed that the assumptions made are appropriate and, therefore, that the financial statements have been drafted clearly and give a true and fair view of the statement of financial position, income statement and statement of cash flows. The relevant paragraphs of the notes to the financial statements provide full and adequate details of the reasons underlying the decisions made and the measurements performed. In order to formulate reliable estimates and assumptions, reference has been made to past experience, and to other factors considered reasonable for the case in question, based on all available information.

However, we cannot exclude that changes in these estimates and assumptions may have a significant effect on the statement of financial position and income statement as well as on the potential assets and liabilities reported in the financial statements for disclosure purposes, if different elements emerge with respect to those considered originally.

In particular, the greater use of subjective assessments by company management was necessary in the following cases:

- calculation of the current value of financial assets and liabilities where this could not be directly observed on active markets. In this case, the subjective elements lie in the choice of measurement models or input parameters that cannot be directly observed on the market;
- definition of parameters used in the analytical assessment of securities investments to verify any impairment. In particular, reference is made to the choice of measurement models and the main assumptions and parameters used;
- assessment of the recoverability of deferred tax assets;
- quantification of provisions for risks and charges where there is uncertainty about the amount required and the contingency periods;
- in the estimation processes leading to determination of the technical provisions.

In such cases an explanation is provided with the aim of providing investors with a better understanding of the main causes of uncertainty, but in no way is meant to suggest that alternative assumptions might be appropriate or more valid. In addition, the financial statements measurements are made on the basis of going concern assumptions, as no risks have been identified that could compromise orderly business operations.

Part B: Information on the Statement of Financial Position and Income Statement

The Company jointly carries on the Non-Life and Life insurance businesses and, as required by ISVAP Regulation no. 22 of 4 April 2008 as subsequently amended and integrated, separately draws up a Statement of Financial Position regarding the Non-Life business (Annex 1) and a Statement of Financial Position regarding the Life business (Annex 2), as well as the statement of breakdown of the profit (loss) for the year between the Non-Life business and the Life business (Annex 3).

The financial statements for the year 2024 closed with a profit of €775,991k, €568,157k of which in the Non-Life business and €207,834k in the Life business.

Statement of Financial Position - Assets

The items in the Statement of Financial Position and the changes in corresponding balances with respect to the previous year are given below, with additional information as required by current regulations.

Section 1 - Intangible assets - (item B)

The item "intangible assets" amounted to €2,138,966k at 31 December 2024, an increase of €2,138,863k compared to the previous year. The change was due for €2,190,458k to the effect of the Merger, of which €1,440,092k deriving from the allocation of the deficit arising from the merger of UnipolSai. Compared to the opening balance post Merger, the change during the period was a negative €51,595k. The various components are commented on below.

Total	103	2,190,458	166,380	217,975	2,138,966
Other long-term costs	103	417,012	133,701	89,267	461,550
Goodwill		1,689,241		96,373	1,592,868
Acquisition commissions to be amortised		84,205	32,679	32,336	84,549
Valori in migliaia di euro	31/12/2023	Change due to Merger	Increases	Amortisation/ depreciation	31/12/2024

1.1 Acquisition commissions to be amortised (item B.1)

Acquisition commissions to be amortised totalled \in 84,549k, \in 69,942k of which in the Life business and \in 14,607k in the Non-Life business. The item, not present at 31 December 2023, derived from the contribution of UnipolSai for \in 84,205k and increased by \in 343k net of amortisation for the period compared to the opening balance post Merger.

1.3 Goodwill (item B.4)

Goodwill came to a total of €1,592,868k, €1,330,276k of which belonging to the Non-Life business and €262,592k to the Life business, and it is amortised in 20 years. The item, not valued at the end of the previous year, arose as a result of the Merger in relation to goodwill recognised in the financial statements of UnipolSai at 31 December 2023 for €249,148k, as well as due to the allocation of the deficit emerging from the merger of UnipolSai initially totalling €1,440,092k; the total amount decreased due to the recognition of amortisation for the period.

The item includes:

- the deficit arising from the merger of Unipol, Milano and Premafin into UnipolSai, that took place on 6 January 2014 for a residual value of €195,597k of which €165,657k related to the Non-Life business and €29,940k to the Life business;
- the deficit emerging from the merger by incorporation of UnipolSai Real Estate, Europa Tutela Giudiziaria, Sai Holding, Systema and UnipolSai Servizi Tecnologici into UnipolSai, which took place on 31 December 2015 with accounting effect on 1 January 2015 for a residual amount of €580k allocated entirely to the Non-Life business;
- the goodwill recognised in relation to the acquisition on 31 December 2015 of the Linear Life business unit for a residual amount of €78k attributed entirely to the Life business;
- the deficit emerging from the merger of Liguria and Liguria Vita, which took place on 31 January 2016 with accounting effect on 1 January 2016 for a residual amount of €28,526k allocated entirely to the Non-Life business;
- the deficit arising from the merger by incorporation of UnipolSai into Unipol Gruppo on 31 December 2024, effective for accounting purposes on 1 January 2024, for a residual value of €1,368,088k of which €1,135,513k related to the Non-Life business and €232,575k to the Life business.

1.4 Other long-term costs (item B.5)

Other long-term costs, amounting to €461,550k (item B5), posted a net increase of €44,434k compared to the post merger aggregated figure. Of this item, €13,507k referred to the Life business and €448,043k to the Non-Life business.

The changes during the year are listed and summarised in the following table:

Amounts in €k	31/12/2023	Change due to Merger	Increases	Amortisation/ depreciation	31/12/2024
Development and integration projects	63	356,719	117,617	66,448	407,951
Software and Licences	05	56,805	13,977	20,832	49,951
Improvements to third party					
assets		3,429	1,270	1,130	3,568
Other long-term expenses	40	59		19	80
Total	103	417,012	132,864	88,430	461,550

The most significant component concerns expenses for third-party services relating to IT development and system integration projects, which had a balance at 31 December 2024 of €407,951k, with increases during the period of €117,617k (in addition to changes due to the Merger), mainly due to the following IT and digital technology development projects: Single Product for the creation of a new Non-Life system for €16,300k, Salesforce Project for €10,685k, introduction of Robotic Process Automation (RPA) and Artificial Intelligence (AI) and generative AI for €6,911k, Generative AI project for €5,955k, new models for leveraging and managing company data (Data Governance) for €4,865k, claims management applications for €4,199k, CRMO Evolution Management and Sales Actions Plan for €4,041k and SAP Evolution Management for €3,420k.

Other long-term expenses included trademarks for €65k.

Research, development and advertising costs were not recorded as intangible assets. These costs are recognised in profit or loss as in previous years.

All assets classified under this item are considered of long-term use.

Changes in intangible assets during the year are summarised in annex 4 and in the Statement of changes in property, plant and equipment and intangible assets in the Additional tables appended to the Notes to the Financial Statements.

Section 2 - Investments (item C)

2.1 Land and buildings (item C.I)

Class C.I asset accounts net of their depreciation broke down as follows at 31 December 2024:

Amounts in €k	Assets	Accum. deprec.	Net assets
Property for own use	727,768	236,435	491,333
Property for use by third parties	541,305	146,234	395,070
Other property	8,759		8,759
Other rights	2,630	350	2,279
Total	1,280,461	383,019	897,441

All land and buildings owned are considered of long-term use.

In implementing the reference IVASS regulation (ISVAP Regulation no. 22 of 4 April 2008), the Company calculated the current value of owned land and buildings using appraisal estimates prepared by independent experts appointed by the Board of Directors, through the distinct measurement of each asset by applying methodologies that differ according to the characteristics of the asset: either the equity type supplemented by elements that take into account the profitability of the property, the comparative type, or the transformation type.

Based on the results of these appraisals, also considering the realisation values expected on the properties being disposed of, the Company decided that it was necessary to recognise write-downs on real estate assets totalling €450k in the course of 2024.

The total current value of property at 31 December 2024 amounted to €1,052,692k, increasing by around €155,251k compared to the relevant carrying amount.

The main real estate transactions are described in the dedicated section of the Management Report, while changes during the year are listed in Annex 4 to these Notes to the Financial Statements, and are summarised in the following table:

Amoun	ts	in	€k
-------	----	----	----

Movements during the period	2024
Gross property at 31/12/2023	
Property from Merger, gross amount	1,569,454
New investments/improvements	43,740
Sales and other reductions	332,283
Write-downs of property	450
Gross property at 31/12/2024	1,280,461
Accum. depreciation previous year	
Accum. depreciation of property from Merger	428,604
Amount of depreciation for the year	36,616
Decreases for disposals	82,201
Accumulated depreciation at 31 December	383,019
Net property at 31/12/2024	897,441

The detail of any revaluations made during the year and in previous years is stated in a relevant table annexed to the Notes to the Financial Statements.

Information on finance leases

There are no assets leased to third parties.

2.2 Investments in Group companies and other investees (item C.II)

Investments

The total amount of Italian and foreign investments (item C.II.1) at 31 December 2024 was €4,880,549k as compared to €4,673,206k (post merger aggregated figure), with a net increase of €207,343k. The changes in the period were as follows:

				- 1
- 4	moul	ntc.	in	64

Movements during the period	2024
Opening balance	7,544,256
Changes due to Merger:	(2,871,050)
- of which purchases of UnipolSai shares	1,107,270
- of which other increases due to Merger	5,253,649
- of which other decreases due to Merger	(9,231,969)
Other purchases and subscriptions	270,500
Other increases	19,142
Sales	(200)
(Impairment) and reversals of impairment losses	(61,838)
Other decreases	(20,260)
Balance at 31/12/2024	4,880,549

The changes due to the Merger summarise all transactions carried out in relation to the Merger and refer to:

- ✓ purchases of UnipolSai shares made by Unipol Gruppo in several phases in the course of 2024, as described in more detail in the Management Report, for a total value of €1,107,270k;
- ✓ combination of the equity investments held by the merged entities for a total of €5,253,649k and subsequent elimination of the total equity investments held in the share capital of the merged entities for a total value of €9,231,969k.

Subscriptions, also inclusive of other forms of investee capitalisation, refer to:

- ✓ Unipol Rental €250,000k;
- ✓ Nuove Iniziative Toscane €6,900k;
- ✓ BeRebel €5,500k;
- ✓ Unipolpay €4,700k;
- ✓ DaVinci Healthcare €3,000k;
- ✓ WelBee €400k.

Other increases included:

 ✓ increase by €19,142k of the carrying amount of Società e Salute following the merger by incorporation of Centri Medici Dyadea;

Sales refer to:

✓ Euromilano €200k;

Impairment refers to the following equity investments:

- ✓ Unipol*Rental*€60,000k;
- ✓ Nuove Iniziative Toscane €1,518k;

- ✓ Cambiomarcia €310k;
- ✓ Borsetto €10k.

Other decreases included:

3

- the assignment of UnipolSai shares to executive personnel, under the compensation plans based on financial instruments, for a total of €1,118k;
- ✓ elimination of the carrying amount of €19,142k of the investee Centri Medici Dyadea, merged into Società e
 Salute.

More in particular, with reference to the individual investee Companies, the following is pointed out:

- BeRebel: on 8 August 2024, UnipolSai made a capital contribution of €5,500k to cover the loss at 30 June 2024
 and as a result to replenish the shareholders' equity, in addition to supporting the investments planned for the
 current year in the Business Plan with reference to IT infrastructure and marketing expenses. At
 31 December 2024, the carrying amount of BeRebel came to €20,620k.
- DaVinci Healthcare: the shareholders' meeting, which met on 31 July 2024, approved a share capital increase for a total of €3,000k, of which €46k by way of share capital and €2,954k by way of the issue share premium, with the exclusion of the option right, to be reserved for subscription by UnipolSai. This increase was subscribed and paid up on that date. At 31 December 2024, Unipol held an equity investment in DaVinci Healthcare for €267k, representing 80.26% of the share capital, with a carrying amount of €17,236k.
- Euromilano: on 11 June 2024, Unipol sold to REDO SGR SpA in its capacity as management company of the Euromilano Fund real estate fund 13k shares held in Euromilano, collecting the consideration of €15k and realising a capital loss of €185k. Following the transaction, the equity investment in Euromilano was reduced to zero.
- Nuove Iniziative Toscane: on 28 May 2024, a capital contribution of €6,900k was made, attributable for €1,900k to the residual capitalisation commitment for a total of €5,700k undertaken by UnipolSai on 9 January 2018 and an additional capital contribution of €5,000k to provide NIT with the financial resources required to meet commitments deriving from the loss in the civil case against Toscana Aeroporti S.p.A. and legal costs for the appeal to the Court of Appeal against the first instance ruling.
- Società e Salute: the merger by incorporation of Centri Medici Dyadea into Società e Salute became effective on 1 January 2024. The carrying amount of the equity investment held in the merged entity was added to the value of the equity investment held in the merging company, without impacting the overall value of the financial statement item.
- UnipolPay: on 2 August 2024, a capital contribution of €4,700k was made in favour of the subsidiary as part of the funding envisaged in the business plan for 2024. The carrying amount of UnipolPay was €43,250k.
- Unipol Rental: the shareholders' meeting held on 23 December 2024, taking into account the need to realign the capital resulting from the benchmarking analysis performed on the data at 30 September 2024, as well as outlooks for the end of the 2024 financial year, approved an indivisible share capital increase of €250,000k, through the issue of 250m new shares with a nominal value of €1 each, with no share premium, to be offered as an option to shareholders in proportion to their shareholdings and to be subscribed within the current year, establishing that such share capital increase could be paid up either in cash or by offsetting receivables claimed for any reason by the subscriber from the Company. On the same date, the shareholder UnipolSai (as the shareholder BPER had not exercised its option right) subscribed the entire amount of the share capital increase by offsetting part of the receivable (€250,000k) relating to the shareholder loan for a total of €300,000k granted by UnipolSai to Unipol Rental on 8 August 2024 and maturing on 8 August 2029. The carrying amount of Unipol Rental was €341,194k and the equity investment represented 97.78% of the share capital of the investee.
- Welbee: on 2 May 2024, a capital contribution of €400k was made in favour of the subsidiary in order to replenish
 its capital and avoid the activation of the mechanisms established by the Italian Civil Code for the reduction of
 the share capital by more than one-third.

With regard to further details on the shares and holdings (item C.II.1), please refer to the following statements provided in the annexes to the notes to the financial statements:

- a) changes in shares and holdings in the year (Annex 5);
- b) statement with information relating to Group companies and other investees (Annex 6);
- c) analytical statement of movements of investments in investees (Annex 7).

Current value of investments (as per Annexes 5 and 7).

For the investments traded in unregulated markets, a prudent analytical evaluation of their probable realisable value was made.

In particular, the current value of investments in subsidiaries and associates was determined considering the shareholders' equity, if necessary adjusted to take into account current values of the assets and, where verifiable, a goodwill value: the value of recognition higher than the portion of shareholders' equity stated in the latest financial statements of the investee, if any, refers to an estimated value of the economic capital of the company deriving from appraisals issued by independent experts at the time of acquisition or from estimates made internally on the basis of methodologies and parameters commonly used in professional practices, and from the evaluation of the prospective plans drawn up by the company.

The current amount of investments is €6,251,024k, whilst their carrying amount comes to €4,880,549k. The difference referred exclusively to investments in listed companies.

As provided for by Art.16 of Italian Legislative Decree 173/97, the following table regarding the investments in subsidiaries and associates classified as "long-term" is provided, the carrying amount being higher than the pro-rata shareholders' equity of the investee:

- 4				-1
A	mour	775	m	€K

Subsidiaries or Associates	% holding (ord. and sav. shares)	Carrying amounts	Shareholders' equity pro-rata	Difference
Linear Assicurazioni Spa-Bologna- IT	100.00%	180,000	137,982	(42,018)
UniSalute Spa-Bologna- IT	98.99%	745,000	304,350	(440,650)
Arca Vita Spa-Verona- IT	63.39%	475,000	288,005	(186,995)
Ddor Novi Sad Ord Eur-Novi Sad- RS	100.00%	90,988	87,970	(3,018)
UnipolPay Spa-Bologna- IT	100.00%	43,250	29,887	(13,363)
Nuove Iniziative Toscane Srl-Firenze-IT	100.00%	75,385	74,220	(1,165)
Marina Di Loano Spa-Loano (Sv)- IT	100.00%	81,709	80,058	(1,651)
Meridiano Secondo Srl-Milano- IT	100.00%	322,160	321,536	(624)
Gruppo Una Spa-Milano- IT	100.00%	72,233	67,012	(5,222)
UnipolTech S.p.ABologna- IT	100.00%	90,000	84,008	(5,992)
Unipol <i>Rental</i> Spa-Reggio Emilia- IT	97.78%	281,194	261,382	(19,813)
Berebel Spa-Bologna- IT	100.00%	20,620	1,739	(18,881)
Davinci Healthcare Srl-Milano- IT	80.26%	17,236	4,884	(12,352)
I.Car Srl-Zola (Bo)- IT	100.00%	76,876	24,887	(51,989)
Unipol Motor Partner Srl-Zola (Bo)- IT	100.00%	3,285	2,156	(1,129)
Tantosvago Srl Società Benefit-Milano- IT	75.00%	21,228	5,574	(15,655)
UnipolHome Spa-Bologna- IT	100.00%	9,520	5,207	(4,313)
Welbee Spa-Bologna- IT	100.00%	1,350	454	(896)
Società e Salute Spa-Milano- IT	100.00%	129,564	9,339	(120,224)

For the equity investments held in insurance companies, this higher value is supported by an internal estimate, aimed at determining the "value in use" of the equity investment, carried out using the methods described below.

Linear and UniSalute: the excess capital version of a Dividend Discount Model (DDM) was used.

3

Arca: the Sum of Parts ("SoP") method was adopted, using an Appraisal Value type method for Arca Vita and Arca Vita International, and the excess capital version of the Dividend Discount Model (DDM) for Arca Assicurazioni.

DDOR Novi Sad: the excess capital version of a Dividend Discount Model (DDM) was used.

For the equity investments held in UnipolPay, Gruppo Una, UnipolRental, BeRebel, I.Car, Tantosvago, UnipolHome, Società e Salute, DaVinci Healthcare, Welbee and UnipolTech, the higher carrying amount is supported by internal estimates, aimed at determining the "value in use" of the equity investments, carried out using a Discounted Cash Flow (DCF) methodology.

With regard to the equity investments referred to below, please take note of the following:

Nuove Iniziative Toscane, Marina di Loano and Meridiano Secondo: the higher amount recognised in the financial statements relative to the corresponding portion of shareholders' equity is due to unrealised capital gains on properties.

Unipol Motor Partner: in order to determine the "value in use", a Complex Asset type methodology was used with the independent estimation of intangible assets.

The other differences are not deemed significant.

Bonds

At 31 December 2024, bonds issued by Group companies and other investees amounting to €75,396k had been booked, marking a change of €70,384k due to the Merger, as well as €2,013k compared to the post merger aggregated figure (€73,384k). During the year, the item recorded a net increase mainly due to new subscriptions of €4,989k and the sale of a subordinated bond recorded in the 2023 financial statements for a value of €3,000k.

At 31 December, this item consisted of four bonds: two senior non-preferred BPER Banca bonds, the first with a 6.125% coupon and maturing on 1 February 2028, subscribed for a total value of \leqslant 21,980k, and the other with a 5.75% coupon and maturing on 11 September 2029, subscribed for a total value of \leqslant 22,945k, one senior preferred bond subscribed in February 2024 for a total value of \leqslant 4,989k, with a 4.25% coupon and maturing on 20 February 2030 and a senior preferred Banca Popolare di Sondrio green bond, with an 5.5% coupon and maturing on 26 September 2028, subscribed for a total value of \leqslant 14,982k. The item also includes a Tier 2 subordinated bond, with a coupon of 8.625% and maturing on 20 January 2033, subscribed for a total value of \leqslant 9,000k. For the remainder, the item refers to bonds issued by the investee Syneteristiki for \leqslant 1,500k, classified under non-current investments, the value of which has not changed compared to the previous year.

Loans to Group companies and other investees

Loans to Group companies (item C.II.3) amounted to €701,015k at 31 December 2024, with a reduction of −€591,813k compared to the post-merger aggregated figure.

The item includes the following loans:

Amounts in €k

Loans	2024	2023	01/01/2024 post Merger
UnipolRental	650,000	450,000	1,250,000
UnipolTech	25,000	-	-
Società e Salute	10,000	-	
Tenute del Cerro	10,000	1	-
Borsetto	6,015	-	6,015
Meridiano Secondo	-	1	36,813
Total	701,015	450,000	1,292,828

As already mentioned in the Management Report, the decrease in the item was mainly due to the reduction in exposure to the subsidiary Unipol *Rental* for a total of €600,000k, due to the following transactions:

- early repayment of the loan disbursed by Unipol Gruppo for €450,000k;
- disbursement by UnipolSai of the residual share to be disbursed of €100,000k from the loan for a total of €450,000k granted in 2023;
- extension of maturities by means of early repayment of loans outstanding for €600,000k maturing in 2027 and disbursements of new loans for the same overall amount maturing in 2028 and 2029;
- reduction of part of the loan maturing in 2029, up to a limit of €250,000k, to offset the payment of the share capital increase of the subsidiary subscribed by Unipol.

The decrease was also due to the net effect of the following transactions:

- disbursement to the subsidiary UnipolTech of a loan for €25,000k;
- disbursement to the subsidiary Tenute del Cerro of a loan for €10,000k;
- disbursement to the subsidiary Società e Salute of a loan for €10,000k;
- repayment by the investee Meridiano Secondo of the residual share, equal to €36,813k, of the loan disbursed in previous years, with the resulting full extinction of the loan.

The changes of the bonds issued by investees (item C.II.2) and of the loans granted to Group companies and investees (item C.II.3) are also provided in Annex 5.

2.3 Other financial investments (item C.III)

The total balance of this item amounted to €36,938,082k, increasing by €695,569k (+1.9%) compared to the post merger aggregated figure. The main components can be summed up as follows:

_Amounts in €k	2024	2023	Change on 2023	01/01/2024 post Merger	Change on 01/01/2024 post Merger
C.III.1 Shares and holdings	1,587,637		1,587,637	1,294,103	293,534
C.III.2 Mutual investment fund units	5,650,399		5,650,399	4,973,956	676,442
C.III.3 Bonds and other fixed-yield securities	29,499,065	454,809	29,044,256	29,920,176	(421,111)
C.III.4 Loans	21,424		21,424	21,474	(50)
C.III.6 Bank deposits	101,451		101,451	9,364	92,087
C.III.7 Sundry financial investments	78,107		78,107	23,441	54,667
Total	36,938,082	454,809	36,483,273	36,242,513	695,569
					1.9%

3

The total item "other financial investments" contains no investments in companies in which the Company owns at least one-tenth of the share capital or voting rights that can be exercised at the ordinary shareholders' meeting.

The breakdown of shares and holdings, mutual investment fund units, bonds/other fixed-yield securities and sundry financial investments based on long-term and short-term use, separately for Non-Life and Life businesses, is provided in detail in Annex 8, with the corresponding current value indicated.

The changes of long-term assets in the year, including the items above, are provided in Annex 9.

The balance of the "shares and holdings" item (C.III.1) amounted to €1,587,637k, increased by €293,534k compared to the opening balance post merger (+22.7%). Net value adjustments recognised at year end amounted to €4,994k.

Item C.III.2 "mutual investment funds units" amounted to a balance of €5,650,399k at 31 December 2024, with an increase of €676,442k compared to the opening balance post merger. Net write-backs recognised during the year amounted to €4,495k.

"Bonds and other fixed-yield securities" (item C.III.3) at 31 December 2024 broke down as follows:

						(1.4)%
Total	29,499,065	100.0	454,809	29,044,256	29,920,176	(421,111)
Other unlisted securities	184,739	0.6		184,739	224,242	(39,503)
Other listed securities	10,736,230	36.4	297,337	10,438,893	10,986,867	(250,638)
unlisted	231,781	0.8		231,781	304,421	(72,640)
listed	18,346,315	62.2	157,472	18,188,843	18,404,646	(58,331)
Securities issued by Gov., public entities						
Amounts in €k	2024	% Comp.	2023	Change on 2023	01/01/2024 post Merger	Change on 01/01/2024 post Merger

The breakdown between non-current uses and current uses was €22,880,703k and €6,618,362k, respectively. Government bonds and other listed securities, for a nominal value of €31,592,919k, of which €24,791,883k non-current and €6,801,036k current, are recognised in the financial statements for a total of €29,082,545k, €22,496,268k referring to the non-current segment and €6,586,277k to the current segment, respectively. If valued on the basis of the average prices in December 2024, these securities would amount to a total of €28,414,885k, of which €21,584,000k relating to the non-current segment and €6,830,885k to the current segment.

Net write-backs recorded on the portion of bonds included in the current assets portfolio amounted to €54,997k.

Unlisted securities, for a nominal value of €462,692k, of which €430,457k non-current and €32,234k current, are recognised in the financial statements for a total of €416,520k, respectively for €384,435k referring to the non-current segment and for €32,085k to the current segment; while the market value recorded at the end of the period was equal to €405,370k, of which €372,985k relating to the non-current segment and €32,385k to the current segment.

The securities in portfolio are mainly deposited with Banks or issuing Institutions.

In connection with the bonds under item C.III.3, an analytical indication of the positions of significant amount (greater than \in 130,000k) per issuer party is provided hereunder.

The exposures thus selected represent 69.1% of the entire portfolio.

Amounts in €k

Amounts thek	
Issuer	Carrying amount
Tesoro Italia	12,803,412
Tesoro Spagna	1,788,608
Tesoro Francia	1,167,568
Mediobanca Spa	709,750
European Union	405,049
Deutsche Bank Ag	256,944
Jp Morgan Chase & Co.	255,417
Tesoro Gran Bretagna	238,962
Unicredit Spa	237,507
Barclays Bank Plc	234,962
Tesoro Portogallo	225,327
Corsair Finance Ireland Ltd	214,492
Ubs Group Ag	202,861
Comunitad De Catalunya	199,657
Commerzbank Ag	192,009
Autonomous Community Of Madrid	168,519
Banco Santander Sa	167,940
Goldman Sachs Group Inc	167,576
Citigroup Inc	166,714
Bank Of America Corp	163,691
Nomura International Funding Pte Lt	142,567
Tesoro Irlanda	139,517
Hsbc Holdings Plc	136,726
Total	20,385,775

The securities portfolio includes €5,208,074k relating to subordinated bonds; the details are provided in the chapter "Additional tables appended to the Notes to the Financial Statements", which shows the main characteristics of these investments.

Below, evidence is provided of the issuing and/or trading difference for the bonds and the other fixed-yield securities recorded under items C.II.2 and C.III.3:

Amounts in €k	2024
Positive issue spreads	8,804
Negative issue spreads	(934)
Positive trading spreads	83,974
Negative trading spreads	(31,815)
Zero coupon adjustments	192,005

3

Item C.III.4 "loans", amounting to €21,424k, recording a decrease of €50k against the opening balance post merger, consists of €9,850k for loans on policies (the opening balance post merger was €10,361k) and €11,573k for other loans (the opening balance post merger was €11,112k) that comprise mainly €5,347k for loans granted to agents (guaranteed by the portfolio indemnity and, in the event this is insufficient, by the special agent suretyship policy) and €6,222k for loans granted to employees.

The changes in the year in loans (item C.III.4) and bank deposits (item C.III.6) are shown in Annex 10.

Item C.III.6, totalling €101,451k, refers to term "bank deposits" with a duration of more than 15 days, with a €92,087k increase compared to the opening balance post merger. The increase was essentially due to the presence at the end of the period of a time deposit of €100,000k with Intesa San Paolo maturing on 13 January 2025.

"Sundry financial investments" (item C.III.7), equal to €78,107k, increased by €54,667k compared to the opening balance post merger, mainly linked to put options purchased on indexes.

Amounts in €k	2024	2023	Change on 2023	01/01/2024 post Merger	, , .
Premiums for call options	20,065		20,065	22,302	(2,237)
Premiums for put options	57,070		57,070	167	56,904
Premiums for other options	972		972	972	
Total	78,107		78,107	23,441	54,667
					n.s.

Transactions involving bonds attributed to the long-term segment

To ensure the availability of freely negotiable investments, the Company has adopted an Investment and Liquidity Policy that was approved with a board of directors' resolution, wherein a maximum limit of long-term investments was established (70% Life and 60% Non-Life), calculated on the Company's total investments, which include equity instruments, debt securities, deposits at credit institutions, sundry financial investments - limited to repurchase transactions and bank deposits and postal current accounts, except for investments considered strategic, all investments falling under Class D (Class III and Class VI) and those covering defined benefit policies.

The total of the reference investments to verify the incidence of the securities of the long-term segment at 31 December 2024, calculated as explained above, consists of the following, separately for the Non-Life and Life businesses:

Non-Life business

Amounts in €k	
Non Life- Business	2024
C.III.1 Shares and holdings	798,074
C.III.2 Mutual investment fund units	2,578,822
C.III.3 Bonds and other fixed-yield securities	6,931,884
C.III.6 Bank deposits	1,451
C.III.7 Sundry financial investments (*)	
F.II.1 Liquidity	976,515
Total	11,286,746

(*) limited to repurchase agreements.

Life business

Amounts in €k

7 Internal I	
Life- Business	2024
C.III.1 Shares and holdings	789,563
C.III.2 Mutual investment fund units	3,071,577
C.III.3 Bonds and other fixed-yield securities (*)	22,554,712
C.III.6 Bank deposits	100,000
C.III.7 Sundry financial investments (**)	
F.II.1 Liquidity	296,754
Total	26,812,605

(*) Except those covering defined benefit policies.

(**) limited to repurchase agreements.

Total long-term investments in the Non-Life business at 31 December 2024 amounted to €5,069,008k, which is 44.91% of total financial investments.

Total long-term investments in the Life business at 31 December 2024 amounted to €18,405,273k (not including those covering defined benefit policies), which is 68.64% of total financial investments.

During the year, no securities were transferred from current to non-current or vice versa.

Overall, in the Non-Life segment sales amounted to €474,961k and resulted in the realisation of net capital gains of €3,095k, in the Life segment they amounted to €261,940k, with net capital losses realised of €10k.

During the year, the Non-Life disposals concerned subordinated bonds issued mainly by European insurance companies. The sales were primarily aimed at reducing exposure to Tier 2 subordinated bonds issued by European insurance companies. These types of investments, made in a context of extremely low rates, are no longer consistent with the medium/long-term risk/return objectives of the Non-Life portfolio. A security belonging to a company in the real estate sector was also disposed of, as a result of fears related to the medium/long-term income outlooks of the issuer, in a very different economic and market context than that in which the investment was made.

With regard to the Life segment, in the first half of the year, sales concerned a government bond and a corporate bond that at the time of sale had a residual life of less than three months, so it was included in cash and cash equivalents in the asset portfolio. During the second half of 2024, sales concerned government bonds due to an unfavourable trend in liabilities, in particular on some Segregated Funds not receiving new funding, which resulted in over-hedging, generated against policy surrenders by customers. The objective of the transactions carried out was to preserve the income and financial balance of the funds concerned, in the short and medium term, in the exclusive interest of policyholders.

2.4 Deposits with ceding companies (item C.IV)

Receivables from ceding companies at 31 December 2024 amounted to €435,168k, increasing by €57,001k compared to the opening balance post merger (+15.1%).

These are deposits set up as guarantee at the ceding companies in connection with the risks underwritten in reinsurance, whose movements (establishment and repayment) take place annually or every six months. Their duration largely depends on the specific nature of the underlying insurance benefits and on the actual duration of the reinsurance agreements, which are renegotiated at the end of each year.

Deposits with ceding companies were not written down as they are considered recoverable.

Section 3 - Investments benefiting Life business policyholders that bear the risk and investments arising from Pension Fund management (item D)

The investments regarding the technical provisions pertaining to contracts having the characteristics indicated by Art. 41 of Italian Legislative Decree 209 of 7 September 2005 "Private Insurance Code" are reported in Class D.I. These are specifically Index-Linked and Unit-Linked products.

The balance of Class D.I amounted to €1,403,522k, which increased by €129,191k compared to the opening balance post merger (+10.1%).

During the period, no assets were transferred from class D.I to class C, or from class C to class D.

The details of the assets relating to contracts whose benefits are linked with investment funds and market indices (item D.I) are provided in Annexes 11 (Total), 11/1 and 11/2 for the two types of product (Index-Linked and Unit-Linked). Class D.II records the investments relating to the defined contribution open pension fund and includes 22 occupational pension funds for which management backed by guarantee is carried out.

At the end of 2024, these investments amounted to a total of \in 6,819,748k, an increase of \in 732,652k (+12.0%) compared to the opening balance post merger, mainly due to new subscriptions, as described in the Management Report. The details of the assets arising from pension fund management (item D.II) are provided in the annexes:

```
-no.12 (Total);
- no. 12/4 for "Unipol Previdenza FPA";
-no.12/8 for "Arco";
-no.12/10 for "Alifond";
-no.12/11 for "Byblos";
-no.12/13 for "Telemaco";
-no.12/16 for "Fondapi";
-no.12/19 for "Fonte";
-no. 12/21 for "Perseo Sirio Gar.";
- no. 12/23 for "F.do Pens. Prev. Cooperativa Gar.";
- no. 12/25 for "F.do Pens. Cariplo Gar.";
- no. 12/26 for "F.do Pens. Mediafond Gar.";
- no. 12/28 for "F.do Pens. Prevedi Sicurezza Gar.";
-no.12/29 for "F.do Pens. Agrifondo Gar.";
-no. 12/30 for "F.do Pens. Concreto Gar.";
-no. 12/31 for "F.do Pens. Espero Gar.";
-no. 12/32 for "F.do Pens. Gr. Banco Pop. Gar.";
-no. 12/34 for "F.do Istituto San Paolo Gar.";
- no. 12/35 for "F.do Pens. Gommaplastica Gar.";
-no. 12/36 for "F.do Pens. Pegaso Gar.";
- no. 12/37 for "F.do Pens. Fondemain Gar.";
-no. 12/38 for "F.do Pens. Fopen Gar.";
- no. 12/39 for "F.do Pens. Prevaer Gar.";
- no. 12/40 for "F.do Pens. Fonchim Gar.".
```

According to the instructions issued by the Supervisory Commission for Pension Funds (COVIP) with its Resolution of 17 June 1998, the statement of the Open Pension Fund has been drawn up for the year ended at 31 December 2024, annexed to the Company's Financial Statements as required by the mentioned regulations.

Section 4 - Technical provisions - reinsurers' share (item D.bis)

The balance of this item at 31 December 2024 amounted to €631,736k. The breakdown and change compared with the previous year are summarised in the following table:

Amounts in €k	2024	2023	Change on 2023	01/01/2024 post Merger	, , ,
Life business technical provisions	11,710		11,710	12,327	(618)
Life business - amounts payable	2,203		2,203	2,336	(133)
Non-Life premium provision	97,081		97,081	89,599	7,483
Non-Life claims provision	520,738		520,738	846,983	(326,245)
Total	631,732		631,732	951,245	(319,513)
					(33.6)%

The amount, down compared to the opening balance post Merger, was affected in particular by the payment of the claims recognised in the reserve in the previous year.

The technical provisions - reinsurers' share are calculated using the same criteria used for allocating direct business provisions while also considering the contractual reinsurance clauses.

The reinsurers' share is determined with the same criteria used for forming risks underwritten provisions and represent their share of the contractual commitments.

Section 5 - Receivables (item E)

The balance of this item at 31 December 2024 was €5,188,287k. The breakdown and change compared with the previous year are summarised in the following table:

			I	I	I
Amounts in €k	2024	2023	Change on 2023	01/01/2024 post Merger	Change on 01/01/2024 post Merger
Due from policyholders for premiums	602,459		602,459	645,072	(42,612)
Receivables from ins. intermediaries	929,181		929,181	959,785	(30,604)
Insurance company current accounts	23,080		23,080	18,495	4,585
Policyholders and third parties for amounts to be recovered	180,662		180,662	165,453	15,209
Receivables relating to reinsurance business	333,371		333,371	212,014	121,357
Other receivables	3,119,534	300,120	2,819,414	3,619,310	(499,776)
Total	5,188,287	300,120	4,888,167	5,620,128	(431,841)
					(7.7)%

Receivables from policyholders (item E.I.1) accounted for 5.5% of direct premiums of the year (6.0% in 2023).

These receivables included receivables of doubtful collection, against which a write-down of €31,540k was made (€33,420k at 01/01/2024 post merger). The valuation of receivables from policyholders was made taking into account the historic trend of the rates of recovery of the receivables. Significant unit amounts in the receivables of doubtful collection are not reported. During the year, uses were also recognised against cancellations of premiums from previous years, as described in more detail in the changes in the provision for the adjustment of these receivables shown below:

3

Amounts in €k	
Bad debt provision	2024
Opening balance	
Merger effect	33,420
Uses during the period	14,410
Provisions	12,530
Closing balance	31,540

Receivables from insurance intermediaries (item E.l.2) mostly consist of the portfolio reimbursements from the agencies and the receivables for premiums collected toward the end of the year.

The bad debt provision allocated and referred mainly to receivables for reimbursements, which totalled €15,752k, was sufficient to cover the receivables of doubtful collection.

Receivables from policyholders and third parties for amounts to be recovered amounted to \in 180,662k, and are recorded at their estimated realisable value. Compared to the opening balance post Merger, they increased by \in 15,209k.

Receivables from insurance and reinsurance companies and from reinsurance intermediaries (item E.II), for the most part short-term, derived from reinsurance relations receivable and payable, and amounted to €333,371k at 31 December 2024, increasing by €121,357k compared to the opening balance post merger (+57.2%).

These amounts are net of the relevant bad debt provision that totalled €23,453k. The doubtful positions are measured individually.

"Other receivables" (item E.III) amounted to €3,119,534k (a decrease of €499,776k compared to the opening balance post Merger). The breakdown and change compared with the previous year are summarised in the following table:

Amounts in €k	2024	2023	Change on 2023	01/01/2024 post Merger	Change on 01/01/2024 post Merger
Tax authorities	2,646,895	175,795	2,471,100	3,230,769	(583,875)
Group companies	213,811	123,938	89,872	118,502	95,309
Mutuelle Du Mans	15,227		15,227	15,344	(117)
Roadway Accident Victims Fund	62,609		62,609	62,327	282
Derivative contract guarantees	92,050		92,050	79,100	12,950
Sundry receivables	88,943	387	88,556	113,268	(24,325)
Total	3,119,534	300,120	2,819,414	3,619,310	(499,776)
					(13.8)%

Additional details are provided for the most significant items, as follows:

- Tax receivables for €2,654,990k (€3,230,769k the opening balance post Merger), mainly breaks down as follows:
 - €624,875k relating to the advance payment of the insurance tax (provided for by Decree Law 282/2004, as amended by Law no. 205 of 27/12/2017);
 - €1,755,216k for receivables from tax subsidies ("Ecobonus" and "Superbonus") purchased from direct beneficiaries or previous purchasers, which can be recovered by offsetting them against future payments (€1,082,306k at 01/01/2024 post Merger);
 - €174,396k for the amounts paid in connection with the substitute tax on the mathematical provisions, established by Decree Law 209 of 25 September 2002, recovered in conformity with the mentioned regulations;

- €5,035k for withholdings;
- €12,583k for claims of reimbursement of foreign tax receivables;
- €68,193k relating to tax receivables corresponding to the VAT balances of the companies in the Unipol VAT Group.
- Receivables from Group companies for €213,811k. These include €88,495k in receivables relating to the group tax consolidation due from group companies which individually have a payable IRES position net of payments on account.
- Receivables from the Company Mutuelle du Mans amounted to €15,227k, with a −€ 117k reduction compared to the opening balance post Merger. This receivable regards the guarantee on the adequacy of the technical provisions at 31 December 2004 of the companies MMI Danni and MMI Assicurazioni, acquired in 2005, issued at the time of their purchase from Mutuelle du Mans. Based on the agreements currently in force, as amended by the settlement agreement signed on 3 November 2017, MMA had undertaken to pay to Unipol the difference between the net amount paid and the value of the provisions at 31 December 2004 (the net amount paid being the algebraic sum of claims paid, direct expenses, direct settlement expenses, indirect settlement expenses, amounts recovered from policyholders and reinsurers' shares), validated by an independent Auditor (KPMG). The receivable is secured by a bank guarantee on first request for the initial amount of €29,823,750 then reduced following the payments made in the meantime to €18,171,750. The guarantee covers MMA's commitment to the obligation for periodic settlement of the additional differential that may be noted by the Auditor, no later than 3 months from the end of each half, with respect to the net amount paid after 30 June 2014, net of the relative periodic payments received.
- Receivables from the Roadway Accident Victims Fund that amounted to €62,609k, €397k of which derived from the excess contribution advance paid in January 2024 over the amount actually due and €62,212k from claims settlement activity;
- Payments made as cash collateral to safeguard transactions in derivatives totalling €92,050k.

Sundry receivables, which amounted to €88,943k net of total write-downs of €136,697k, specifically include:

- Receivable from Avvenimenti e Sviluppo Alberghiero (a wholly-owned subsidiary of Im.Co.) that amounted to
 €103,158k, of which €101,665k as advances paid by Milano Assicurazioni pursuant to a contract for the
 purchase of future property pertaining to a property complex in Rome, Via Fiorentini, written down
 completely in prior years;
- Items awaiting financial settlement for €31,928k, of which receivables from Finitalia for €13,848k for lending to agents and policyholders for the underwriting of instalment policies;
- Disputed receivables due from agents of €29,865k against which value adjustments totalling €25,106k were recognised;
- Receivables for €16,277k from providers as provisions for claims management expenses.

Section 6 - Other assets (item F)

The balance of this item at 31 December 2024 was €2,573,964k. The breakdown and change compared with the previous year are summarised in the following table:

Amounts in €k	2024	2023	Change on 2023	01/01/2024 post Merger	Change on 01/01/2024 post Merger
F.I Property, plant and equipment and inventories	88,561	506	88,055	76,189	12,372
F.II Cash and cash equivalents	1,273,290	822,221	451,069	253,740	1,019,550
F.IV Other assets	1,212,113	225,696	986,417	1,106,483	105,630
Total	2,573,964	1,048,423	1,525,541	1,436,412	1,137,552
					79.2%

3

Property, plant and equipment and inventories recorded in item F.I are considered long-term assets. The balance at 31 December 2024, which totalled €88,561k, is net of the relevant accumulated depreciation as per the following table:

			Changes due	Other
Amounts in €k	2024	2023	to merger	changes
Office furniture and machines and internal means				
of transport	54,382		49,858	4,524
Movable assets entered in public registers			0	0
Plant and equipment	29,270		21,446	7,824
Inventories and sundry goods	4,910	506	4,380	24
Total	88,561	506	75,683	12,372

Cash and cash equivalents (item F.II) amounted to €1,273,290k (€253,740k the opening balance post Merger, net of cash and cash equivalents absorbed by the purchases of UnipolSai shares carried out as part of the Merger), €1,273,269k of which refers to current account deposits (€253,709k the opening balance post Merger) and €21k to cash and revenue stamps.

Cash and cash equivalents include bank current accounts in currencies other than the euro (mainly US dollars, Swiss francs, British sterling and Japanese YEN) for a value of $\[\]$ 41,268k and credit balances in postal current accounts totalling $\[\]$ 4,330k. The balance of the item includes the net fees accrued and not yet paid at the end of the period.

Sundry assets (item F.IV.2) amounted to €1,212,113k at year end (€1,106,483k was the opening balance post Merger, showing a 9.5% increase).

The breakdown and change compared with the previous year are summarised in the following table:

Amounts in €k	2024	2023	Change on 2023	01/01/2024 post Merger	Change on 01/01/2024 post Merger
Technical entries on claims	104,734		104,734	99,622	5,112
Attachments for claims	27,542		27,542	25,033	2,509
Non-Life/Life connection account	25,582		25,582	7,060	18,522
Advances on portfolio indemnities	34,991		34,991	30,418	4,573
Real estate expense to recover	11,812		11,812	8,180	3,633
Financial Assets	13,439		13,439	38,366	(24,927)
Items to be settled and transitional accounts	22,969		22,969	22,634	336
Deferred tax assets	872,716	225,687	647,029	858,018	14,698
Sundry assets	98,328	9	98,319	17,153	81,175
Total	1,212,113	225,696	986,417	1,106,483	105,630
					9.5%

Note that technical items on claims included the amount of the "handler lump-sum" to recover, amounting to €91,379k (€89,616k the post merger aggregated figure).

The item "Financial assets", amounting to €13,439k, included the offsetting item from the valuation of transactions in derivative financial instruments outstanding at 31 December 2024 equal to €3,277k, which refer to:

- contra-item of forward currencies for €685k;
- contra-item of asset swaps for €2,591k;
- contra-item of interest rate swaps for €2k.

The item also included €10,162k referring to the margins paid to JP Morgan as the clearing broker of the Interest Rate Swap transactions cleared at the London Clearing House Clearnet.

Deferred tax assets amounted to €872,716k.

The changes in the receivable for deferred tax assets that took place in the period are summarised in the following table:

Amounts in €k

Deferred tax assets	2024
Opening balance	225,687
Effect of Merger	632,331
Increases during the period	113,781
Uses during the period	(196,417)
Other changes	97,334
Total	872,716

The additional information on deferred tax assets is provided in the statement (drawn up pursuant to Art. 2427, paragraph 1, point 14 of the Civil Code) provided in section 21 of the Income Statement.

Section 7 - Accruals and deferrals (item G)

Item G "Accruals and deferrals" showed a total balance at 31 December 2024 of \le 394,258 k with a decrease of \le 19,618k compared to the opening balance post Merger (-4.7%).

The breakdown into accruals and deferrals follows:

Amounts in €k	Accruals	Deferrals	Total
G.1 Interest	343,267		343,267
G.2 Rental income		4,660	4,660
G.3 Other accruals and deferrals		46,331	46,331
Total	343,267	50,991	394,258

Item G.1 "interest", which amounted to €343,267k (€366,548k the opening balance post Merger), is mostly made up of accruals on securities for €325,805k, accruals on derivatives totalling €8,894k and accruals on intercompany loans for €8,393k.

Prepayments on rental fees totalled €4,660k.

Item G.3 "other accruals and deferrals", which amounted to €46,331k (€43,816k the opening balance post Merger), breaks down as follows:

- expense deferrals on long-term loans totalling €9,920k;
- overhead deferral for €25,221k;
- prepayments on technical items for €6,112k;
- other deferrals individually insignificant for €5,078k.

Statement of Financial Position - Liabilities

Section 8 - Shareholders' Equity (item A)

Movements in shareholders' equity recognised during the year with respect to the previous year are set out in detail in the attached statement of changes in shareholders' equity, included in the section "Additional tables appended to the Notes to the Financial Statements".

A statement of use and availability of equity reserves has also been annexed, as required by Art. 2427, paragraph 1, no. 7-bis of the Civil Code.

The share capital and equity reserves at 31 December 2024 totalled €6,301,257k.

At 31 December 2024, the share capital amounted to €3,365,292k (unchanged compared to the previous year), subscribed and fully paid-up, consisting of 717,473,508 ordinary shares, all with no nominal value.

As decided by the Shareholders' Meeting of 24 April 2024, taking into account the treasury shares held in the portfolio at the coupon date, a total dividend of €272,634k was distributed and €105,186k was allocated to the extraordinary profit reserve.

Details of the equity reserves, which at 31 December 2024 totalled €2,935,965k, are provided in the following table:

Amounts in €k

Item	•	2024	2023	Change. on 2023
A.II	Share premium reserve	1,345,677	1,345,677	2023
			1,345,0//	_
A.III	Property revaluation reserve	96,559		96,559
A.IV	Legalreserve	673,058	673,058	
A.VII	Other reserves	834,727	416,468	418,259
	Mergerreserve	409,605		409,605
	Extraordinary reserves	425,123	416,468	8,655
A.X	Negative reserve for treasury shares	(14,058)	(1,438)	(12,619)
Total		2,935,965	2,433,765	502,199
				20.6%

The negative reserve for treasury shares in portfolio incorporated the Unipol Gruppo shares previously owned by UnipolSai and was adjusted following the transactions made in relation to the Compensation plans based on financial instruments for senior executives

Section 9 - Subordinated liabilities (item B)

Subordinated liabilities consisted of bonds issued by UnipolSai Assicurazioni and amounted to €1,750,000k at the date on which the Merger became effective for accounting purposes. As specified in more detail in the Management Report, during the year an equity instrument with a Tier 2 subordination level was issued with a value of €750,000k, and subsequently a perpetual subordinated instrument classified in Tier 1 own funds was redeemed in advance for a value of €750,000k. The total value of subordinated liabilities at 31 December 2024 was unchanged compared to the opening balance post Merger and related to:

- €500,000k for hybrid bond loans;
- €1,250,000k for subordinated bond loans.

The main characteristics of the subordinated liabilities are given below:

- €500,000k subordinated bond loan with indefinite maturity issued on 27 October 2020 and listed on the Luxembourg Stock Exchange with option of early repayment subject to the authorisation of the Supervisory Authority starting from the tenth year. Interest at the fixed rate of 6.375% accrues on the loan for the first ten years and the coupon will be variable and based on the 5Y Mid-Swap rate plus a spread of 674.4 basis points. The loan has characteristics such that it can be calculated amongst the elements forming the Solvency margin and has a comparable subordination level to Restricted Tier I. The interest accrued at 31 December 2024 amounted to €31,912k.
- €500,000k subordinated 10-year bond loan issued on 1 March 2018 and listed on the Luxembourg Stock Exchange. Interest at a fixed rate of 3.875% accrues on this loan. The loan has characteristics such that it can be calculated amongst the elements forming the Solvency margin, has a comparable subordination level to Tier II. The total interest for the year at 31 December 2024 was €19,384k.
- €750,000k subordinated 10-year bond loan issued on 23 May 2024 in dematerialised form, centralised at Euronext Securities and listed on the Luxembourg Stock Exchange. Interest at the fixed rate of 4.9% accrues on this loan. The loan has characteristics such that it can be calculated amongst the elements forming the Solvency margin, has a comparable subordination level to Tier II. The total interest for the year at 31 December 2024 was €22,453k.

The total amount of interest for the year at 31 December 2024, including that relating to the subordinated bond with an original value of $\[< 750,000 \]$ issued on 18 June 2014 and repaid early on 18 June 2024, as set forth in the "Information on significant events" section, amounted to $\[< 93,661 \]$ k.

Section 10 - Technical provisions (items C.I - Non-Life business and C.II - Life business)

The breakdown of technical provisions and their changes are summarised in the following table:

Amounts in €k	2024	2023	Change on 2023	01/01/2024 post Merger	Change on 01/01/2024 post Merger
Non-Life premium provision	3,291,624		3,291,624	3,194,193	97,431
Non-Life claims provision	10,908,911		10,908,911	11,377,081	(468,170)
Other Non-Life business provisions	69,890		69,890	54,158	15,733
Life business technical provisions	25,814,662		25,814,662	25,848,967	(34,306)
Life business - amounts payable	242,017		242,017	259,660	(17,643)
Total	40,327,104		40,327,104	40,734,059	(406,955)
					(1.0)%

Non-Life business technical provisions

The Non-Life business technical provisions at 31 December 2024 totalled €14,270,425k (-€355,007k compared to the opening balance post Merger) and were formed in observance of ISVAP Regulation no. 22 of 4 April 2008 as amended (hereafter defined "Regulation"), issued in implementation of Art. 37, paragraph 1 of Decree Law 209/2005.

Premium provision

Amounts in €k

7- Goods in transit

10- Land Vehicle TPL

11- Aircraft TPL

12- Marine TPL

13- General TPL

16-Pecuniary losses

17- Legal expenses

Total direct business

Indirect business

Total

18- Assistance

14- Credit

15-Bonds

9- Other damage to property

8-Fire

The premium provision amounted to €3,291,624k (+3.1% compared to the opening balance post Merger), and consists of:

- €3,152,024k for premium provision for unearned premiums and supplementary provisions;
- €16,238k for premium provision for unexpired risks;
- €123,361k for indirect insurance premium provision.

Details of the premium provision for unearned premiums and of supplementary provisions broken down by class are given in the following statement:

Unearned

5,716

16,041

16,238

1,003

1<u>7,24</u>1

621,047

291,961

995,126

754

4,340

82

276,480

80,544

28,958

32,284

69,034

3,152,024

3,274,382

122,358

Total
240,736
21,553
480,253
272
344
2,738

5,716

637,088

291,961

995,126

754

82

4,340

276,480

80,544

28,958

32,284

69,034

123,361

3,168,262

3,291,624

_Class	premiums and supplementary provisions		
1- Accident	240,736		
2- Health	21,553		
3- Land Vehicle Hulls	480,253		
4- Railway rolling stock	272		
5- Aircraft	333	11	
6-Marine Vessels	2,552	187	

The premium provision for unearned premiums was calculated for each risk according to the "pro rata temporis" method, which involves deferring a portion of premium proportionate to the hedge time lacking until the receipt expires.

Then the directly chargeable acquisition costs are deducted in order to calculate the premium provision. They are calculated based on the percentage incidence, compared to gross premiums written, of expense items relating to acquisition commissions, overcommissions and other items incurred during the year.

As for the supplementary provisions of the premium provision:

the bonds supplementary provision, which amounted to €41,221k, was calculated on the basis of Articles 10
and 11 of Annex no. 15 to ISVAP Regulation no. 22 of 4 April 2008 and subsequent amendments and
integrations (€39,554k the opening balance post Merger);

- the supplementary provision for insurance covering damages caused by natural disasters consisting of
 earthquake, seaquake and volcanic eruption amounted to €463,007k (€411,725k the opening balance post
 Merger) and was calculated on the basis of Art. 16 of Annex no. 15 to ISVAP Regulation no. 22 of 4 April 2008
 and subsequent amendments and integrations;
- the supplementary provision for insurance covering damages caused by hail was calculated on the basis of Articles 12 and 13 of Annex no. 15 to ISVAP Regulation no. 22 of 4 April 2008 and subsequent amendments and integrations. Based on the verifications performed, it was not necessary to allocate any additional amounts to that provision, like what took place at 31 December 2023;
- the allocation regarding the provision for unexpired risks, corresponding to €16,238k, was calculated on the
 basis of Art. 8 of Annex no. 15 of ISVAP Regulation no. 22 of 4 April 2008 and subsequent amendments and
 integrations (empirical method), based on the ratio of claims to premiums pertaining the current generation
 recorded in the reporting year and measured also taking into account values gathered from the ratio in
 previous years;
 - The instalments falling due are calculated by adding up all the portions of premium still unissued until the year is completed. To measure the claims to premium ratio, the Company considered as a basis the average of the values recorded in the last three financial statements. Only in the case in which this result was higher than 100% was a provision for unexpired risks set aside. The provision is equal to the sum that allows the balance between premium provisions plus instalments falling due and the expected costs to be re-established. Based on these calculations, the provision was made to the Health, Marine Vessels and Fire classes, the classes where the expected claims exceed the value of the premium provision plus the instalments due.
- the supplementary provision in the credit class was determined on the basis of the provisions of Annex no.15-bis to ISVAP Regulation no. 22 of 4 April 2008 and subsequent integrations and amendments, and Article 4 of Ministerial Decree of 23 May 1981. Based on the verifications performed, it was not necessary to allocate any additional amounts to that provision, like what took place in the previous year.

Other provisions

- The provision for profit sharing and reversals (item C.I.3) amounted to €9,375k. The increase compared to the opening balance post Merger was €5,851k (+166.0%) and was calculated according to the provisions of Art. 45 of Annex no. 15 of ISVAP Regulation no. 22 of 4 April 2008 and subsequent amendments and integrations, taking into account the amounts to pay to policyholders and beneficiaries of the contracts by way of technical profit sharing and premium reversal.
- Other technical provisions (item C.I.4) amounted to €968k (€752k the opening balance post Merger). They consist of the direct business ageing provision calculated on the basis of Articles 42, 43 and 44 of Annex no. 15 to ISVAP Regulation no. 22 of 4 April 2008 and subsequent amendments and integrations in the amount of €260k (€349k the opening balance post Merger) and the indirect business ageing provision in the amount of €708k (€402k the opening balance post Merger).
 - All health insurance contracts part of the Italian portfolio not having the characteristics set forth in Art. 43 of Annex no. 15 of ISVAP Regulation no. 22 of 4 April 2008 and subsequent amendments and integrations were selected and left out of the calculation when determining the direct business ageing provision. The gross premiums of 2024 relating to the remaining portfolio amounted to €2,603k.
 - The flat rate of 10% was applied on these premiums. This rate is considered sufficient considering the low average contractual duration of the policies in portfolio (5 years) and since there is no long-term "whole life" product.
- The equalisation provisions (item C.I.5), which amounted to €59,547k (€49,882k was the amount of the opening balance post Merger) included €59,066k of the equalisation provision for risks of natural disasters aimed at offsetting the trend of claims over time and formed based on Art. 37 of Decree Law 209/2005, €123k for the credit insurance equalisation provision and the remaining €358k for the other technical provisions of indirect business. The increase compared to the opening balance post Merger was mainly due to the replenishment of the provision relating to the Fire class for €5,175k and the increase in the provision relating to the Land Vehicle Hulls class for €3,828k.

The breakdown by class of the direct business equalisation provisions is provided in the following table:

3

Amounts in €k	2024
1- Accident	4,196
2-Health	10
3- Land Vehicle Hulls	40,315
4- Railway rollingstock	26
5-Aircraft	204
6- Marine Vessels	783
7- Goods in transit	2,718
8-Fire	5,175
9- Other damage to property	5,000
14- Credit	123
16- Pecuniary losses	288
18- Assistance	350
Total	59,188
Indirect business	358
Total	59,547

Claims provision

The direct business claims provision amounted to €9,883,789k, a decrease of €475,383k compared to the post merger aggregated figure of €10,359,172k (the reserve attributable to reinsurers amounted to €520,738k with a change of -€326,245k compared to the opening balance post Merger) and consisted of:

- €8,051,465k for compensation and direct expenses (€8,643,750k the opening balance post Merger);
- €1,166,195k for the provision for claims incurred and reported late (€1,065,123k the opening balance post Merger);
- €666,129k for settlement expenses (€ 650,299k the opening balance post Merger).

The volume of 2024 direct business claims provisions was lower than in 2023. The decline resulted from the positive run-off of claims relating to atmospheric events in 2023, whose estimates in the 2023 reserve proved to be more than adequate, and the positive stability of the claims provision of previous years for the main classes, which showed substantial savings on claims paid in the period. The claims provisions were also adjusted by considering the tables updated by the Court of Milan for assessments of non-financial damage. The effects on provisions for the claims still to be settled were absorbed by the buffer established in previous years, while the average cost for the year was increased to incorporate the potential effects on new claims.

In indirect business, the reserve amounted to €1,025,122k (€1,017,909k the opening balance post Merger).

The claims provision for direct business is calculated with the so-called inventory method together with assessments made with statistical-actuarial methodologies, as established by Art. 24 of Annex no. 15 of ISVAP Regulation no. 22 of 4 April 2008 and subsequent amendments and integrations. Upon opening of the claims an estimate of reference is proposed on the system that the adjuster is required to accept until when he/she has information that allows him/her to make a more detailed appraisal of the claim.

The provisions are continuously updated. The adjuster must update the reserve each time he/she learns of information that causes a considerable shift in the value of the position in question since it affects the liability or the value of the damage.

The update of the provisions is monitored with the creation of an automatic ageing report that is triggered when some conditions (no estimate, reopening, change in outcome) occur or by the fact that a given number of months has elapsed, variable depending on the class, over which the adjuster must update the valuation of the provision.

The final quantification of the total amount to record on the financial statements is determined by, where applicable, also resorting to statistical-actuarial methodologies carried out by the management structure in conformity with regulations in force. More specifically, evaluations deriving from the trend of the property/persons mix, the settlement rate and the average cost of the previous year are used for the MV TPL claims for the year. The statistical-actuarial models were adapted to explicitly take into account the inflationary phenomenon.

The indirect settlement expense quantification and attribution procedure involves an analysis by cost centre of the personnel expenses and overheads that catalogues what is attributable to the settlement expenses beforehand. Attribution to the single classes (for the not directly allocated expenses) and to generation for the year is done according to the claims paid.

The provision for direct and indirect settlement expenses was measured by applying, per year of occurrence of the claims, the percentage obtained from the historic analysis of the incidence of the expenses paid on the indemnities to the amount of the provisions estimated at final cost.

The provision for claims incurred but not reported is calculated based on the provisions of Art. 29 of Annex no. 15 of ISVAP Regulation no. 22 of 4 April 2008 and subsequent amendments and integrations, with the frequency of the claims and average cost measured separately.

The final figures recorded in the year with regard to what is forecast at the end of the previous year are also considered for the allocations. For more details on the methods used to calculate the claims provision, please refer to section A of these notes.

The changes in the year in the premium provision components (item C.I.1) and the Non-Life claims provision (item C.I.2) are indicated in Annex 13.

Life business technical provisions

The Life business technical provisions (Class C.II) at 31 December 2024 amounted to a total of €26,056,679k (€26,108,628k the opening balance post Merger). The decrease was €51,949k.

The amount of the technical provisions is adequate for the Company's commitments with the contracting parties, the policyholders and the beneficiaries, and are broken down as follows:

- €25,711,747k relating to the mathematical provision of direct business and the supplementary insurance provisions;
- €240,524k for direct business amounts payable;
- €98,038k relating to the sundry technical provisions, which entirely refer to allocations for future operating expenses;
- €4,416k relating to the provision for profit sharing and reversals;
- €460k relating to the mathematical provision of indirect business;
- €1,493k for indirect business amounts payable.

The provision for direct business amounts payable at the end of the year amounted to €240,524k (€258,602k the post merger aggregated figure), €128,368k of which relating to the previous year.

The changes in the year in mathematical provision components (item C.II.1) and provision for profit sharing and reversals (item C.II.4) are indicated in Annex 14.

The other technical provisions (item C.II.5), which amounted to €98,038k at 31 December 2024 (€98,597k the post merger aggregated figure) entirely referring to allocations for future operating expenses and are broken down by class as follows:

Amounts in €k	2024	2023	Change on 2023	01/01/2024 post Merger	
Class I	80,584		80,584	80,700	(117)
Class III	3,733		3,733	3,146	587
Class IV	314		314	302	12
Class V	13,408		13,408	14,449	(1,041)
Total	98,038		98,038	98,597	(559)

Section 11 - Technical provisions where the investment risk is borne by policyholders (item D.I) and provisions arising from Pension Fund management (item D.II)

This category includes the Life insurance policies where the yield is based on investments or indices for which the policyholder bears the risk. The related mathematical provisions are calculated with reference to the obligations provided by the agreements and are represented with the best possible approximation by the reference assets. The total amount at 31 December 2024 amounted to €8,223,270k, increasing against the opening balance post Merger by €861,844k (+11.7%). With reference to the product types in the portfolio, the amount of the technical provisions breaks down as follows:

Amounts in €k	
Sub-Funds	2024
Index-Linked Policies	528
Unit-Linked Policies	1,402,994
Open Pension Fund	952,113
Closed Pension Funds with Guarantee	5,867,635
Total	8,223,270

Section 12 - Provisions for risks and charges (item E)

Item E states the balances of the provisions specified hereunder:

					30.1%
Total	631,819	6,615	625,204	485,391	146,429
Provision for IVASS penalties	1,759		1,759	1,295	464
Provision for donations	1,257		1,257	1,257	
Solidarity and employee leaving provision	254,442	2,126	252,316	140,296	114,146
Provision for property charges	11,850		11,850	13,000	(1,150)
Provision for future risk and charges	325,803	4,447	321,356	314,479	11,324
Provision for tax risks	34,724		34,724	7,409	27,316
Deferred tax provision	530	42	488	6,103	(5,572)
Post employment benefits and similar obligations	1,455		1,455	1,553	(99)
Amounts in €k	2024	2023	Change on 2023	01/01/2024 post Merger	Change on 01/01/2024 post Merger

The breakdown of changes over the year is provided in the following table:

Amounts in €k

7 th out to the					
Provisions for risks and charges 31/	/12/2023	Change due to Merger	Uses/ Excess	Provisions	31/12/2024
Post employment benefits and similar obligations		1,553	177	78	1,455
Deferred tax provision		6,060	5,537	7	530
Provision for tax risks	42	7,658	1,233	28,256	34,724
Provision for future risks and charges	4,447	310,032	17,566	28,891	325,803
Provision for property charges		13,000	1,150		11,850
Solidarity and employee leaving provision	2,126	138,170	51,058	165,204	254,442
Provision for donations		1,257	850	850	1,257
Provision for IVASS penalties		1,295	227	691	1,759
Total	6,615	479,025	77,798	223,977	631,819

The deferred tax provisions amounted to €530k and referred to the charge expected for taxes that will become due in future years.

Additional information on the deferred tax liabilities is provided in the statement (drawn up pursuant to Art. 2427, paragraph 1, point 14 of the Civil Code) provided in section 21 of the Income Statement.

Provisions for tax risks, €34,724k, included items pertaining to current tax disputes.

The provision for future risks and charges, which amounted to €325,803k showed a net increase of €11,324k compared to the post merger aggregated figure, and mainly consisted of:

- €92,395k for allocations for charges arising from relations with the intermediaries both for items in litigation and for estimated losses on portfolio indemnities to assign (€94,035k the opening balance post Merger);
- €75,629k for cases in litigation given to lawyers (€70,457k the opening balance post Merger);
- €28,000k for any risks linked to equity investments, unchanged compared to the opening balance post Merger;
- €3,647k for disputes with personnel (€4,011k the opening balance post Merger);
- €11,336k for cases in litigation with insurance and reinsurance companies (€3,375k the opening balance post Merger).

The provision for property charges represents the allocation, in view of the estimated costs for reversals that are expected to be required on directly owned properties, and the planning charges to be deducted or to be paid in upcoming years, as well as any other provision relating to potential estimated disputes and/or liabilities. The change recognised was due to uses for costs incurred in 2024 for which the provision was allocated.

The solidarity fund and the employee leaving provision were used for €51,058k against outlays during the year and adjusted to cover future disbursements, following the signing of the new incentive agreements during the current year, as described in more detail in the Management Report in the "Other information" section.

 $The \ movements \ of \ the \ provisions \ for \ risks \ and \ charges \ during \ the \ period \ are \ summarised \ in \ Annex \ 15.$

The contra-items in the income statement to allocations to provisions for risks and charges are primarily the item other expenses and the item income taxes for the year; the solidarity and employee leaving provision in the item extraordinary expenses.

Ongoing disputes and contingent liabilities

Relations with the Tax Authorities

Admission to cooperative compliance regime

In December 2024, UnipolSai Assicurazioni and Unipol Gruppo were admitted to the cooperative compliance regime with the Tax Authorities, retroactively effective as of the 2023 tax period, a regime that continues seamlessly for Unipol Assicurazioni. Admission takes place following the verification by the Tax Authorities of the full adequacy of the Tax Control Framework adopted by the company for the recognition, measurement, management and control of tax risk. The aim is to promote the adoption of enhanced forms of communication and cooperation, based on a relationship between the Tax Authorities and the taxpayer inspired by full transparency with a view to providing certainty with respect to the company's tax risks, which is also achieved by means of constant contact between the two parties.

Tax audits and disputes

While the company adopts behaviours that reduce as much as possible the tax situations that lead to the onset of conflicts, there are in any event disputes. The most significant ones or those that recorded significant developments during 2024 are described below.

The audits initiated or continuing in the course of the year are also described.

Adequate provisions are set aside in the financial statements to cover the risk associated with any higher taxes due.

Unipol Assicurazioni

The IRES and IRAP tax dispute for 2005 and 2006 tax periods of the merged company Aurora Assicurazioni, pertaining mostly to findings relating to specific insurance provisions, was resolved with a judgment in favour of the company by the Lombardy Court of Justice in the second instance in January 2025 in the referral proceedings deriving from the Court of Cassation's ruling of 2023, ordering the full cancellation of the notices of assessment. As a result, the company will have to receive the taxes paid on a provisional basis and not yet reimbursed after the Court of Cassation ruling, totalling €4.4m plus interest.

Unipol Assicurazioni (former UnipolSai)

In April 2024, the Emilia-Romagna Regional Directorate of the Italian Tax Authorities began a targeted audit for the 2019 tax period on UnipolSai for the purposes of direct taxes and VAT, aimed at reviewing extraordinary transactions, trade and financial transactions carried out with non-residents and the correct determination of the tax base. The audit was then extended, limited to IRAP, to the year 2018, for which the draft deed pursuant to Art. 6-bis of the Taxpayers' Charter was received on 17 December for a total of €1.7m in higher taxes. The findings concern the determination of the IRAP tax base with reference to personnel costs. After the end of the year, the settlement proposal procedure was activated in order to check for any possibility of settlement.

A number of disputes are pending for the years from 2010 to 2012 concerning tax on insurance regarding the proper application of the tariff rate on policies against employment risks. The amounts in dispute totalled €1.4m. At present, the disputes for 2010 and 2011 are pending before the Court of Cassation against rulings on the merits completely in favour of the company. For the year 2012, proceedings are pending on appeal against a first instance ruling that cancelled penalties and confirmed the higher tax due.

Commitments deriving from the sale of Unipol Banca

As part of arrangements relating to the sale to BPER Banca of the entire equity investment in Unipol Banca, Unipol Gruppo and UnipolSai committed, inter alia, to indemnifying BPER Banca - on a pro-rata basis in relation to the interest transferred - for losses deriving from specifically identified dispute counterclaims of the Unipol Banca Group outstanding at 31 March 2019 (the "Losses from Dispute Counterclaims"), provided that such losses are effectively and definitively incurred and within the limits and to the extent they exceed, net of tax relief, the related provisions specifically allocated in the consolidated statement of financial position of the Unipol Banca Group at 31 March 2019 (€10m). Similarly, the acquirer BPER is committed to paying an amount to the sellers for any excess of the aforementioned provisions over and above the Losses from Dispute Counterclaims. Provisions deemed suitable were allocated against the commitments described above.

Consob sanction proceedings

By means of communications dated 19 April 2013, Consob commenced two separate sanction proceedings against Fondiaria-SAI and Milano Assicurazioni for charges relating to their respective 2010 consolidated financial statements. Pursuant to Art. 187-septies, paragraph 1 of the Consolidated Law on Finance, Consob notified Ms. Jonella Ligresti and Mr. Emanuele Erbetta, for the offices held in Fondiaria-SAI at the time of the events, of the violation set forth in Art. 187-ter, paragraph 1, of the Consolidated Law on Finance. Fondiaria-SAI is also charged with this violation as a party bearing joint and several liability. It is also charged with the offence set forth in Art. 187-quinquies, paragraph 1, letter a), of the Consolidated Law on Finance for the aforementioned violation of Art. 187-ter, paragraph 1 of the Consolidated Law on Finance by Ms. Jonella Ligresti and Mr. Emanuele Erbetta, acting in the above mentioned capacities.

Consob also made the same charge against Milano Assicurazioni. In this regard, pursuant to Art. 187-septies, paragraph 1 of the Consolidated Law on Finance, the Commission charged Mr. Emanuele Erbetta, for the role he held in the subsidiary at the time of the events, with the violation established in Art. 187-ter, paragraph 1, of the Consolidated Law on Finance. Milano Assicurazioni is also charged with this violation as a party bearing joint and several liability. It is also charged with the offence set forth in Art. 187-quinquies, paragraph 1, letter a), of the Consolidated Law on Finance for the aforementioned violation of Art. 187-ter, paragraph 1 of the Consolidated Law on Finance by Mr. Emanuele Erbetta, acting in the above mentioned capacity.

Fondiaria-SAI and Milano Assicurazioni (currently UnipolSai), assisted by their lawyers, presented their conclusions, asking that the administrative penalties set out in Articles 187-ter, 187-quinquies and 187-septies of the Consolidated Law on Finance not be imposed on the companies. On 20 March 2014, Consob issued a resolution whereby, not deeming that the parties' defences deserved to be accepted, it ordered:

- Jonella Ligresti to pay €250k and to be disqualified from office for four months;
- Emanuele Erbetta to pay €400k and to be disqualified from office for eight months;
- UnipolSai to pay €650k.

UnipolSai provided for the payment of the fines, and also filed an appeal against Ms. Ligresti. Mr. Erbetta directly paid the penalty imposed on him. In any case, UnipolSai challenged the decision before the Court of Appeal of Bologna, which rejected the appeal on 6 March 2015. The Company, assisted by its lawyers, challenged the decision before the Court of Cassation which, on 6 December 2018, rejected the appeal and confirmed the Consob sanctions.

In March 2019, the Company challenged the decision before the European Court of Human Rights (ECHR), asking for the cancellation of the sanction for the breach of the ne bis in idem principle, according to which a person should not be submitted to sanction or judicial proceedings several times for the same fact. The ECHR declared the appeal admissible but has not yet scheduled the hearing.

IVASS assessments

By letter sent on 15 May 2023, IVASS announced the start of a tax inspection of Unipol Gruppo to verify the operations of the corporate governance system of the Company, also in its capacity as ultimate Italian parent company, including relations with the subsidiaries and the role played by the latter, with particular reference to UnipolSai Assicurazioni SpA, in the context of group corporate governance (the "Governance Inspection"). As a result of the inspections, with a report received on 25 July 2024, IVASS submitted findings against the Company along with a tax demand. Considering that the findings raised by IVASS are unfounded and therefore absolutely not acceptable, in a note dated 23 October 2024 Unipol Gruppo sent its considerations regarding the findings, along with its counter-arguments concerning the tax demand. The procedure relating to the Governance Inspection is still in progress.

3

By letter sent on 2 October 2023, IVASS announced the start of additional tax inspections of Unipol Gruppo to verify the management and coordination activities carried out with respect to the Group companies in relation to Non-Life and Life reserving, as well as the control and monitoring activities carried out as ultimate Italian parent company (the "Reserving Inspection"). By a subsequent letter sent to the Company on 16 January 2024, IVASS ordered an expansion of the Reserving Inspection activities, specifically establishing that the inspections under way at Unipol Gruppo should be extended to verification of the pre-emptive recovery plan pursuant to IVASS Regulation no. 38/2018 (Articles 83 and 84). As a result of the inspections, with a report received on 25 July 2024, IVASS submitted findings to which the Company replied with a note of 23 October 2024 containing its considerations in that regard. While considering that the findings submitted by IVASS are unfounded and therefore absolutely not acceptable, Unipol Gruppo has implemented specific improvement actions with a view to continuously improving the efficiency of the Group's processes and activities.

Ongoing disputes with investors

Writs of summons by shareholders of La Fondiaria Assicurazioni (takeover bid legal cases)

From 2003 onwards, a number of La Fondiaria Assicurazioni shareholders initiated a series of legal proceedings claiming, albeit on different legal grounds and justifications, compensation for damages allegedly suffered due to failure to launch the takeover bid on Fondiaria shares by SAI Società Assicuratrice Industriale in 2002.

On the whole, 16 proceedings were brought against the Company; 14 of these were settled at various degrees and stages of the proceeding, while one was extinguished when the first instance court's decision handed down in favour of the Company became definitive, as the opposing party failed to appeal it.

At 31 December 2024, only one case was still pending, with reference to which, on 9 January 2025, a settlement agreement was formalised resulting in the settlement of the proceedings.

Other ongoing proceedings

UnipolSai Assicurazioni SpA has for some time been a party in legal proceedings referring to events occurring during the previous management of Fondiaria-SAI and Milano Assicurazioni. As described in greater detail in the financial statements of previous years, the criminal proceedings were all settled with acquittal or dismissal. Two civil proceedings also ended with final judgments for the acquittal of UnipolSai with respect to all compensation claims.

At 31 December 2024, five civil proceedings were still pending, lodged by several investors which, in brief, claimed that they had purchased and subscribed Fondiaria-SAI shares as they were prompted by the information in the prospectuses published by Fondiaria-SAI on 24 June 2011 and 12 July 2012 in relation to the increases in share capital under option resolved by the company on 14 May 2011, 22 June 2011 and 19 March 2012 respectively, and in the financial statements of Fondiaria-SAI relating to the years 2007-2012. UnipolSai (formerly Fondiaria-SAI) appeared in all civil proceedings and disputed the plaintiffs' claims.

Specifically, on 18 May 2017 the Court of Milan partially upheld the compensation claims of one shareholder. The Company appealed against the sentence before the Milan Court of Appeal, which only partially accepted the appeal. The Company therefore appealed the sentence before the Court of Cassation which, on 23 December 2024, rejected the appeal, as well as the shareholder's cross-appeal.

The Court of Rome, with a sentence published on 12 May 2020, vice versa fully rejected the compensation claims submitted by another investor with respect to the share capital increases noted above. The sentence was challenged before the Court of Appeal of Rome which, with a judgment dated 2 May 2022, rejected the investor's appeal in full, confirming the first instance judgment. The shareholder first filed a summons for revocation of the sentence of the Court of Appeal of Rome, which was rejected on 14 October 2024 with an order to pay costs; the shareholder then appealed the sentence also before the Court of Cassation, which has not yet set the hearing for discussion.

In another case pending on the same issues, the Court of Milan accepted the compensation claims of another investor, with a judgment dated 20 March 2019. The judgment, following an appeal by the Company, was fully reversed by the Court of Appeal of Milan with a judgment dated 22 October 2020. The opposing party has appealed to the Court of Cassation, which has not yet scheduled a hearing.

On 15 February 2021, the Court of Milan partially upheld the compensation claims of other shareholders. After being appealed by the Company, the judgment was overruled in full by the Milan Court of Appeal with a judgment dated 14 April 2023.

The appeal judgment has been challenged by the opposing parties before the Court of Cassation, which has not yet scheduled a hearing.

Two other judgements, which relate to the same issues, are still pending before the Court of Milan, which, at the hearing of 11 September 2024, reserved the case for judgement.

Provisions deemed suitable were made in relation to the disputes with investors described above.

Relations with the Antitrust Authority

On 26 November 2020, the Antitrust Authority notified UnipolSai Assicurazioni of the initiation of preliminary proceedings concerning MV TPL claims settlement, characterised by an alleged hindrance of the right of consumers to access the relevant deeds and the failure to specify the criteria for the quantification of damages in the phase of formulating the compensation offer. On 16 April 2021, the Antitrust Authority then notified the objective extension of these proceedings, claiming failure to comply with the terms of Art.148 of the Private Insurance Code for the settlement/challenge of MV TPL claims.

UnipolSai deems these charges to be completely unfounded and, to protect its rights, has appointed its lawyers to represent it in the proceedings, which closed with a decision received by UnipolSai on 8 August 2022, whereby the Antitrust Authority imposed a penalty of €5m. Since UnipolSai does not deem the conclusions of the Authority to be acceptable in any way, it appealed against this decision before the Lazio Regional Administrative Court (TAR).

The case was suspended by order dated 13 September 2023 of the Lazio Regional Administrative Court, pending a ruling by the European Court of Justice, as part of another case, on a preliminary issue relevant to the Lazio Regional Administrative Court decision concerning the Antitrust Authority's failure to comply with the terms for launch of the investigation.

On 30 January 2025, the European Court of Justice published the expected ruling and, at the Company's request, a hearing was scheduled for 21 May 2025 to continue the proceedings before the Regional Administrative Court.

Deposits received from reinsurers (item F)

The item comprised the deposits set up as guarantee at the Company in connection with the risks ceded and retroceded, which fell from €129,365k (the opening balance post Merger) to €119,616k at the end of 2024, marking a €9,749k decrease (-7.5%).

What has been explained for the receivables (section 2, point 2.4, item C.IV) applies to the relevant duration.

Section 13 - Payables and other liabilities (item G)

The balance of this item at 31 December 2024 was €4,865,333k, which increased by €220,674k with respect to the opening balance post Merger (+4.8%). The breakdown is summarised in the following table:

- 4	 ints	2	$-\alpha I$

						4.8%
Total		4,865,333	3,611,118	1,254,215	4,644,659	220,674
G.IX	Other liabilities	1,031,127	22,010	1,009,117	905,744	125,382
G.VIII	Other payables	1,178,107	1,187,064	(8,958)	1,157,079	21,028
G.VII	Post-employment benefits	26,200	44	26,157	26,652	(451)
G.VI	Sundry loans and other financial payables	33,439		33,439	2,290	31,149
G.III	Bond loans	2,402,000	2,402,000		2,402,000	
G.II	Payables arising from reinsurance	82,605		82,605	73,067	9,538
G.I	Payables arising from direct insurance business	111,855		111,855	77,828	34,027
Items		2024	2023	Change on 2023	01/01/2024 post Merger	Change on 01/01/2024 post Merger

Payables arising from direct insurance business (item G.I) included payables to companies for €12,817k, to agents for €38,749k, to policyholders for advance premiums for €43,370k and to guarantee funds for policyholders for €16,919k. Payables arising from reinsurance business (item G.II) referred to reinsurance companies for €79,054k and to reinsurance intermediaries for €3,551k.

Item G.III "Bond loans" relates to three senior unsecured bonds, listed on the Luxembourg Stock Exchange, with a total nominal value of €2,402,000k and the following characteristics:

- €1,000,000k nominal value, 3% fixed rate, 10-year duration, maturity in 2025;
- €500,000k nominal value, 3.5% fixed rate, 10-year duration, maturity in 2027;
- €902,000k nominal value ("green" seniorbond loan), 3.25% fixed rate, 10-year duration, maturity in 2030, issued in two tranches in 2020 for a total nominal value of €1,000,000k and repurchased in different tranches during the second half of 2022 and the first half of 2023 for a total nominal value of €98,000k.

The issues described above were implemented as part of the Euro Medium Term Notes (EMTN Programme) of Unipol Gruppo, with a maximum total nominal amount of €3bn, established in December 2009 for €2bn and increased to €3bn in September 2020.

Item G.VI "sundry loans and other financial payables", which amounted to €33,439k at 31 December 2024, referred entirely to financial payables. In particular, the item comprises €28,824k relating to premiums collected on put options on indices, €4,372k relating to two cross currency swaps and €243k for the premium collected on a swaption.

The changes that took place in the period regarding post-employment benefits (item G.VII), which amounted to €26,200k, are detailed in Annex 15.

The uses regarding this fund were mainly represented by settlements made totalling €31,281k.

Of the other payables (item G.VIII), which amounted to €1,178,107k, up by €21,028k compared to the opening balance post Merger, note:

- item G.VIII.1 "payables for policyholders' tax due", which at 31 December 2024 presented a balance of
 €156,160k and consisted of the amounts due for insurance tax (€126,006k) and the payable to the National
 Health Service (€30,154k);
- item G.VIII.2 "sundry tax payables", which at 31 December 2024 presented a balance of €116,344k and consisted primarily of tax consolidation payables of €56,473k, personnel tax payables equal to €15,025k and payables for other withholding taxes, totalling €17,169k;
- item G.VIII.3 "other social security charges payable" had a balance of €39,711k and comprised mainly the national insurance fund for agents payables that amounted to €19,176k and payables to INPS amounting to €19,892k:
- item G.VIII.4, "sundry payables", whose breakdown and major changes follow:

_Amounts in €k	2024	2023	Change on 2023	01/01/2024 post Merger	Change on 01/01/2024 post Merger
Trade payables	53,474	428	53,047	54,522	(1,047)
Claims management	15,003		15,003	19,878	(4,875)
Group companies	715,840	1,185,022	(469,182)	816,222	(100,382)
Financial intermediaries	54,230		54,230	23,570	30,660
Guarantee deposits and advances paid	10,359		10,359	8,087	2,272
Other	16,985	536	16,449	20,005	(3,019)
Total	865,892	1,185,986	(320,094)	942,284	(76,392)
					(2.1)%

These are mainly short-term payables; the changes that took place during the year, on one hand, pertain to normal development of the Company's business.

Payables to Group companies mainly related to cash pooling relationships for €659,691k (€676,533k the opening balance post Merger) and tax consolidation relationships for €23,401k (€18,199k the opening balance post Merger). Payables to financial intermediaries referred to payments received as cash collateral to secure derivative transactions.

Item G.IX, "other liabilities", amounted to €1,031,127k at 31 December 2024 (+€125,382k compared to the opening balance post Merger).

The breakdown and change compared with the previous year are summarised in the following table:

Amounts in €k	2024	2023	Change on 2023	01/01/2024 post Merger	Change on 01/01/2024 post Merger
Commissions for premiums under collection	100,019		100,019	121,146	(21,127)
Financial liabilities	131,998		131,998	111,371	20,626
Provisions for personnel costs	217,371	18,960	198,410	198,441	18,930
Incentives and contributions to the agency network	222,544		222,544	179,520	43,024
Invoices receivable	158,659	3,049	155,609	146,087	12,571
Non-Life/Life connection account	25,582		25,582	7,060	18,522
Technical reinsurance entries	15,849		15,849	32,245	(16,396)
Liabilities pertaining to the technical accounts	69,984		69,984	77,446	(7,462)
Sundry liabilities	89,122		89,122	32,429	56,693
Total	1,031,127	22,010	1,009,117	905,744	125,382
					13.8%

Financial liabilities for €131,998k are broken down as follows:

- contra-item of asset swaps for €53,846k;
- contra-item of interest rate swaps for €6,181k;
- contra-item of forward currencies for €36,361k;
- net variation margins collected amounting to €35,610k.

Section 14 - Accruals and deferrals

Item H "Accruals and deferrals" showed a total balance at 31 December 2024 of €83,744k with a decrease of €2,080k compared to the opening balance post Merger (-2.4%).

The breakdown of the item follows:

_Amounts in €k	2024	2023	Change on 2023	01/01/2024 post Merger	Change on 01/01/2024 post Merger
Financial derivatives	5,675		5,675	3,363	2,312
Interest on Life policy loans	66		66	77	(11)
Rents/sub-rentals	15		15	31	(16)
Interest on subordinated loans	77,852	36,384	41,468	81,588	(3,736)
Other accruals and deferrals	136		136	764	(628)
Total	83,744	36,384	47,360	85,824	(2,080)
					(2.4)%

The breakdown between accruals and deferrals is shown in the following table:

Amounts in €k	Accruals	Deferrals	Total
H.1 Interest	83,593		83,593
H.2 Rental income		15	15
H.3 Other accruals and deferrals		136	136
Total	83,593	151	83,744

No long-term accruals and deferrals are reported.

Section 15 - Assets and liabilities relating to Group companies and other investees

The details of the assets and liabilities relating to Group companies and other investees are provided in Annex 16. Please refer to the Management Report as well.

Section 16 - Receivables and payables

The balances of the receivables and payables recorded under items C and E of the assets and item G of the liabilities are shown in the following table, with those due after the next year and those due after five years separated for each category.

With regard to item F of the liabilities (Deposits received from reinsurers) and referring to what is stated in the relevant paragraph, the payables recorded therein are considered all due within the following year.

	Balance at	Amount due	Amount due
Amounts in €k	31/12/2024	beyond 31/12/2025	beyond 31/12/2029
Loans			
Loans to subsidiaries	695,000	695,000	10,000
Loans to associates	6,015	6,015	-
Loans on policies	9,850	6,224	4,025
Other loans	11,573	10,625	2,563
Total	722,439	717,864	16,588
Receivables			
Receivables from policyholders	602,459	-	-
Insurance intermediaries	929,181	404,914	240,576
Insurance company current accounts	23,080	693	22
Policyholders and third parties for amounts to be recovered	180,662	-	-
Companies and insurance and reinsurance intermediaries	333,371	-	-
Other receivables	3,119,534	1,335,124	40,500
Total	5,188,287	1,740,731	281,099
Deposits received from reinsurers	119,616	-	
Payables			
Payables arising from direct insurance business	111,855	-	-
Payables arising from reinsurance	82,605	-	-
Bond loans	2,402,000	1,402,000	902,000
Sundry loans and other financial payables	33,439	-	-
Other payables	1,178,107	2,612	2,559
Total	3,808,006	1,404,612	904,559

Section 16 bis - Individual pension schemes

At 31 December 2024, Unipol Assicurazioni had an individual pension scheme in place, as set forth in Art. 13, paragraph 1 of Italian Legislative Decree 252/05, called "Unipol Previdenza Futura", of the multi-segment type with performance connected, in the accumulation phase, with the segregated fund Previattiva Unipol and/or with the PreviGlobale internal fund prices.

The resources relating to the individual pension schemes form an independent and separate equity within the Company.

Section 17 - Guarantees, commitments, potential liabilities and other memorandum accounts

The total balance at 31 December 2024, which amounted to €68,714,383k (+€6,212,197k compared to the opening balance post Merger), is mostly made up of securities deposited with third parties (€58,422,184k) and of the commitments account (€7,799,101k).

3

Amounts in €k	2024	2023	Change on 2023	01/01/2024 post Merger	Change on 01/01/2024 post Merger
Guarantees given: Sureties	1,113,589	8	1,113,581	1,110,395	3,194
Guarantees given: Other guarantees	281	127,332	(127,051)	127,614	(127,332)
Guarantees given: Collateral	413,425	25,151	388,274	274,978	138,447
Guarantees received: Sureties	83,323		83,323	84,666	(1,343)
Guarantees received: Collateral	29,314		29,314	33,334	(4,020)
Guarantees given by third parties in the interest of the company	97,229	43	97,186	109,885	(12,656)
Commitments	7,799,101	100	7,799,001	6,347,005	1,452,096
Third party assets	15,892	914	14,977	18,261	(2,369)
Assets attributable to pension funds managed in the name and on behalf of third parties	719,268		719,268	647,206	72,062
Securities deposited with third parties	58,422,184	7,851,021	50,571,163	53,727,841	4,694,344
Other memorandum accounts	20,777		20,777	21,001	(224)
Total	68,714,383	8,004,569	60,709,814	62,502,186	6,212,197

Amongst guarantees given, the increase compared to the opening balance post Merger mainly referred to the guarantee issued pro rata by Unipol and the other Cronos Vita shareholders in favour of the banks that granted credit lines to Cronos to cover part of its surrender requests. The amount of guarantees given by Unipol to this end at 31 December 2024 was €1,094,240k, against credit lines granted to Cronos Vita for a total of €4,052m, of which €466,072k disbursed. This item also included €10,030k for surety policies in favour of municipal Authorities in relation to the Via Larga complex in Bologna and €6,212k relating to tax entries pertaining to the group.

The collateral given item comprised mainly securities set as collateral on transactions in derivatives (€215,784k) and letters of credit regarding inwards reinsurance items for €2,399k. This item also included €194,792k representing a pledge on securities provided as collateral by Unipol Assicurazioni in favour of the Italian Tax Authorities for the 2023, 2022 and 2021 VAT refunds requested by the Unipol VAT Group. The guarantee has a duration of three years from the date of refund of the credit to the Unipol VAT Group and may be challenged should irregularities be identified following assessments by the Italian Tax Authorities.

With regard to the sureties received, the following were the main ones:

- ✓ guarantee deposits on leases through sureties amounting to €1,591k;
- ✓ guarantee of €18,172k, issued by the company Mutuelle du Mans with reference to the adequacy of the technical provisions of the companies MMI Danni and MMI Assicurazioni purchased in 2005 by Navale Assicurazioni merged into Unipol Assicurazioni in 2010;
- ✓ guarantees given by the agents individually through insurance or banking sureties for €2,126k. The amount also includes the guarantees given by preceding agents established to benefit, earlier than indicated by the National Agreement, from the liquidation relating to the accrued portfolio indemnities;
- ✓ guarantees given by the agents in collective form through the agent suretyship fund or through surety
 policies in compliance with the provisions of the National Agents Agreement for €13,785k.
- ✓ sureties against insurance contracts issued for €43,878k.

The item guarantees given by third parties in the interest of the company mainly included \in 6,921k in sureties obtained for participation in tenders and \in 55,486k for a surety in favour of CONSAP for participation in the clearing and guarantee system.

The detail of the commitments is shown in the following table:

Amounts in €k

Commitments	2024	2023	Change on 2023	01/01/2024 post Merger	
Financial derivatives	6,600,747		6,600,747	4,972,734	1,628,013
Capital subscribed	947,574		947,574	1,095,125	(147,551)
Taxes to be paid on Life technical provisions	56,384		56,384	27,117	29,267
Other commitments	194,395	100	194,295	252,028	(57,633)
Total	7,799,101	100	7,799,001	6,347,005	1,452,096

The commitments recorded for transactions on derivatives at year end amounted to a total of \le 6,600,747k and are connected with Class C investments for \le 6,584,153k and Class D investments for \le 16,594k. The values are detailed in Annex 18.

Commitments for capital subscribed refer to the capital still to be paid on the closed funds, of which €6,309k relating to class D.

The taxes to be paid on Life technical provisions refer to the commitment of paying the substitute tax due for the year 2024 on the mathematical provisions, pursuant to Decree Law 209/2002, to be paid in 2024.

Other commitments consisted of commitments to the following subsidiaries to meet their specific needs:

- Meridiano Secondo for €26,630k (unchanged compared to the opening balance post Merger);
- UnipolRental for €150,699k (commitment mainly relating to the loan of €150,000k approved in September 2024 and not yet disbursed);

This item also included the commitments set forth in the contract in relation to the acquisitions of Tantosvago for €5,659k, DaVinci Healthcare for €6,306k (€12,906k the opening balance post Merger) and UnipolTech for €5,000k (commitment made in 2023).

Third party assets comprise mainly office equipment as well as €111k corresponding to the value of the securities obtained as collateral for the reinsurance business.

Assets attributable to pension funds managed in name and on behalf of third parties refer to the following Pension Funds:

Amounts in €k

Fund	2024
Arco Senza Garanzia	175,653
Solidarieta' Veneto	231,702
Fondo Pensione Agrifondo	24,097
F.Do Previdenza Cooperativa Linea Bilanciata	274,447
F.Do Pens. Banco Di Sardegna Linea Bilanciato	7,736
F.Do Pens. B. Sardegna Azionario	5,632
Total	719,268

The breakdown by type follows:

3

Amounts in €k	
Types	2024
Bonds	479,219
Equities	224,738
Liquidity	14,420
Other net assets	891
Total	719,268

Details of the guarantees given and received, and of the commitments are provided in Annex 17.

Distinction by depositary entity category of the securities deposited with third parties is shown in the following table. The balance at 31 December 2024 was €58,422,184k.

Amounts in €k	
Depositary entity	2024
Group companies	5,224,028
Banks	51,525,302
Issuers	1,669,523
Others	3,332
Total	58,422,184

The item Others in the table includes €3,332k referring to the value of securities at third parties under guarantee for the inwards reinsurance business.

Other memorandum accounts, whose balance at 31 December 2024 amounted to €20,777k, consisted mainly of deposits for books on claims paid for €20,466k.

At 31 December 2024 there were no potential liabilities to report pursuant to Art. 2427 of the Civil Code.

Information on financial derivatives

In compliance with the instructions issued by IVASS (Regulation no. 24 of 6 June 2016) and consistent with the guidelines established by the Company's Board of Directors, the use of derivatives during the year was aimed solely at hedging the risk of security position and the exchange rate or portfolio management optimisation risk, ruling out merely speculative aims.

These aims were achieved through the specific derivatives covered by the Investment Policy and involved securities held in portfolio at the time of conclusion of the related contract and for its entire duration.

All the transactions were initiated with banking counterparties or similar of proven reliability.

For the determination of the fair value of OTC type derivatives, UnipolSai uses valuation methods (Mark to Model) in line with the methods commonly used by the market and based on data directly available on the market.

For derivatives on which a CSA (Credit Support Annex) collateralisation agreement is provided between the company and the authorised market counterparties, provision is made for use of the EONIA discount curve (Euro OverNight Index Average) or the ESTR (Euro Short Term Rate) curve. As regards uncollateralised derivatives, CVA (Credit Valuation Adjustment) and DVA (Debit Valuation Adjustment) adjustments are made. It should be noted that, at 31 December 2024, all derivative positions represented collateralised contracts for which CSA agreements are in place with the counterparties involved in the trading.

The objective of the models used to calculate the fair value is to obtain a value for the financial instrument consistent with the assumptions that market participants would use to quote a price, assumptions that also concern the risk inherent in a particular valuation technique and/or in the inputs used.

For the proper Mark to Model valuation of each category of instrument, adequate and consistent pricing models must be defined beforehand as well as the market parameters.

The list of the main models used for Mark to Model pricing of OTC derivatives is provided below:

- Securities and interest rate derivatives:
 - Discounted cash flows:
 - Black;
 - Black-Derman-Toy;
 - Hull & White 1, 2 factors;
 - Libor Market Model;
 - Longstaff & Schwartz.
- Securities and inflation derivatives:
 - Discounted cash flows:
 - Jarrow-Yildirim.
- Securities and share, index and exchange rate derivatives:
 - Discounted cash flows:
 - Black-Scholes.
- Securities and credit derivatives
 - Discounted cash flows:
 - Hazard rate models.

The main observable market parameters used to perform Mark to Model valuations are as follows:

- interest rate curves for reference currency;
- interest rate volatility surface for reference currency;
- CDS spread or Asset Swap spread curves of the issuer;
- inflation curves for reference currency;
- reference exchange rates;
- exchange rate volatility surface;
- share or index volatility surface;
- share reference prices;
- reference inflation curves.

The main non-observable market parameters used to perform Mark to Model valuations are as follows:

- correlation matrices between risk factors;
- historical volatility;
- credit risk parameters such as the recovery rate if not available in the CDS quotation.

The derivatives for which there may be no consistent and validated valuation models available for the purposes of measuring fair value, are valued on the basis of the prices provided by the counterparty. It should be noted that, at 31 December 2024, all derivative positions represent contracts for which the measurement is of the internal Mark to Model type and the market parameters used for the measurement are exclusively of the observable type. For derivatives covered by the Clearing House guarantee, the value calculated by the Clearing House is used.

In the term-sheets of the derivatives in the portfolio of the company at 31 December 2024 there are no specific significant terms and conditions that may influence the amounts, the maturities and the certainty of the future flows differently from the contractual provisions.

The open positions in derivatives at 31 December 2024, set up with counterparties and with a portion of the reference capital up to a maximum of \le 343,000k, are shown in the following table:

	nts	

Amounts in €K		-				=	-
	Hedg	ging	Effective m	anagement	То	tal	0
Transaction description	No.	Fair value	No.	Fair value	No.	Fair value	Overall exposure
Forward sales of currency	48	(35,677)			48	(35,677)	927,438
Purchase of call options			2	38,773	2	38,773	98,281
Purchase of put options	4	62,392			4	62,392	750,002
Sale of put options	4	(17,418)			4	(17,418)	607,575
Purchase of Swaptions			1	466	1	466	100,000
Sale of Swaptions			1	(10)	1	(10)	100,000
Total contracts with							
_equity swaps	56	9,297	4	39,228	60	48,525	2,583,296
Purchase of Interest							
Rate Swap	31	(8,301)	4	0,0	35	(8,301)	3,208,200
Purchase of Asset Swap	5	(43,662)			5	(43,662)	411,500
Purchase of Cross Currency Swap	2	(4,372)			2	(4,372)	38,021
Purchase of Equity Swap			1	65,124	1	65,124	343,136
Total contracts without		(-0)					
_equity swaps	38	(56,335)	5	65,124	43	8,789	4,000,857
Grand total	94	(47,038)	9	104,352	103	57,314	6,584,153

The forward purchases and sales of currency made in the year refer to the following currencies: Euro, US dollar, British pound, Swiss franc, Japanese yen, Danish krone, Norwegian krone, Swedish krone and Polish zloty.

Income Statement

The results achieved in 2024 are summarised in the attached reclassification statement of the income statement, the most salient aspects of which are recalled below:

Amounts in €k	2024	2023	Change on 2023	Aggregate 2023	Change on Aggregate 2023
Technical balance: Life	204,757		204,757	205,307	(549)
Non-life Non-life	800,704		800,704	428,015	372,689
Total	1,005,461		1,005,461	633,321	372,140
Income from investments, other gains and losses	3,314	363,238	(359,924)	175,490	(172,176)
Profit (loss) from ordinary operations	1,008,775	363,238	645,537	808,811	199,963
Extraordinary components	(7,515)	2,203	(9,717)	9,678	(17,192)
Pre-tax profit (loss)	1,001,260	365,441	635,819	818,489	182,771
Net profit (loss)	775,991	377,820	398,171	645,307	130,684

Section 18 - Information on Non-Life business technical account (I)

The gross premiums at 31 December 2024 amounted to €7,904,111k, increasing by £464,443k (±6.2%) compared to the 2023 aggregated figure.

Net of reinsurance, the premiums earned amounted to €7,451,438k (the 2023 aggregated figure was €7,088,277k). The premiums are broken down by business segment in the Management Report.

The summarised information on Non-Life business technical account - Italian business and foreign business - is reported in Annex 19.

Other technical income, net of reinsurance (item I.3), amounted to \in 63,187k at 31 December 2024 (the 2023 aggregated figure was \in 17,002k) and included \in 2,399k relating to the Land Vehicle TPL class, consisting of expense recoveries for the management of claims on behalf of companies, \in 1,210k for commission recoveries and \in 9,228k for the reversal of commissions on premiums of previous years cancelled. Reinsurance items included \in 33,954k as reinstated premiums envisaged contractually by reinsurance treaties and estimated on the basis of the claims provisions at year end.

The charge of the claims for the Non-Life business (item I.4) amounted to $\[\le \]$ 4,700,330k (the post merger aggregated figure was $\[\le \]$ 4,947,551k) and included, in addition to the change in the claims provision, the amounts paid in the year for direct and indirect business as compensation and settlement expenses, net of the relevant recoveries and the reinsurers' shares, as established by Art. 48 of Italian Legislative Decree 173 of 26 May 1997. The provision on the claims of previous generations amounted to $\[\le \]$ 7,014,155k at the end of the period.

The changes, referred to Italian direct business, are summarised in the table below:

3

Amounts in €k	2024
Opening claims provision	
Effect of Merger	10,359,172
Payments in the year for prior year claims	3,039,403
Closing claims provision	7,014,155
Breakdown of claims provision	305,615
% impact on opening provision	n.s.

When considering the amounts to be recovered and the recoveries made, the positive run-off was as follows:

Amounts in €k	2024
Amounts to be collected at the end of the previous year	
Effect of Merger	165,453
Amounts collected in the year	160,341
Amounts to be collected at the end of the year	137,108
Changes in the amounts to be collected	131,996
Total effect	437,611

The breakdown of the provision for claims of previous years was positive on nearly all classes. The savings achieved on claims closed compared to the initial provision were high and, in particular for the Third Party Liability classes (MV TPL and General TPL), they were mostly used to revalue the cases still in the provisions.

As shown in the table, the positive overall result of the run-off of claims provisions also benefited from a significant positive differential relating to the recoveries (€131,996k).

The amount of the reversals and profit sharing (item l.6) recognised to the policyholders or other beneficiaries represented a net balance of €1,988k (the 2023 aggregated figure was €2,910k) and referred almost entirely to technical profit sharing.

Operating expenses amounted to \leq 2,209,530k, already net of the commissions received from reinsurers (\leq 92,873k), and included acquisition and collection expenses for \leq 1,874,724k (up by 7.4% compared to the 2023 aggregated figure) and other administrative expenses for \leq 425,227k (+1.8% compared to the 2023 aggregated figure). For further details, please refer to the dedicated section of the Management Report.

The balance of item l.7.f "commissions and profit sharing from reinsurers", equal to €92,873k (+14.8% compared to the 2023 aggregated figure), referred to commissions for €92,911k and to profit sharing for −€38k.

Other technical charges, net of reinsurance (item I.8), which at 31 December 2024 amounted to €179,997k (the 2023 aggregated figure was €145,674k), of which:

- €121,691k relating to direct business,
- €42,247k relating to indirect business and,
- €16,058k relating to premiums ceded.

In direct business, the most important items regard cancellations of premiums of previous years for \le 54,952k, "black box" costs for \le 44,157k and the management rights of the CARD room for \le 11,596k.

Premiums ceded mostly included the estimate of reinstated premiums envisaged contractually by reinsurance treaties and estimated as €15,849k on the basis of the claims provisions at 31 December 2024.

Item I.9 "change in equalisation provisions", which was positive by €9,665k, is due to the higher provisions in the year compared to the previous year.

The detail of these provisions, by class, is reported in section no. 10 (Technical provisions). The change in indirect business equalled €19k of costs.

Transfer of shares of the profit from investments from the non-technical account and indication of the base applied for the calculation - Item I.2

The profit from investments assumed to determine the share to be transferred to the Non-Life business technical account derives from the sum of the amounts, posted in the non-technical account, of the gains on investments and the relevant asset and financial charges.

The share to be assigned to the technical account, pursuant to ISVAP Regulation no. 22 of 4 April 2008 as amended, is obtained by applying to the aforementioned gains on investments the ratio between the semisum of the technical provisions net of the reinsurance at the end of the current year and at the end of the previous one and the same semisum increased by the value of the semisum of the shareholders' equity also resulting at the end of the current year and at the end of the previous one. The calculation for the year 2024 was carried out with reference to the balance sheet and income statement balances of UnipolSai, in order not to alter the result of the technical account of the insurance business actually carried out by UnipolSai alone for the entire year, as the merger became legally effective on 31 December 2024.

The breakdown in the individual portfolios and classes of the share of the profit assigned to the technical account was also made on the basis of the provisions of the aforementioned ISVAP Regulation.

At 31 December 2024 profits from investments were transferred from the non-technical account to the technical account for €387,806k (€455,511k the post merger aggregated figure).

Section 19 - Information on Life business technical account (II)

The gross premiums at year end amounted to €3,601,600k (decreasing by 5.5% compared to the 2023 aggregated figure); the premiums regarding indirect business equalled €422k.

Summarised information on premiums and the reinsurance balance is contained in Annex 20.

The detail of the gains on investments (item II.2), which at 31 December 2024 amounted to €1,130,243k (€1,170,986k the 2023 aggregated figure) is shown in Annex 21.

Detailed in Annex 22 are the unrealised gains relating to investments benefiting policyholders that bear the risk and investments arising from pension fund management (item II.3), which at 31 December 2024 amounted to €519,786k (the 2023 aggregated figure was €515,516k).

The other technical income, net of reinsurance (item II.4), amounted to \in 61,822k (\in 53,676k the 2023 aggregated figure) and included \in 59,858k of commissions for investments relating to benefits linked to investment funds and market indices and investments arising from pension fund management.

As regards charges regarding servicing, the gross sums paid (item II.5 a) aa)) amounted to \in 3,538,766k (up by 11.4% compared to the 2023 aggregated figure of \in 3,177,901k) and included:

Amounts in €k	2024	2023	Change on 2023	Aggregate 2023	Change on Aggregate 2023
Capital and annuities accrued	466,913		466,913	422,490	44,423
Surrenders and advances	2,850,737		2,850,737	2,535,032	315,706
Claims	215,542		215,542	215,478	64
Settlement expenses	5,293		5,293	5,003	290
Indirect business	280		280	(102)	382
Total	3,538,766		3,538,766	3,177,901	360,865

The change in provision for amounts payable, net of the reinsurers' shares, equalled −€17,510k (€8,542k the post merger aggregated figure). The increase in absolute value was essentially due to surrenders; in this regard, see the management report.

The change in technical provisions, net of reinsurance (item II.6), amounted to €913,384k (€1,472,141k the 2023 aggregated figure).

Item II.7 "reversals and profit sharing, net of reinsurance" amounted to −€362k at 31 December 2024 (€333k the 2023 aggregated figure) and consisted entirely of reversals.

Operating expenses (item II.8) amounted to \leq 174,053k (+9.3% compared to the 2023 aggregated figure), already net of the commissions received from reinsurers (\leq 809k), and included acquisition and collection expenses for \leq 95,580k (-2.1% compared to the post merger aggregated figure) and other administrative expenses for \leq 82,422k (+21.5% compared to the post merger aggregated figure, with a 2.3% impact on premiums).

The item II.8.f "commissions and profit sharing from reinsurers", which at 31 December 2024 equalled €809k (+62.4% compared to the 2023 aggregated figure), referred entirely to commissions.

The detail of asset and financial charges (item II.9), which at 31 December 2024 amounted to €189,055k (the 2023 aggregated figure was €249,125k) is shown in Annex 23.

These charges included write-downs regarding bonds, shares and fund units for €55,635k and write-downs regarding financial instruments for €1,974k.

Detailed in Annex 24 are the asset and financial charges and the unrealised gains relating to investments benefiting policyholders that bear the risk and investments arising from pension fund management (item II.10), equal to €144,877k (€120,333k the post merger aggregated figure).

Other technical charges, net of reinsurance (item II.11), equal to €61,034k (+3.4% compared to the 2023 aggregated figure), mainly comprised:

- management fees for €43,954k;
- cancelled premiums of previous years for €12,838k;
- commissions on investments related to Unit-Linked policies and pension funds for €1,923k.

Transfer of shares of the profit from investments to the non-technical account and indication of the base applied for the calculation - Item II.12

The profit from investments assumed to determine the share to be transferred to the non-technical account derives from the sum of the amounts, posted in the technical account, the gains on investments and the relevant asset and financial charges. Excluded for the purposes above are unrealised gains as well as unrealised asset and financial charges relating to investments benefiting policyholders that bear the risk and investments arising from pension fund management, which remain as entirely attributed to the technical account.

The share to be assigned to the non-technical account, pursuant to ISVAP Regulation no. 22 of 4 April 2008, as amended, is obtained by applying to the aforementioned profit from investments the ratio resulting between:

- the semisum of the shareholders' equity resulting at the end of the current year and at the end of the previous one:
- this amount, increased by the semisum of the technical provisions (net of reinsurance) also resulting at the end of the year and at the end of the previous one.

However, if the profit from investments that remains assigned to the Life business technical account is lower than the amount of the profits from investments contractually recognised to the policyholders in the year, the portion to transfer to the non-technical account must be adequately reduced by an amount equal to this lower value, until it is entirely cancelled.

The breakdown of the individual portfolios and classes of the portion of the profit from investments regarding the technical account was based on their actual origin until reaching the portion of the income equal to the profits from investments contractually recognised to the policyholders; the propositional method envisaged by the aforementioned ISVAP Regulation was applied to the remaining difference. The calculation for the year 2024 was carried out with reference to the balance sheet and income statement balances of UnipolSai, in order not to alter the result of the technical account of the insurance business actually carried out by UnipolSai alone for the entire year, as the merger became legally effective on 31 December 2024.

Based on the results of the calculation made according to these criteria, €98,917k (€94,094k the post merger aggregated figure) were transferred from the Life technical account to the non-technical account of profits from investments.

Section 20 - Development of the technical items for the class

20.1 Non-Life insurance

The summary of technical accounts by individual class (Italian portfolio) is shown in Annex 25.

The accounting entries pertaining to the technical accounts are posted in the accounts mainly broken down by class. The accounting entries that are common to more classes pertain to the overheads.

To attribute the overheads to the individual classes, direct attributions were partly made. Differentiated allocation parameters were also partly applied, based on the nature of the expense to break down. The main parameters used were determined on the basis of the premiums, the number of policies and the compensations paid.

On this point reference is made to section A - Measurement criteria.

The summary of the technical account summarising all Non-Life classes (Italian portfolio) is shown in Annex 26.

20.2 Life insurance

The summary of technical accounts by individual class (Italian portfolio) is shown in Annex 27.

The accounting entries pertaining to the technical accounts are posted in the accounts mostly broken down by class. The accounting entries that are common to more classes pertain to the overheads and income from investments.

As regards the latter, net of any portion transferred to the non-technical account, this was allocated to the classes proportionally to the technical provisions according to the already mentioned ISVAP Regulation no. 22 of 4 April 2008 as amended or integrated.

Overheads were assigned to the individual classes through various parameters, such as payments, parties insured and commissions paid.

On this point reference is made to section A - Measurement criteria.

The summary of the technical account summarising all Life classes (Italian portfolio) is shown in Annex 28.

20.3 Non-Life and Life insurance

The summary of the technical accounts summarising all Non-Life and Life classes regarding foreign business constitutes Annex 29.

Section 21 - Information on the non-technical account (III)

The gains on Non-Life business investments (item III.3) amounted to €984,181k (-0.8% compared to the post merger aggregated figure) as detailed in Annex 21.

The Non-Life business asset and financial charges (item III.5) amounted to €367,399k (the 2023 aggregated figure was €355,212k) and are detailed in Annex 23.

Investment management expenses and interest expense (item C.III.5.a), with a balance of €158,088k (€116,223k the 2023 aggregated figure), included:

- administrative expenses attributed to the management of investments for €36,211k;
- financial charges linked to derivative financial instruments for €91,981k;
- taxes on investments for €13,320k, €5,902k of which for IMU, €2,395k for other indirect taxes and duties
 relating to property investments and €5,023k for other taxes on financial investments;
- issue/trading spreads for €8,139k;
- expenses on securities dossier for €5,395k;
- interest on deposits received from reinsurers for €1,793k.

Value adjustments to investments (item III.5.b) amounted to €124,472k (-23.1% compared to the post merger aggregated figure) and consisted of alignments of shares, interests and fund units for €86,167k, of bonds for €1,722k and other financial investments for €306k.

This item also included the write-downs of properties totalling €36,277k, €35,827k of which referred to the portions of depreciation and €450k referred to write-downs for value adjustments.

The item III.7 "other income" equalled €323,087k at 31 December 2024, against the 2023 aggregated figure of €274,350k, with an increase of 17.8%, and is broken down as follows:

Amount.	s in €k
---------	---------

	-		Change on	Aggregate	Change on
Other income	2024	2023	Change on 2023	Aggregate 2023	Change on Aggregate 2023
Other theorne	2024	2025	2023	2025	Aggregate 2025
Interest income	192,716	20,556	172,160	133,812	58,904
Recovery of expenses	76,116	9,791	66,324	81,628	(5,512)
Positive exchange rate differences	3,575	2,478	1,097	4,932	(1,358)
Withdrawals from provisions	26,830		26,830	24,132	2,698
Commission on placement of bank products	4,481		4,481	3,984	497
Other income	11,489	7,622	3,867	17,964	(6,476)
Recovery of expenses for management of Roadway Accident Victims Fund (FVS)	7,881		7,881	7,897	(17)
Total	323,087	40,448	282,639	274,350	48,737

Interest income included €64,524k as interest on deposits (the 2023 aggregated figure was €28,715k) and €128,192k as interest on other receivables. The latter item increased by €35,069k, mainly due to the volume of Superbonus receivables.

Income from recovered administrative expenses was €50,537k, for the provision of intragroup services and €23,575k for recoveries of expenses for seconded personnel.

Withdrawals from provisions, of which \in 19,000k from the provision for risks and charges, \in 9,304k referred to liabilities set aside in previous years and occurred in the current year and \in 9,696k to surpluses. For the remainder, withdrawals from provisions refer to decreases in the bad debt provisions.

The item III.8 "other charges" equalled €647,665k at 31 December 2024 (€498,867k the 2023 aggregated figure), broken down as follows:

Amounts in €k

Other charges	2024	2023	Change on 2023	Aggregate 2023	Change on Aggregate 2023
Amortisation on goodwill and other intangible assets	183,349		183,349	117,774	65,575
Impairment losses on receivables	3,415		3,415	7,852	(4,437)
Expenses for managing claims of Roadway Accident Victims Fund	7,845		7,845	7,574	270
Interest expense	207,096	105,382	101,713	208,555	(1,460)
Allocations to provisions	53,308	13	53,295	23,271	30,037
IVASS penalties	227		227	141	87
Operating expenses and product placement	10,300		10,300	9,527	773
Negative exchange rate differences	(122)	3,047	(3,170)	14,890	(15,012)
Sundry taxes	2,528	75	2,453	2,378	150
Charges on behalf of third parties	39,174		39,174	48,806	(9,631)
Sundry charges	140,545	53,121	87,424	58,099	82,447
Total	647,665	161,639	486,026	498,867	148,799

The amortisation of goodwill and other intangible assets included €86,976k of intangible assets and €96,373k of goodwill.

Interest expense referred for €98,470k to subordinated loans and for €31,720k to other payables.

Charges on behalf of third parties included costs and other administrative charges for services rendered to third parties and for seconded personnel at other companies.

Allocations to provisions relate for €50,541k, to provisions for risks and charges.

"Sundry charges" included charges deriving from the merger of companies other than UnipolSai in the amount of €47,570k.

"Extraordinary income" (item III.10) equalled €210,519k against €84,958k (2023 aggregated figure), broken down as follows:

Amounts in €k

Extraordinary income	2024	2023	Change on 2023	Aggregate 2023	Change on Aggregate 2023
Gains on disposals of property	74,197		74,197	1,205	72,992
Gains on trading of long-term securities	10,411	199	10,211	2,898	7,513
Gains on trading of mutual investment funds	185		185	104	80
Gains on trading of shares and investments	122		122	46,749	(46,627)
Gains on trading of other assets	665		665	3	662
Extraordinary gains	124,889	13,964	110,925	31,989	92,900
Gains on other financial instruments		1,888	(1,888)	1,888	(1,888)
Other income	51		51	122	(71)
Total	210,519	16,052	194,468	84,958	125,561

This item includes gains realised on securities and other financial instruments classified under long-term investments. For additional information on transactions in this segment, in any event refer to the specific sections of the Management Report and the Notes to the Financial Statements.

Extraordinary gains consisted of €120,130k in income from lower taxes from previous years and other tax benefits attributable to:

- deferred tax assets not recognised in previous years for €68,464k, which have become recoverable against future taxable income post Merger;
- deferred tax assets for €32,269k deriving from the release of goodwill recognised in the 2023 consolidated financial statements in relation to the investment in Società e Salute S.p.A. (Art.15, par. 10-bis and 10-ter, Italian Decree Law 185/2008);
- benefit of €19,397k deriving from the Patent Box subsidy, introduced by Art. 6 of Italian Decree Law no. 146 of 21 October 2021 (converted by Law no. 215 of 17/12/2021).

"Extraordinary expenses" (item III.11) equalled €218,034k (€75,281k the 2023 aggregated figure), broken down as follows:

4	mo	1117	15	in	61

3

Amounts in ex								
Extraordinary expenses	2024	2023	Change on 2023	Aggregate 2023	Change on Aggregate 2023			
Losses on disposals of property	21,432		21,432	132	21,300			
Losses on long-term financial investments	7,349	13,198	(5,849)	42,826	(35,476)			
Losses on trading of investments	185		185	26,620	(26,434)			
Extraordinary losses	6,478	651	5,828	5,636	842			
Other extraordinary expenses	182,589		182,589	67	182,522			
Total	218,034	13,849	204,185	75,281	142,753			

Other extraordinary charges at 31 December 2024 consisted of €165,045k in estimated charges in relation to trade union agreements entered into in 2024, concerning pre-retirement arrangements.

Item III.14 "Income tax for the year" represented a total charge of €225,269k (the post merger aggregated figure was €173,182k), €148,170k of which regarding current IRES and IRAP taxes of the year and substitute taxes, in addition to the net balance of the deferred tax assets and liabilities for €77,099k.

In 2024, the Company recognised substitute taxes of €29,821k. These included:

- the substitute tax deriving from the release of goodwill referred to in paragraphs 10-bis and 10-ter of Art. 15 of Italian Decree Law 185/2008 recognised in the 2023 consolidated financial statements of the investee Società e Salute S.p.A.;
- the substitute tax on capital gains realised as part of the contribution of real estate to real estate investment funds as a result of the option referred to in paragraphs 137 et seq. of Art.1 of Italian Law no. 296 of 27 December 2006.

In addition, the total income tax charge included the Global Minimum Tax pursuant to Italian Legislative Decree no. 209 of 27 December 2023, which introduced the global minimum taxation regime. At year-end close, on the basis of the simplified regime, Unipol recognised a charge of €350k deriving from the difference between the ETR of the individual jurisdiction (Serbia and Ireland) and the minimum tax rate of 15% that identifies the percentage of Top-Up Tax to be applied to excess profit, i.e. the portion of GloBE Income (qualified income).

The table below reports the changes occurred:

Amounts in €k	IRES	IRAP	Sub Tax.	Total
Current and substitute taxes	83,200	35,148	29,821	148,170
Deferred tax assets and liabilities:				
- use of deferred tax assets	168,096	28,321		196,417
- use of deferred tax liabilities	(5,375)	(162)		(5,537)
-recognition of deferred tax assets	(91,540)	(22,241)		(113,781)
-recognition of deferred tax liabilities	-	-		
Balance on deferred tax assets/liabilities	71,181	5,918		77,099
TOTAL	154,382	41,066	29,821	225,269

The statement of reconciliation between theoretical and effective IRES and IRAP tax charges is provided below, showing the changes compared to the previous year.

	-			<u> </u>	
Amounts in €k		2024		2023	Change
Pre-tax profit (loss)		1,001,260		365,441	635,819
Theoretical IRES - (Expenses)/Income		(240,302)		(87,706)	
Tax effect deriving from taxable income permanent changes					
Increases:		(55,920)		(1,185)	(54,735)
- Redeemed goodwill	(17,281)				(17,281)
- Property not for own use	(1,065)				(1,065)
- Interest expense	(960)		(797)		(163)
- Taxes and other non-deductible costs	(3,403)		(10)		(3,393)
- PEX investments - write-downs	(14,665)				(14,665)
- Dividend Washing	(2,965)				(2,965)
- Extraordinary losses	(1,341)				(1,341)
- Withdrawals from provisions for risks	(9,386)				(9,386)
- Impairment losses on receivables	(829)				(829)
- Other changes	(4,024)		(378)		(3,646)
Decreases:		141,841		101,270	40,571
- ACE relief	2,673				2,673
- Property not for own use	937				937
- Withdrawals from provisions for risks	1,245		516		729
-Super-amortisation/depreciation	280				280
- PEX investments - Plus	28				28
- Extraordinary gains	28,906				28,906
- Dividends excluded	90,587		97,925		(7,338)
-Taxes	1,226		2,819		(1,593)
- Other changes	15,959		10		15,949
IRES pertaining to the year - (Expenses)/Income		(154,382)		12,379	(166,761)
Theoretical IRAP on the technical result		(68,572)			(68,572)
- Personnel changes	18,682				18,682
- Depreciation	1,663				1,663
- Dividends and overheads	9,434				9,434
- Gains on transfers of property not for own use	(647)				(647)
- Other changes	(1,626)				(1,626)
IRAP		(41,066)			(41,066)
Substitute taxes		(29,821)			(29,821)
Total Income Tax		(225,269)		12,379	(237,648)

Lastly, the statement under Art. 2427, paragraph 1, no. 14 of the Civil Code is also enclosed, which contains the temporary differences that led to the recognition of deferred tax assets and liabilities, calculated by applying to these temporary differences the nominal tax rates in force at the time when these will be brought forward as provided for by the national accounting standard no. 25.

Amounts in €k	2024 Fiscal effe		2023 Fiscal effect (*) Change		e	
DEFERRED TAX ASSETS	Taxable amount	Tax effect	Taxable amount	Tax effect	Taxable amount	Tax effect
IRES						
Valuation of Equity Portfolio	30,086	7,221	93	22	29,993	7,198
Valuation of securities	5,512	1,323			5,512	1,323
Life business technical provisions	100,242	24,058			100,242	24,058
Non-Life business claims provision	394,773	94,745			394,773	94,745
Property	82,848	19,884			82,848	19,884
Depreciation of property and other assets	20,230	4,855	966	232	19,264	4,623
Goodwill	1,300,655	312,157	911,865	218,848	388,790	93,310
Provision for personnel expenses	567,445	136,187	25,141	6,034	542,304	130,153
Provision for risks and charges	423,262	101,583	2,297	551	420,965	101,032
Write-down of receivables from policyholders	102,572	24,617			102,572	24,617
Other	16,075	3,858			16,075	3,858
Substitute tax for goodwill realignment		6,153				6,153
TOTAL IRES	3,043,699	736,641	940,362	225,687	2,103,337	510,954
IRAP						
Other provisions established with non- deductible allocations during the year	569,536	38,842			569,536	38,842
Property	75,681	5,161			75,681	5,161
Depreciation of property and other assets	1,877	128			1,877	128
Goodwill	1,300,655	88,705			1,300,655	88,705
Write-down of receivables from policyholders	31,786	2,168			31,786	2,168
Other	15,689	1,070			15,689	1,070
TOTAL IRAP	1,995,223	136,074			1,995,223	136,074
TOTAL DEFERRED TAX ASSETS	5,038,923	872,716	940,362	225,687	4,098,561	647,029

(*) Rate: 24% IRES; 6.82% IRAP

3

The deferred tax liabilities accrued are detailed below:

Amounts in €k		2024 Fiscal effect (*)		2023 Fiscal effect (*)		Change	
DEFERRED TAX LIABILITIES	Taxable amount	Tax effect	Taxable amount	Tax effect	Taxable amount	Tax effect	
IRES							
Property	1,065	256			1,065	256	
Capital gains in instalments	906	217			906	217	
TOTAL IRES	1,971	473			1,971	473	
IRAP							
Property	840	57			840	57	
TOTAL IRAP	840	57			840	57	
TOTAL DEFERRED TAX LIABILITIES	2,811	530			2,811	530	

(*) Rate: 24% IRES; 6.82% IRAP

Application of the Global Minimum Tax (GloBe)

With reference to the impact on the Company deriving from the application of the Global Minimum Tax, note the following. Italian Legislative Decree no. 209 of 27 December 2023, implementing the reform on international taxation, envisaged the introduction for Italy of a global minimum tax regime from 1 January 2024. Title II of the aforementioned Legislative Decree contains provisions for the implementation of Law no. 111 of 9 August 2023, transposing Council Directive (EU) no. 2022/2523 of 14 December 2022, aimed at ensuring a global minimum level of taxation for large multinational enterprise groups and large-scale domestic groups in the European Union.

The aforementioned Directive transposes the main core of the global Pillar Two agreement reached at the OECD/G20. To this end, a coordinated system of rules has been devised to ensure that large groups of companies are subject to a minimum tax level of at least 15% in relation to each of the countries in which these groups operate and generate income. From a taxpayer perspective, pursuant to Art. 10 of the Legislative Decree, the Unipol Group is subject to Global Minimum Tax provisions since its consolidated revenues have exceeded €750m in at least two of the four years prior to the year under review.

Outside Italy, in 2024 the Unipol Group operated in Serbia, Ireland and Luxembourg.

The exposure of the Unipol Group to second pillar income taxes at year-end, also on the basis of the simplified regime (*Transitional Safe Harbour* from country-by-country reporting) is not significant.

With the support of external advisors, the Unipol Group is preparing for the Pillar II-related obligations, also in order to manage the exposure in subsequent periods, through the creation of suitable systems and procedures to:

- identify, locate and characterise all Group companies, also on a continuous basis, for the purpose of Pillar II legislation;
- include the simplified tests (transitional safe harbours from country-by-country reporting) for each material
 jurisdiction, in order to receive the related benefits in terms of reduced compliance costs and elimination of
 Pillar II taxes; and
- carry out complete and detailed calculations of the relevant quantities required by Pillar II legislation for any jurisdictions that do not pass any of the aforementioned tests.

Section 22 - Information on the income statement

Relations with group companies and other investees are detailed in Annex 30. The main items are commented on in the special Section of the Management Report.

The statement summarising the premiums written for direct business by geographical area is shown in Annex 31.

The charges regarding human resources, directors and statutory auditors are detailed in Annex 32. The number of employees at 31 December 2024, broken down by category, is as follows:

	2024	2023
Executives	166	177
Officers	1,547	1,459
Office workers	5,016	4,943
Other	1	1
Total	6,730	6,580

Considering the number of employees as FTE (Full Time Equivalent), the total equalled 6,546 resources.

Results on sales of capitalised securities

In the Non-Life business, the early disposals carried out in 2024 generated net capital gains of €3,095k, while in the Life business, the disposals carried out resulted in the recognition of net capital losses of €10k.

Results on transactions in financial derivatives

Derivative trading led to total net charges of \in 81,122k, which included net charges of \in 27,860k on transactions concluded in the period and net charges of \in 53,262k on transactions still in place at year end. The following table shows the details of charges and income recognised in 2024 by type of derivative and transaction.

Amounts in €k

	Closed transactions	Ongoing transactions at year-end	Impact on Comprehensive Income Statement
Hedging derivatives	Closed transactions	year end	meonie Statement
- options on index	(940)		(940)
- swaps on rates	(11,848)	(7,057)	(18,905)
- swaps on currencies		(2,504)	(2,504)
- Other transactions	(15,227)	(35,677)	(50,904)
Total hedging derivatives	(28,015)	(45,238)	(73,253)
Other derivatives transactions			
- options on share	914		914
- options on index	382		382
- options on securities	(1,141)		(1,141)
- swaps on share		(8,024)	(8,024)
Total other derivatives transactions	155	(8,024)	(7,869)
Grand total	(27,860)	(53,262)	(81,122)

Part C: Other Information

Consolidated Financial Statements

Unipol Assicurazioni S.p.A., a company listed on the Milan Stock Exchange, Parent of the Unipol Insurance Group (registered in the Insurance Groups Register with reg. no. 046), prepares the Consolidated Financial Statements in accordance with Art.154-ter of Italian Legislative Decree 58/1998 (Consolidated Law on Finance) and of ISVAP Regulation no. 7 of 13 July 2007, as amended. They conform to the IAS/IFRS standards issued by the IASB and endorsed by the European Union, along with the interpretations issued by IFRIC, in accordance with the provisions of Regulation (EC) no. 1606/2002 in force on the closing date of the financial statements. A copy of the Consolidated Financial Statements at 31 December 2024 of Unipol Assicurazioni S.p.A. is available at the company's registered office and on the website (www.unipol.com).

Information on public funds received

With reference to the regulation on the transparency of public funds introduced by Art. 1, paragraph 125 of Italian Law 124/2017 and subsequent amendments and supplements, note that, in its capacity as the party submitting the relative petition, the company collected contributions from the Banks and Insurance Fund, partially transferred to the beneficiary subsidiaries in relation to the training activities provided to their employees. In reference to the petitioning part and arranged by the granting body, information relating to these contributions was recorded in the National Register of Government Subsidies and was published in the "transparency" section of the related website where it can be consulted.

Reporting on crypto-assets

With the entry into force of Regulation (EU) no. 2023/1114 (Markets in Crypto-Assets Regulation, or MiCAR), which introduced the harmonised regulatory framework applicable to crypto-assets in the European Union, which was initiated in 2020 with the publication of the Digital Finance Package by the European Commission, on 6 March 2025 Consob and the Bank of Italy issued a Communication to listed companies concerning reporting in the financial statements on investments held in crypto-assets as well as the in-depth audits to be performed by the auditors on the matter, justified by the particular risk inherent in this type of instrument. In detail, even without introducing ad hoc reporting obligations, in order to pursue greater accounting transparency the above-mentioned Authorities reiterated the importance of providing disclosures in the financial statements to allow for an understanding of the effects of crypto-assets on the investor's equity, profit and loss and financial situation, in light of the exposure and risk linked to the positions held, starting, in any case, from the applicable IAS/IFRS accounting standards.

With reference to the report required by the above-mentioned Bank of Italy/Consob Communication, it should be noted that Unipol has not made, directly or through subsidiaries, any type of investment in crypto-assets.

Fees for audit and non-audit services

Pursuant to Art. 149-*duodecies* of Consob Issuer's Regulation, the following table shows the fees for the year for audit assignments and the provision of other services indicated separately by type or category, to the independent auditors, or members of the same network.

The remuneration did not include VAT and expenses.

Amounts in €k

Type of services	Provider of the service	Recipient	Fees
Audit	EYSpA	Unipol Assicurazioni SpA	1,578
Attestation services	EY SpA	Unipol Assicurazioni SpA	639
Other services	EY SpA	Unipol Assicurazioni SpA	505
Total			2,721

Proposals to approve the financial statements, allocate the profit and the relative effects on shareholders' equity

The Board of Directors submits to the Ordinary Shareholders' Meeting the following resolution proposals.

Proposed approval of the 2024 financial statements

"The Ordinary Shareholders' Meeting of Unipol Assicurazioni S.p.A. ("Unipol" or the "Company"),

- having examined the Company's draft financial statements at 31 December 2024, accompanied by the annexes and documentation required by Italian Legislative Decree no. 209 of 7 September 2005, as well as the annexes and additional documents drawn up pursuant to ISVAP Regulation no. 22 of 4 April 2008, as amended;
- having examined the results of said draft financial statements, which close with profit for the year totalling
 €775,991,216.26, of which €568,157,189.91 relating to the Non-Life business and €207,834,026.35 relating to the Life business:
- having viewed the Management Report of the Board of Directors at 31 December 2024;
- having accepted the Board of Statutory Auditors' Report and the report prepared by the company EY S.p.A.
 appointed to serve as the independent auditor,

hereby resolves

to approve the financial statements of Unipol at 31December 2024, accompanied by the Management Report, recording profit for the year of €775,991,216.26, of which €568,157,189.91 relating to the Non-Life business and €207,834,026.35 relating to the Life business."

Proposed approval of the allocation of profit for the year

"The Ordinary Shareholders' Meeting of Unipol Assicurazioni S.p.A. ("Unipol" or the "Company"),

- having approved the financial statements of the Company at 31 December 2024, which closed with profit for the year of €775,991,216.26 (the "Profit for the Year"), of which €568,157,189.91 relating to the Non-Life business and €207,834,026.35 relating to the Life business;
- having acknowledged that the legal reserve existing in the financial statements at 31 December 2024 and unchanged at the current date, has already reached the limit of 20% of the share capital;
- having also acknowledged that at today's date, Unipol directly owns 1,236,998 treasury shares,

hereby resolves

- to approve the proposed allocation of the Profit for the year, in compliance with Art. 19 of the By-Laws, as follows:
 - distribution to all Shareholders of the Company of a total of €608,801,033.50, of which €456,337,913.05 relating to the Non-Life business and €152,463,120.45 relating to the Life business, and thus the distribution of a unit dividend, also in consideration of the redistribution pertaining to treasury shares, equal to €0.85 for each ordinary share with voting right, also warning that the possible change in the number of treasury shares in the portfolio of the Company at the time of distribution will have no impact on the amount of the unit dividend as established above, but will increase or decrease the amount allocated to the Extraordinary reserve;
 - allocation of the residual Profit for the year totalling €167,190,182.76 to the Extraordinary reserve posted in the item Other reserves in shareholders' equity, of which €111,819,276.86 attributed to the Non-Life business and €55,370,905.90 attributed to the Life business;
- to set the dividend payment date as 21 May 2025 (ex-dividend date of 19 May 2025 and record date of 20 May 2025)."

Effects on the shareholders' equity

Below, separately for the Life and Non-Life businesses, are the statements regarding the amount of each immovable property under items A.I to A.X of the Statement of Financial Position - Liabilities and Shareholders' equity updated on the basis of the profit allocation proposal resulting from the financial statements.

Breakdown of Non-Life Shareholders' Equity

Amoun	ts in €k	Balances at 31 December 2024	Allocation of profit and dividend distribution	Post-resolution balances
1	Share capital	2,523,969		2,523,969
II	Share premium reserve	364,472		364,472
III	Revaluation reserves	96,559		96,559
IV	Legal reserve	504,794		504,794
V	Statutory reserve			
VI	Reserve for shares of the holding company			
VII	Other reserves	626,493	111,819	738,313
VIII	Retained profit (loss)			
IX	Profit (loss) for the year	568,157	(568,157)	
Χ	Negative reserve for treasury shares	(14,058)		(14,058)
	Dividend distribution		456,338	
	Total	4,670,387		4,214,049

Breakdown of Life Shareholders' Equity

Amount	ts in €k	Balances at 31 December 2024	Allocation of profit and dividend distribution	Post-resolution balances
1	Share capital	841,323		841,323
<u>II</u>	Share premium reserve	981,205		981,205
III	Revaluationreserves			
IV	Legal reserve	168,265		168,265
V	Statutory reserve			
VI	Reserve for shares of the holding company			
VII	Otherreserves	208,234	55,371	263,605
VIII	Retained profit (loss)			
IX	Profit (loss) for the year	207,834	(207,834)	
Χ	Negative reserve for treasury shares			
	Dividend distribution		152,463	
	Total	2,406,861		2,254,398

Milan, 27 March 2025





Tables appended to the Notes to the Financial Statements

Tables appended to the Notes to the Financial Statements

Company

Unipol Assicurazioni S.p.A.

Share capital

Subscribed € 3,365,292,408 Paid-up € 3,365,292,408

Registered Office at

BOLOGNA - Via Stalingrado 45

4

Annexes to the Notes to the Financial Statements

Amounts in K€

Ато	unts in K€	<u> </u>		
N.	DESCRIPTION	Non-Life	*Life	*Non-Life and Life
1	Statement of Financial Position - Non-Life business	1		
2	Statement of Financial Position - Life business		1	
3	Statement of breakdown of the profit (loss) for the year between the Non-Life business and the Life business			
4	Assets - Changes in the year in intangible assets (item B) and land and buildings (item C.I)			
5	Assets - Changes in the year in investments in group companies and other investees: shares and holdings (item C.II.1), bonds (item C.II.2) and loans (item C.II.3)			
6	Assets - Statement with information relating to investees			
7	Assets - Statement of changes in investments in group companies and other investees: shares and holdings			
9	Assets - Breakdown based on the use of other financial investments: shares and holdings, mutual investment fund units, bonds and other fixed-yield securities, mutual investment units and sundry financial investments (items C.III.1, 2, 3, 5, 7) Assets - Changes in the year in other financial investments with long-lived use: shares and holdings, mutual investment fund			
	units, bonds and other fixed-yield securities, mutual investment units and sundry financial investments (items C.III.1, 2, 3, 5, 7)			
10	Assets - Changes in the year in loans and bank deposits (items C.III.4, 6)			
11	Assets - Statement of assets relating to benefits linked to investment funds and market indices (item D.I)		3	
12	Assets - Statement of assets arising from pension fund management (item D.II)		24	
13	Liabilities - Non-Life business - Changes in the year in premium provision (item C.I.1) and claims provision (item C.I.2)	1		
14	Liabilities - Changes in the year in mathematical provision (item C.II.1) and provision for profit sharing and reversals (item C.II.4)		1	
15	Liabilities - Changes in the year in provisions for risks and charges (item E) and post-employment benefits (item G.VII)			
16	Details of assets and liabilities relating to Group companies and other investees			
17	Information on 'guarantees, commitments and other memorandum accounts'			
18	Statement of commitments for transactions on derivative contracts			
19	Summarised information on Non-Life business technical account	1		
20	Summarised information on Life business regarding premiums and the reinsurance balance		1	
21	Gains on investments (items II.2 and III.3)			
22	Income and unrealised gains relating to investments benefiting policyholders that bear the risk and investments arising from pension fund management (item II.3)		1	
23	Asset and financial charges (items II.9 and III.5)			
24	Charges and unrealised losses relating to investments benefiting policyholders that bear the risk and investments arising from pension fund management (item II.10)		1	
25	Non-Life business - Summary of technical accounts by individual class - Italian portfolio	1		
26	Summary of the condensed technical account of all Non-Life classes - Italian portfolio	1		
27	Life business - Summary of technical accounts by individual class - Italian portfolio		1	
28	Summary of the condensed technical account of all Life classes - Italian portfolio		1	
29	Summary of the Non-Life and Life technical accounts - Foreign portfolio			
30	Relations with group companies and other investees			
31	Summary of direct business written premiums			
32	Statement of charges regarding human resources, directors and statutory auditors			

State the number of forms and annexes actually filled in. Put 0 if the annex, though required, was not filled in as the items are null. Put n.a. if the company is not obliged to fill in the annex.

STATEMENT OF FINANCIAL POSITION - NON-LIFE BUSINESS

ASSETS

			_	-	Amounts fo	r the year			
Α.	SUBSCRIBED CAPITAL, UNPAID							1	
	of which called			2					
В.	INTANGIBLE ASSETS								
	1. Acquisition commissions to be amortised			4	14,607				
-	2. Other acquisition costs			6					
	3. Start-up and expansion costs			7					
	4. Goodwill			8	1,330,276				
	5. Other long-term costs			9	448,043			10	1,792,925
C.	INVESTMENTS								
	I - Land and buildings								
	1. Property for corporate business			11	489,598				
	2. Property for use by third parties			12	394,919				
	3. Other property			13	8,759				
	4. Other property rights			14	2,279				
	5. Fixed assets in progress and payments on account			15		16	895,555		
	II - Investments in group companies and other investees			.5					
	1. Shares and holdings in:								
	a) holding companies	17							
	b) subsidiaries	18	3,000,845						
	c) affiliates	19	<u> </u>						
	d) associates	20	1,011,013						
	e) other	21	21,365	22	4,033,223				
	2. Bonds issued by								
	a) holding companies	23							
	b) subsidiaries	24							
	c) affiliates	25							
	d) associates	26	13,989						
	e) other	27	1,500	28	15,489				
	3. Loans to:	-/							
	a) holding companies	29							
	b) subsidiaries	30	695,000						
-	c) affiliates	31							
	d) associates	32	6,015						
-	e) other	33		34	701,015	35	4,749,727		
		33		-	rried forward	55	13.7-7		1,792,925

	Amounts for	the previous year	
			181
	182		
	184		
	186		
	187		
	188		
	189 103		190 103
	191		
	192		
	193		
	194		
	195	196	
197			
198 4,586,654			
199			
200 556,970			
201	202 5,143,624		
203			
204			
205			
206 3,000			
207	208 3,000		
209			
210 450,000			
211			
212			
213	214 450,000	215 5,596,624	
	to be carried forward		103

STATEMENT OF FINANCIAL POSITION - NON-LIFE BUSINESS

ASSETS

		Amounts for the year					
			amount ca	rried forward			1,792,925
C. INVESTMENTS (continued)							
III - Other financial investments							
1. Shares and holdings							
a) Listed shares	36	693,836					
b) Unlisted shares	37	104,239					
c) Holdings	38		39	798,074			
2. Mutual investment fund units			40	2,578,822			
3. Bonds and other fixed-yield securities							
a) listed	41	6,797,541					
b) unlisted	42	134,343					
c) convertible bonds	43		44	6,931,884			
4. Loans							
a) collateralised loans	45						
b) loans on policies	46						
c) other loans	47	11,332	48	11,332			
5. Mutual investment units			49				
6. Bank deposits			50	1,451			
7. Sundry financial investments			51	77,135	52 10,398,698		
IV - Deposits with ceding companies					53 434,674	54	16,478,655
D. bis TECHNICAL PROVISIONS - REINSURERS' SHARE					33	3,	
I - NON-LIFE BUSINESS							
1. Premium provision			58	97,081			
2. Claims provision			59	520,738			
3. Provision for profit sharing and reversals			60	5			
4. Other technical provisions			61			62	617,823
				ed forward			18,889,403

	Amounts for the previous year						
	amount carried forward			103			
216							
217							
218	219						
210	220						
	220						
221 454,809			1				
222	454900						
223	224 454,809		1				
225							
226							
227	228						
	229						
	230						
	231	232 454,809					
		233	234	6,051,433			
	238						
	239						
	240						
	241		242				
			242	6,051,536			
	to be carried forward	I		0,051,550			

STATEMENT OF FINANCIAL POSITION - NON-LIFE BUSINESS

ASSETS

					Amounts fo	r the year	r		
				amount ca	arried forward				18,889,403
E.	RECEIVABLES								
	I - Receivables relating to direct insurance business from:								
	1. Policyholders								
	a) for premiums for the year	71	533,199						
	b) for premiums for previous years	72	2,832	73	536,031				
	2. Insurance intermediaries	,		74	805,789				
	3. Insurance company current accounts			75	13,098				
	4. Policyholders and third parties for amounts to be collected			76	180,662	77	1,535,579		
	II - Receivables relating to reinsurance business, from:			, -		,,,			
	1. Insurance and reinsurance companies			78	332,053				
	2. Reinsurance intermediaries			79	465	80	332,519		
	III - Other receivables			75	1.3	81	2,035,185	82	3,903,283
F.	OTHER ASSETS					0.	1 331 3	02	3,3 - 3, 3
	I - Property, plant and equipment and inventories:								
	1. Office furniture and machines and internal means of								
	transport			83	54,382				
	2. Movable assets entered in public registers			84					
	3. Plant and equipment			85	29,270				
	4. Inventories and sundry goods			86	4,910	87	88,561		
	II - Cash and cash equivalents								
	1. Bank deposits and post office accounts			88	976,515				
	2. Cheques and cash in hand			89	21	90	976,536		
	IV - Other assets								
	1. Transitory reinsurance accounts			92					
	2. Sundry assets			93	1,082,673	94	1,082,673	95	2,147,770
	of which Account connecting the Life business			901	25,582				
G.	ACCRUALS AND DEFERRALS								
	1. Interest					96	115,393		
	2. Rental income					97	4,660		
	3. Other accruals and deferrals					98	41,729	99	161,782
TO	TAL ASSETS							100	25,102,239

Amounts for the previous year amount carried forward					
251		Amounts for	the previous year	1	
25		amount carried forward			6,051,536
25					
25					
25					
254	251				
255	252	253			
255		254			
256 257 1 258 259 260 1 259 261 300,120 262 300,120 261 300,120 262 300,120 263 261 300,120 262 300,120 264 265 266 506 267 506 506 266 506 506 267 506					
258 260 261 300,120 362 300,120 300,120 362 300,120 363			257		
259 260 300,120 262 300,120 261 300,120 262 300,120 262 4 </td <td></td> <td></td> <td></td> <td></td> <td></td>					
259 260 300,120 262 300,120 261 300,120 262 300,120 262 4 </td <td></td> <td>258</td> <td></td> <td></td> <td></td>		258			
261 300,120 262 300,120 263			260		
263				262	300,120
264					
264					
264					
265 506 267 506 268 822,211		263			
266 506 267 506 268 822,211 270 822,221 269 10 270 822,221 272 272 273 225,696 274 225,696 275 1,048,423 903 903 276 18,983 277 2 276 18,983 277 2 277 2 278 10,681 279 29,665		264			
268 822,211		265			
268 822,211		266 506	506		
269 10 270 822,221 272 273 225,696 274 225,696 275 1,048,423 903 903 276 18,983 277 2 277 2 278 10,681 279 29,665					
272 2 25,696 274 225,696 275 1,048,423 273 225,696 274 225,696 275 1,048,423 903 276 18,983 2 277 2 2 278 10,681 279 29,665		268 822,21	1		
272		269 10	822,22		
273 225,696 274 225,696 275 1,048,423 903 1 1 1 1 1 276 18,983 1 1 277 2 2 278 10,681 279 29,665					
273 225,696 274 225,696 275 1,048,423 903 1 1 1 1 1 276 18,983 1 1 277 2 2 278 10,681 279 29,665		272			
903			225,696	275	1,048,423
276 18,983 277 2 278 10,681 279 29,665					
277 2 278 10,681 279 29,665					
277 2 278 10,681 279 29,665			276 18.98		
278 10,681 279 29,665					
					29.665
			10,00		7,429,744

STATEMENT OF FINANCIAL POSITION - NON-LIFE BUSINESS

LIABILITIES AND SHAREHOLDERS' EQUITY

	_		Amounts	for the year	-	
A. SHAREHOLDERS' EQUITY						
I - Subscribed capital or equivalent provision			101	2,523,969		
II - Share premium reserve			102	364,472		
III - Revaluation reserves			103	96,559		
IV - Legal reserve			104	504,794		
V -Statutory reserve			105			
VI - Reserve for shares of the holding company			400			
VII - Other reserves			107	626,493		
VIII - Retained profit (loss)			108			
IX - Gains (losses) in the year			109	568,157		
X - Negative reserve for treasury shares			401	(14,058)	110	4,670,387
B. SUBORDINATED LIABILITIES				, , , , ,	111	1,012,500
C. TECHNICAL PROVISIONS						
I - NON-LIFE BUSINESS						
1. Premium provision	112	3,291,624				
2. Claims provision	113	10,908,911				
3. Provision for profit sharing and reversals	114	9,375				
4. Other technical provisions	115	968				
5. Equalisation provisions	116	59,547			117	14,270,425
	to be carried forwa	ırd				19,953,312

	Amounts for the p	revious year		
	281	2,523,969		
	282	364,472		
	283			
	284	504,794		
	285			
	500			
	287	208,234		
	288			
	289	377,820		
	501	(1,438)	290	3,977,851
			291	
292				
293			·	
294			·	
295			·	
296		•	297	
to be carrier	ed forward			3,977,851

STATEMENT OF FINANCIAL POSITION - NON-LIFE BUSINESS

LIABILITIES AND SHAREHOLDERS' EQUITY

				Amounts	s for the year	-	
		amount	carried forward				19,953,312
E.	PROVISIONS FOR RISKS AND CHARGES						
	Post-employment benefits and similar obligations			128	1,455		
	2. Provisions for taxes			129	35,047		
	3. Other provisions			130	557,516	131	594,018
F.	DEPOSITS RECEIVED FROM REINSURERS					132	114,761
G.	PAYABLES AND OTHER LIABILITIES						
	I - Payables arising from direct insurance business, to:						
	1. Insurance intermediaries	133	37,405				
	2. Insurance company current accounts	134	12,817				
	3. Policyholders for guarantee deposits and premiums	135	43,218				
	4. Guarantee funds in favour of the policyholders	136	4,212	137	97,652		
	II - Payables arising from reinsurance business, to:						
	1. Insurance and reinsurance companies	138	70,967				
	2. Reinsurance intermediaries	139	3,551	140	74,518		
	III - Bond loans			141	2,202,000		
	IV - Payables to banks and financial institutions			142			
	V - Collateralised payables			143			
	VI - Sundry loans and other financial payables			144	29,046		
	VII - Post-employment benefits			145	24,054		
	VIII - Other payables						
	1. Policyholders' tax due	146	155,986				
	2. Sundry tax payables	147	76,092				
	3. Social security charges payable	148	39,711				
	4. Sundry payables	149	842,802	150	1,114,590		
	IX - Other liabilities						
	1. Transitory reinsurance accounts	151					
	2. Commissions for premiums under collection	152	98,962				
	3. Sundry liabilities	153	742,264	154	841,226	155	4,383,086
	of which Liaison account wtih Life business	902					
Н.	ACCRUALS AND DEFERRALS						
	1. Interest			156	56,912		
	2. Rental income			157	15		
	3. Other accruals and deferrals			158	136	159	57,063
TOT	AL LIABILITIES AND SHAREHOLDERS' EQUITY					160	25,102,239

	Amo	unts for	the previous y	ear	
amount carried forward			. ,		3,977,851
amount carried forward					3,9/7,031
		308	42		
		309	42		6.61=
	3	310	6,573		6,615
				312	
	_				
313					
314					
315					
316	3	317			
318					
319	3	320			
	11	321	2,202,000		
		322			
		323			
		324			
		325	44		
		,-5			
326					
	563				
	416				
		330	1,187,064		
329 1,185,	500	330	1,107,004		
331	-+				
332					
	010	334	22,010	335	3,411,118
904	-				
	_				
	3	336	34,161		
	3	337			
	3	338		339	34,161
				340	7,429,744

STATEMENT OF FINANCIAL POSITION - LIFE BUSINESS

ASSETS

		Amounts for the year							
Α.	SUBSCRIBED CAPITAL, UNPAID							1	
	of which called			2					
В.	INTANGIBLE ASSETS								
	1. Acquisition commissions to be amortised			3	69,942				
	2. Other acquisition costs			6					
	3. Start-up and expansion costs			7					
	4. Goodwill			8	262,592				
	5. Other long-term costs			q	13,507			10	346,041
C.	INVESTMENTS			,					
	I - Land and buildings								
	1. Property for corporate business			11	1,735				
	2. Property for use by third parties			12	151				
	3. Other property			13					
	4. Other property rights			14					
	5. Fixed assets in progress and payments on account			15		16	1,886		
	II - Investments in group companies and other investees			15		10	,,,,,,,,,,,,,,,,,,,,,,,,,,,,,,,,,,,,,,,		
	1. Shares and holdings in:								
	a) holding companies	17							
	b) subsidiaries	18	742,180						
	c) affiliates	19	7 1=7:00						
	d) associates	20	104,905						
	e) other	21	242	22	847,327				
	2. Bonds issued by			22	- 1713-1				
	a) holding companies	23							
	b) subsidiaries	24							
	c) affiliates	25							
	d) associates	26	59,907						
	e) other	27	33/3 - 7	28	59,907				
	3. Loans to:			20	3313-1				
	a) holding companies	29							
	b) subsidiaries	30							
	c) affiliates	31							
	d) associates	32							
	e) other	33		34		35	907,234		
				to be carried fo	noward	55	3-11-37		346,041

	Amounts for	the previous year	
			181
	182		
	183		
	186		
	187		
	188		
	189		190
	191		
	192		
	193		
	194		
	195	196	
197			
198 2,400,633			
199			
200			
201	202 2,400,633		
203			
204			
205			
206			
207	208		
209			
210			
211			
212			
213	214	215 2,400,633	
	to be carried forward		

STATEMENT OF FINANCIAL POSITION - LIFE BUSINESS

ASSETS

		Amounts for the year								
				amount ca	arried forward				346,041	
C.	INVESTMENTS (continued)									
	III - Other financial investments									
	1. Shares and holdings									
	a) Listed shares	36	639,562							
	b) Unlisted shares	37	150,001							
	c) Holdings	38		39	789,563					
	2. Mutual investment fund units			40	3,071,577					
	3. Bonds and other fixed-yield securities:									
	a) listed	41	22,285,004							
	b) unlisted	42	282,177							
	c) convertible bonds	43		44	22,567,181					
	4. Loans									
	a) collateralised loans	45								
	b) loans on policies	46	9,850							
	c) other loans	47	242	48	10,092					
	5. Mutual investment units			49	,.5_					
	6. Bank deposits			50	100,000					
	7. Sundry financial investments			51	972	52	26,539,385			
	IV - Deposits with ceding companies			J.	3,	53	494	54	27,448,998	
D.	INVESTMENTS BENEFITING LIFE BUSINESS POLICYHOLDERS THAT BEAR THE RISK AND INVESTMENTS ARISING FROM PENSION FUND MANAGEMENT					33	131	54	=7711-733-	
	I - Investments relating to benefits linked to investment funds and market indices					55	1,403,522			
	II - Investments arising from pension fund management					56	6,819,748	57	8,223,270	
D.	bis TECHNICAL PROVISIONS - REINSURERS' SHARE II - LIFE BUSINESS									
	1. Mathematical provisions			63	11,710					
	2. Premium provision from supplementary insurance			64	11,710					
	3. Provision for amounts payable			65	2,203					
	4. Provision for profit sharing and reversals			66	2,203					
	5. Other technical provisions									
	6. Technical provisions where the investment risk			67						
	is borne by policyholders and provisions arising from									
	pension fund management			68				69	13,913	
				to be carri	ied forward				36,032,222	

Amounts for the previous year					
		Amounts fo	r the previous year		
		amount carried forward			
277 28 29 20 20 21 21 221 222 23 224 25 25 26 27 28 29 29 20 20 20 20 20 21 225 226 227 228 229 230 230 241 242 243 244 244 245 246 247 246 247					
277 28 29 20 20 21 21 221 222 23 224 25 25 26 27 28 29 29 20 20 20 20 20 21 225 226 227 228 229 230 230 241 242 243 244 244 245 246 247 246 247					
277 28 29 20 20 21 21 221 222 23 224 25 25 26 27 28 29 29 20 20 20 20 20 21 225 226 227 228 229 230 230 241 242 243 244 244 245 246 247 246 247					
277 28 29 20 20 21 21 221 222 23 224 25 25 26 27 28 29 29 20 20 20 20 20 21 225 226 227 228 229 230 230 241 242 243 244 244 245 246 247 246 247	216				
218 219					
220		219			
231					
222					
222	221				
223 224					
225 226 227 228 229 229 230 231 232 233 234 2400.633 243 244 245 245 246 247		224			
226 227 228 229 230 231 232 233 234 2,400,633 240 235 243 244 245 246 247					
226 227 228 229 230 231 232 233 234 2,400,633 240 235 243 244 245 246 247	775				
227 228 — — 229 — — 230 — — 231 232 — 233 234 2,400,633 — 235 — 236 237 — 243 — — 244 — — 245 — — 246 — — 247 — —					
229		228			
230 231 232 234 2,400,633 234 2,400,633 235 236 237 236 237 244 245 246 247	***/				
231 232 234 2,400,633 234 2,400,633 235 236 237 236 237 236 237 236 237 236 237 236 237 236 237 236 237 236 237 236 237 236 237 237 237 238					
233 234 2,400,633 235 236 237 243 24 244 24 245 246 247 247			232		
235 236 237 236 237 243 244 245 245 246 247 247 247 247 247 247 247 247 247 247		-5.		234	2,400,633
236 237			-33	-51	
236 237					
236 237					
236 237					
243 244 245 246 247					
244 245 246 247			230	23/	
244 245 246 247					
244 245 246 247		242			
245 246 247					
246 247					
247					
248 249		247			
248 249					
-1		248		249	
to be carried forward 2,400,633				.15	2,400,633

STATEMENT OF FINANCIAL POSITION - LIFE BUSINESS

ASSETS

			Amount	for the year	
			amount carried forward		36,032,222
E.	RECEIVABLES				
	I - Receivables relating to direct insurance business from:				
	1. Policyholders				
	a) for premiums for the year	71 66,429			
	b) for premiums for previous years	72	73 66,42	9	
	2. Insurance intermediaries		74 123,39	2	
	3. Insurance company current accounts		75 9,98	2	
	4. Policyholders and third parties for amounts to be collected		76	77 199,803	
	II - Receivables relating to reinsurance business, from:				
	1. Insurance and reinsurance companies		78 85	2	
	2. Reinsurance intermediaries		79	80 852	
	III - Other receivables			81 1,084,349	82 1,285,004
F.	OTHER ASSETS				
	I - Property, plant and equipment and inventories:				
	 Office furniture and machines and internal means of transport 		83		
	2. Movable assets entered in public registers		84		
	3. Plant and equipment		85		
	4. Inventories and sundry goods		86	87	
	II - Cash and cash equivalents				
	1. Bank deposits and post office accounts		88 296,75	4	
	2. Cheques and cash in hand		89	90 296,754	
	IV - Other assets				
	1. Transitory reinsurance accounts		92		
	2. Sundry assets		93 129,44	0 94 129,440	95 426,194
	of which Liaison account with Non-Life business		901		
G.	ACCRUALS AND DEFERRALS				
	1. Interest			96 227,873	
	2. Rental income			97	
	3. Other accruals and deferrals			98 4,602	99 232,476
TO	TAL ASSETS				100 37,975,895

	Amounts fo	r the previous year		
	amount carried forward			2,400,633
251				
252	253			
-	254			
	255			
	256	257		
	-5-	-5/		
	258			
	259	260		
	259		252	
		261	262	
	263			
	264			
	265			
	266	267		
	100	207		
	268			
	269	270		
	209	2/0		
	070			
	272			
	273	274	275	
	903			
		276		
		277		
		278 618		618
			280	2,401,251

STATEMENT OF FINANCIAL POSITION - LIFE BUSINESS

LIABILITIES AND SHAREHOLDERS' EQUITY

				Amount	s for the year	-	
Α.	SHAREHOLDERS' EQUITY						
	I - Subscribed capital or equivalent provision			101	841,323		
	II - Share premium reserve			102	981,205		
	III -Revaluation reserves			103			
	IV -Legal reserve			104	168,265		
	V -Statutory reserve			105			
	VI - Reserve for shares of the holding company			400			
	VII - Other reserves			107	208,234		
	VIII - Retained profit (loss)			108	, , ,		
	IX - Profit (loss) for the year			109	207,834		
	X - Negative reserve for treasury shares			401	,, ,,	110	2,406,861
В.	SUBORDINATED LIABILITIES					111	737,500
C.	TECHNICAL PROVISIONS						
	II - LIFE BUSINESS						
	1. Mathematical provisions	118	25,711,589				
	2. Premium provision from supplementary insurance	119	618				
	3. Provision for amounts payable	120	242,017				
	4. Provision for profit sharing and reversals	121	4,416				
	5. Other technical provisions	122	98,038			123	26,056,679
D.	TECHNICAL PROVISIONS WHERE THE INVESTMENT RISK IS BORNE BY POLICYHOLDERS AND INVESTMENTS ARISING FROM PENSION FUND MANAGEMENT					-5	. 2 . 73
	I - Provisions relating to contracts connected to investment funds and market indices			125	1,403,522		
	II - Provisions arising from pension fund management			126	6,819,748	127	8,223,270
		to be carri	ed forward				37,424,310

A	mounts for	the previous y	ear	
	281	841,323		
	282	981,205		
	283	3-13		
		168,265		
	284	100,205		
	285			
	500	_		
	287	208,234		
	288			
	289			
	501		290	2,199,027
			291	
298				
299				
300				
301				
302			303	
	305			
			207	
	306		307	2100.027
to be carried forward				2,199,027

STATEMENT OF FINANCIAL POSITION - LIFE BUSINESS

LIABILITIES AND SHAREHOLDERS' EQUITY

				Amount	s for the year	-	
		amount carried	dforward				37,424,310
E.	PROVISIONS FOR RISKS AND CHARGES						
	1. Post-employment benefits and similar obligations			128			
	2. Provisions for taxes			129	207		
	3. Other provisions			130	37,594	131	37,802
F.	DEPOSITS RECEIVED FROM REINSURERS					132	4,855
G.	PAYABLES AND OTHER LIABILITIES						
	I - Payables arising from direct insurance business, to:						
	1. Insurance intermediaries	133	1,344				
	2. Insurance company current accounts	134					
	3. Policyholders for guarantee deposits and premiums	135	152				
	4. Guarantee funds in favour of the policyholders	136	12,707	137	14,203		
	II - Payables arising from reinsurance business, to:						
	1. Insurance and reinsurance companies	138	8,087				
	2. Reinsurance intermediaries	139		140	8,087		
	III - Bond loans			141	200,000		
	IV - Payables to banks and financial institutions			142			
	V - Collateralised payables			143			
	VI - Sundry loans and other financial payables			144	4,394		
	VII - Post-employment benefits			145	2,146		
	VIII - Other payables						
	1. Policyholders' tax due	146	174				
	2. Sundry tax payables	147	40,253				
	3. Social security charges payable	148					
	4. Sundry payables	149	23,090	150	63,517		
	IX - Other liabilities						
	1. Transitory reinsurance accounts	151					
	2. Commissions for premiums under collection	152	1,057				
	3. Sundry liabilities	153	188,844	154	189,901	155	482,248
	of which Account connecting the Non-Life business	902	25,582	2,		33	
Н.	ACCRUALS AND DEFERRALS	<u> </u>					
	1. Interest			156	26,681		
	2. Rental income			157			
	3. Other accruals and deferrals			158		159	26,681
TO	TAL LIABILITIES AND SHAREHOLDERS' EQUITY					160	37,975,895

	mounts for the previous y	/ear	
amount carried forward			2,199,027
	308		
	309		
	310	311	
		312	
		5	
313			
		1	
314		+	
315			
316	317	1	
318		1	
319	320		
	321 200,000		
	322		
	323		
	324		
	325		
326			
327			
328			
329	330		
331			
332		1	
333	334	335	200,000
	4رد	333	200,000
904		1	
	- 2224		
	336 2,224	1	
	337		
	338	339	2,224
		340	2,401,251

Statement of breakdown of the profit (loss) for the year between the Non-Life business and the Life business

			Non-Life business		Life business		Total
Technical result		1	800,704	21		41	1,005,461
Gains on investments	+	2	984,181			42	984,181
Assets and financial charges	-	3	367,399			43	367,399
Share of profits on investments transferred from the Life business technical account	+			24	98,917	44	98,917
Share of profits on investments transferred to the Non-Life business technical account	-	5	387,806			45	387,806
Interim operating result		6	1,029,679	26	303,674	46	1,333,353
Other income	+	7	253,535	27	69,552	47	323,087
Other charges	-	8	553,796	28	93,869	48	647,665
Extraordinary income	+	9	208,327	29	2,192	49	210,519
Extraordinary expenses	-	10	192,132	30	25,902	50	218,034
Pre-tax profit (loss)		11	745,613	31	255,647	51	1,001,260
Income tax for the year	-	12	177,456	32	47,813	52	225,269
Profit (loss) for the year		13	568,157	33	207,834	53	775,991

Annex 4

Assets - Changes in the year in intangible assets (item B) and land and buildings (item C.I)

		-		1	
			Intangible assets B		Land and buildings C.I
Gross opening balance	+	+	1 103	31	
Increases in the year	+	+	2 4,536,137	32	1,613,194
for: purchases or increases			3 131,904	33	18
reversals of impairment losses			4	34	
write backs			5	35	
other changes			6 4,404,232	36	1,613,177
Decreases in the year	-	- [7 2,635	37	332,733
for: sales or decreases			8 2,635	38	332,283
write-downs			9	39	450
other changes			10	40	
Gross closing balance (a)			11 4,533,605	41	1,280,461
Amortisation/depreciation:					
Opening balance	+	+	12	42	
Increases in the year	+	+	13 2,395,018	43	465,220
for: amount of amortisation for the year		Ĺ	183,384	44	36,616
other changes		Ĺ	15 2,211,634	45	428,604
Decreases in the year	=	- [16 379	46	82,201
for: decreases for disposals		Ĺ	17 379	47	82,201
other changes		Ĺ	18	48	
Closing balance amortisation/depreciation (b)		Ĺ	19 2,394,639	49	383,019
Carrying amount (a - b)		Ĺ	₂₀ 2,138,966	50	897,441
Current value				51	1,052,692
Total write-backs		Ĺ	22	52	63,210
Total write-downs			23	53	78,568

Assets - Changes in the year in investments in group companies and other investees: shares and holdings (item C.II.1), bonds (item C.II.2) and loans (item C.II.3)

			Shares and holdings C.II.1		Bonds C.II.2		Loans C.II.3
Opening balance	+	1	7,544,256	21	3,000	41	450,000
Increases in the year:	+	2	6,650,561	22	75,396	42	987,828
for: purchases, subscriptions or lending		3	1,377,770	23	4,988	43	145,000
reversals of impairment losses		4		24		44	_
write-backs		5		25		45	
other changes		6	5,272,791	26	70,409	46	842,828
Decreases in the year	-	7	9,314,268	27	3,000	47	736,813
for: sales or repayments		8	200	28	3,000	48	486,813
write-downs		9	61,838	29		49	
other changes		10	9,252,229	30		50	250,000
Carrying amount		11	4,880,549	31	75,396	51	701,015
Current value		12	6,251,024	32	80,845	52	701,015
Total write-backs		13	40,763	33		53	
Total write-downs		14	1,398,310	34		54	
Item C.II.2 includes							
Listed bonds				61			73,896
Unlisted bonds				62			1,500
Carrying amount				63			75,396
of which convertible bonds				64			

Assets - Statement with information relating to investees (*)

Ord.		Listed	Business		
No.(**)	Type (1)	unlisted (2)	conducted	Name and registered office	Currency
3	b	NL	9	Gruppo Una Spa-Milano-IT	242
4	b	NL	9	Unipolservice S.P.ATorino-IT	242
6	b	NL	1	Bim Vita Spa (Ex Vitasi)-Torino-IT	242
7	b	NL	9	Casa Di Cura Villa Donatello-Firenze-IT	242
8	b	NL	9	Centro Oncol. F.No Casa Di Cura In Liquidazione-Sesto Fiorentino-IT	242
9	b	NL	1	Ddor Novi Sad Ord Eur-Novi Sad-RS	242
12	b	NL	2	Finsai International Sa-Luxembourg-LU	242
21	b	NL	4	Nuove Iniziative Toscane Srl-Firenze-IT	242
26	b	NL	6	Unipol Investimenti Sgr S.P.ATorino-IT	242
28	b	NL	8	Tenute Del Cerro S.P.A. (Ex Saiagricola)-Montepulciano-IT	242
31	b	NL	9	Unipol Welfare Solutions S.R.LFirenze-IT	242
35	d	NL	2	Fin. PrivMilano-IT	242
39	е	NL	6	Acomea Sgr (Ex Sai Asset Management Sgr)-Milano-IT	242
40	е	NL	9	Compagnia Aerea Italiana Spa Ex Alitalia-Fiumicino-IT	242
41	е	NL	3	Banca Popolare Etica Scarl-Padova-IT	242
42	е	NL	9	Città Studi Spa-Biella-IT	242
46	е	NL	4	Ex Var Scs-Luxembourg-LU	242
48	е	NL	3	Banca Dell'Elba Credito Cooperativo-Portoferraio-IT	242
49	е	NL	9	Istituto Europeo Di Oncologia-Milano-IT	242
52	d	NL	7	Uci - Ufficio Centrale Italiano-Milano-IT	242
55	b	NL	4	Midi Srl-Bologna-IT	242
60	е	NL	1	Syneteristiki Insurance Sa-Atene-GR	242
61	е	NL	1	The Co-Operators Group Sa-Guelph-CA	242
62	е	NL	3	Banca Di Bologna Spa-Bologna-IT	242
64	е	NL	9	Cooptech Scarl-Roma-IT	242
65	е	NL	9	Fondazione Unipolis-Bologna-IT	242
66	е	NL	9	Inforcoop Scarl-Roma-IT	242
68	е	NL	7	Consorzio Energia Fiera District In Liquidazione-Bologna-IT	242
69	b	NL	2	Unipol Finance S.P.ABologna-IT	242
70	е	NL	4	Euromilano Spa-Milano-IT	242
81	b	NL	9	Irma S.R.LBologna-IT	242
82	е	NL	1	Tirrena Assicurazioni Spa-Roma-IT	242
83	d	NL	4	Garibaldi Sca-Luxembourg-LU	242
87	d	NL	4	Isola (Ex Hedf Isola)-Luxembourg-LU	242
94	b	NL	9	-	242

(*) The group companies and the other companies in which an interest is held directly, also via a trust company or a third party, must be listed.

(***) The order number must be higher than "0" $\,$

(1) Type

a = Holding companies

b = Subsidiaries

c = Affiliates

d = Associates

e = Others

(2) Enter L for securities traded on regulated markets and NL for the others

(3) Business conducted

1 = Insurance company

2 = Financial company

3 = Ban

4 = Real Estate company

5 = Trust company

6 = Management company distributing mutual investment funds

7 = Consortium

8 = Industrial company

9 = Other company or entity

(4) Amounts in original

(5) Specify the entire stake held

Share o	canital				Portion held (5)	
Silare	apteat		Profit or loss		1 or tion neta (3)	
Amount (4)	Number of shares	Shareholders' equity (***)	of the year (***) (4)	Direct %	Indirect %	Total %
37,817,599	37,817,599	67,011,534	22,526,345	100.00		100.00
2,619,061	2,619,061	9,348,974	1,846,118	100.00		100.00
11,500,000	11,500,000	26,959,096	2,351,265	50.00		50.00
361,200	70,000	68,223,807	2,584,867	100.00		100.00
182,000	350,000	9,659,891	161,649	100.00		100.00
3,379,089,440	2,246,735	87,969,980	10,230,829	100.00		100.00
100,000	401,566	107,460	(17,766)	63.85		63.85
26,000,000	50,000,000	74,220,327	(2,584,222)	100.00		100.00
3,913,588	3,913,588	25,423,065	7,851,786	100.00		100.00
66,000,000	66,000,000	79,417,672	462,585	100.00		100.00
104,000	200,000	2,628,438	404,082	100.00		100.00
20,000	20,000	109,040,164	14,767,778	28.57		28.57
4,600,000	577,500			8.66		8.66
3,526,838	82,769,806,291			0.04		0.04
95,444,738	1,817,995			0.14		0.14
18,235,000	18,235,000			0.02		0.02
2,824,495	45,815			1.75		1.75
80,579,007	80,579,007			14.37		14.37
523,598	1,026,663	3,875,267	2,085,830	38.22	0.10	38.32
112,000,000	112,000,000	146,480,521	1,025,070	100.00		100.00
7,907,924	26,359,747			18.73		18.73
9,158,000	168,625			11.86		11.86
44,264,672	857,178			0.09		0.09
43,344	84			5.95		5.95
258,230	1			100.00		100.00
889,550	889,550			2.44		2.44
33,000	14			6.67		6.67
32,000,000	32,000,000	243,805,199	6,918,726	100.00		100.00
100,000	100,000	5,221,136	1,484,531	100.00		100.00
17,850,000	35,000,000			11.14		11.14
5,000,000	5,000,000	84,008,010	(9,204,232)	100.00		100.00

 $^{(\}mbox{\ensuremath{^{\prime\prime\prime}}}\mbox{\ensuremath{^{\prime\prime}}}\mbox{\ensuremath{^{\prime\prime}}}\mbox{\ensuremath{^{\prime\prime}}}\mbox{\ensuremath{^{\prime\prime}}}\mbox{\ensuremath{^{\prime\prime\prime}}}\mbox{\ensuremath{^$

Assets - Statement with information relating to investees (*)

		Listed	Business		
Ord. No.(**)	Type (1)	unlisted (2)	conducted	Name and registered office	Currency
95	d	NL	4	Borsetto Srl-Torino-IT	242
97	d	NL	9	Funivie Del Piccolo San Bernardo Spa-La Thuile-IT	242
98	b	NL	9	Ital H&R Srl-Bologna-IT	242
99	b	NL	4	Marina Di Loano Spa-Loano (SV)-IT	242
100	b	NL	4	Meridiano Secondo Srl-Milano-IT	242
105	b	NL	1	Siat-Genova-IT	242
108	b	NL	9	Leithà Srl-Bologna-IT	242
110	b	NL	1	Linear Assicurazioni Spa-Bologna-IT	242
111	b	NL	1	Unisalute Spa-Bologna-IT	242
112	Ь	NL	1	Arca Vita Spa-Verona-IT	242
113	d	L	3	Bper Banca Spa-Modena-IT	242
114	Ь	NL	2	Unipolrec Spa-Bologna-IT	242
118	b	NL	9	Centri Medici Dyadea Srl-Bologna-IT	242
119	е	NL	4	Visconti Srl-Milano-IT	242
120	b	NL	9	Cambiomarcia Srl-Bologna-IT	242
122	b	NL	9	Unipolrental Spa-Reggio Emilia-IT	242
123	Ь	NL	9	Berebel S.P.ABologna-IT	242
124	е	NL	6	Nextalia Sgr Spa Cat. B-Milano-IT	242
125	b	NL	2	Unipolpay Spa-Bologna-IT	242
126	b	NL	9	Davinci Healthcare S.R.LMilano-IT	242
127	b	NL	9	I.Car Srl-Zola Predosa (BO)-IT	242
128	b	NL	4	Immobiliare C.S. Srl-Reggio Emilia-IT	242
129	b	NL	9	Unipol Motor Partner S.R.LZola Predosa (BO)-IT	242
130	р	NL	9	Tantosvago S.R.L. Società Benefit-Milano-IT	242
131	b	NL	7	Unipolassistance S.C.R.LTorino-IT	242
132	b	NL	9	Unipolhome Spa-Bologna-IT	242
133	b	NL	9	Welbee Spa-Bologna-IT	242
134	d	L	3	Banca Popolare Di Sondrio Spa-Sondrio-IT	242
135	þ	NL	1	Cronos Vita Assicurazioni Spa-Milano-IT	242
136	b	NL	1	Ddor Re Ado-Novi Sad-RS	242
138	b	NL	9	Società E Salute Spa-Milano-IT	242
139	b	NL	9	Tenute Del Cerro Wines Srl-Montepulciano-IT	242
140	b	NL	1	Unipolre Designated Activity Company-Dublino-IE	242
141	b	NL	2	Unipol Finance Srl-Bologna-IT	242
142	b	NL	1	Unipol Investment S.P.A. (Ex Linear Life)-Bologna-IT	242

^(*) The group companies and the other companies in which an interest is held directly, also via a trust company or a third party, must be listed.

(1) Typea = Holding companiesb = Subsidiaries

c = Affiliates d = Associates

d = Associates e = Others

(2) Enter L for securities traded on regulated markets and NL for the others

(3) Business conducted

1 = Insurance company 2 = Financial company

3 = Bank

4 = Real Estate company

5 = Trust company

6 = Management company distributing mutual investment funds

7 = Consortium 8 = Industrial company

9 = Other company or entity

(4) Amounts in original

(5) Specify the entire stake held

^(**) The order number must be higher than "0"

Chara	capital				Portion held (5)	
Sildle	Capital		Profit or loss		Portionneid (5)	
Amount (4)	Number of shares	Shareholders' equity (****)	of the year (***) (4)	Direct %	Indirect %	Total %
1,769,660	1,769,660	1,696,887	(24,122)	44.93		44.93
10,713,416	6,121,952	17,116,461	2,371,184	23.55		23.55
13,312	13,312	317,663	66,300	100.00		100.00
5,536,000	5,536	80,057,580	1,128,903	100.00		100.00
2,000,000	2,000,000	321,536,093	1,821,755	100.00		100.00
38,000,000	38,000,000	70,207,203	5,888,621	94.69		94.69
100,000	100,000	3,274,450	757,862	100.00		100.00
19,300,000	19,300,000	137,982,326	12,103,568	100.00		100.00
78,028,566	78,028,566	307,444,931	98,820,741	98.99		98.99
208,279,080	34,713,180	454,317,648	138,963,598	63.39		63.39
2,121,637,109	1,421,624,324	11,564,280,000	1,402,649,000	19.77		19.77
290,122,715	290,122,715	402,963,168	9,350,000	100.00		100.00
11,000,000	11,000,000			7.60		7.60
250,000	250,000	796,228	(249,728)	100.00		100.00
281,244,899	281,244,899	267,317,234	(124,763,912)	97.78		97.78
120,000	120,000	1,739,420	(5,104,712)	100.00		100.00
1,025,000	1,025,000			4.88		4.88
27,350,000	27,350,000	29,887,035	(6,064,648)	100.00		100.00
332,723	332,723	6,085,461	(4,191,373)	80.26		80.26
300,000	300,000	24,887,074	3,078,953	100.00		100.00
100,000	100,000	13,284,277	605,433	100.00		100.00
10,000	10,000	2,156,477	1,229,183	100.00		100.00
163,546	163,546	7,431,587	1,093,485	75.00		75.00
516,000	516,000	3,875,958	792,319	96.05	3.95	100.00
200,000	200,000	5,207,267	(2,141,755)	100.00		100.00
200,000	200,000	453,829	(266,819)	100.00		100.00
1,360,157,331	453,385,777	4,156,325,000	574,942,000	19.72		19.72
60,000,000	60,000,000	313,946,006	75,037,990	22.50		22.50
575,550,000	50,000	5,867,157	359,830	100.00		100.00
2,423,893	1,509,247	9,339,058	(4,068,931)	100.00		100.00
200,000	200,000	279,437	40,071	100.00		100.00

^(****) To be filled in only for subsidiaries and associates

Assets - Statement with information relating to investees (*)

Ord.		Listed	Business		
No.(**)	Type (1)	unlisted (2)	conducted	Name and registered office	Currency
143	b	NL	2	Unipolpart I Spa-Bologna-IT	242
144	b	L	1	Unipolsai OrdBologna-IT	242
145	b	NL	1	Unipolsai Ord. Voto Maggiorato-Bologna-IT	242

(*) The group companies and the other companies in which an interest is held directly, also via a trust company or a third party, must be listed.

(***) The order number must be higher than "0"

(1) Type

a = Holding companies

b = Subsidiaries

c = Affiliates

d = Associates

e = Others

(2) Enter L for securities traded on regulated markets and NL for the others

(3) Business conducted

1 = Insurance company

2 = Financial company

3 = Bank

4 = Real Estate company

5 = Trust company

6 = Management company distributing mutual investment funds

7 = Consortium

8 = Industrial company

9 = Other company or entity

(4) Amounts in original

(5) Specify the entire stake held

Share	capital			Portion held (5)	
Amount (4)	Number of shares	Shareholders' equity (***)	Profit or loss of the year (***) (4)	Indirect %	Total %

^(***) To be filled in only for subsidiaries and associates

Assets - Statement of changes in investments in group companies and other investees: shares and holdings

				Increases in the year	
Ord.			For	purchases	
No(1)	Type (2)	(3)	Name Quantity	Value	Other increases
3	Ь	D	Gruppo Una Spa		37,560
3	b	V	Gruppo Una Spa		34,673
4	b	D	Unipolservice S.P.A.		5,754
6	b	V	Bim Vita Spa (Ex Vitasi)		9,923
7	b	D	Casa Di Cura Villa Donatello		66,346
8	b	D	Centro Oncol. F.No Casa Di Cura In Liquidazione		8,900
9	b	D	Ddor Novi Sad Ord Eur		18,199
9	b	V	Ddor Novi Sad Ord Eur		72,790
12	b	D	Finsai International Sa		
12	b	V	Finsai International Sa		
21	b		Nuove Iniziative Toscane Srl		76,903
26	b	D	Unipol Investimenti Sgr S.P.A.		
26	b		Unipol Investimenti Sgr S.P.A.		5,940
28	b	D	Tenute Del Cerro S.P.A. (Ex Saiagricola)		66,569
28	b	V	Tenute Del Cerro S.P.A. (Ex Saiagricola)		4,900
31	b	D	Unipol Welfare Solutions S.R.L.		762
35	d		Fin. Priv.		27,446
39	е	D	Acomea Sgr (Ex Sai Asset Management Sgr)		175
39	е	V	Acomea Sgr (Ex Sai Asset Management Sgr)		242
40	е	D	Compagnia Aerea Italiana Spa Ex Alitalia		
41	е	D	Banca Popolare Etica Scarl		138
42	е	D	Città Studi Spa		4
46	е	D	Ex Var Scs		
48	е		Banca Dell'Elba Credito Cooperativo		41
49	е	D	Istituto Europeo Di Oncologia		11,881
52	d	D	Uci - Ufficio Centrale Italiano		218
			Totals C.II.1	1,107,270	5,543,291
	а		Holding companies		
	b		Subsidiaries	1,107,270	4,962,525
	С		Affiliates		
	d		Associates		558,959
	е		Others		21,807
			Total D.I		
			Total D.II		

(1) It must match the one stated in Annex 6

(2) Type

a = Holding companies

b = Subsidiaries

c = Affiliates

d = Associates

e = Others

(3) State

D for the investments allocated to the Non-Life business (item C.II.1)

 $V \quad \text{for the investments allocated to the Life business (item C.II.1)}$

 $V1\ \ for the investments allocated to the Life business (item D.1)$

V2 for the investments allocated to the Life business (item D.2)
The interest, also when split, must be

assigned the same order number

	Decreases in the year		Carrying a	amount (4)		
For	sales		,			
Quantity	Value	Other decreases	Quantity	Value	Cost	Current value
			18,530,624	37,560	121,169	37,560
			19,286,975	34,673	121,785	34,673
			2,619,061	5,754	22,990	5,754
			5,750,000	9,923	9,923	9,923
			70,000	66,346	73,325	66,346
			350,000	8,900	84,365	8,900
			449,376	18,199	54,477	18,199
			1,797,359	72,790	217,891	72,790
			181,679			
			74,704			
		1,518	50,000,000	75,385	243,813	75,385
			1,995,930	10,710	10,710	10,710
			1,917,658	5,940	5,947	5,940
			61,509,359	66,569	76,606	66,569
			4,490,641	4,900	6,126	4,900
			200,000	762	2,046	762
			5,714	27,446	29,552	27,446
			21,007	175	265	175
			28,993	242	436	242
			29,589,882		50,000	
			2,600	138	138	138
			3,950	4	18	4
			800	41	41	41
			11,581,062	11,881	19,170	11,881
			392,351	218	301	218
			332,33.	2.10	Je.	2.0
	200	9,314,068		4,880,549	6,278,859	6,251,024
		313. 11-22		1/2 2/3/13	-1-7-1-55	-1-5-11
		9,314,057		3,743,024	5,046,298	3,743,024
		5.5 11-57		5., 1371	3, 1, 1, 3, 1	5 1.57*
		11		1,115,918	1,131,748	2,486,393
	200			21,607	100,814	21,607

⁽⁴⁾ Highlight with a (*) if measured using the equity method (for Type b and D only)

Assets - Statement of changes in investments in group companies and other investees: shares and holdings

	1		T		1	
			-	Forn	Increases in the year purchases	
Ord. No(1)	Type (2)	(3)	Name	Quantity	Value	Other increases
55	1 ype (2)	(3) D		Qualitity	value	141,527
60	e	D	111111			2,124
61	e	D				1,232
62	e	D	·			43
64	e	D				4
65	e	D				258
66	е	D	·			
68	е	D	†			2
69	b	D				117,362
69	b	V				117,362
70	е	D	Euromilano Spa			200
81	b	D	Irma S.R.L.			100
82	е	D	Tirrena Assicurazioni Spa			
83	d	V	Garibaldi Sca			
87	d	V	Isola (Ex Hedf Isola)			
94	b	D				90,000
95	d	D	Borsetto Srl			773
97	d	D	Funivie Del Piccolo San Bernardo Spa			2,695
98	b	D				172
99	b	D				81,709
100	b	D				322,160
105	b	D				39,809
108	b	D				100
110	b	D				180,000
111	b	D				745,000
112	b	V				475,000
113	d	D				311,445
114	b	D	' '			46,635
114	b	V				10,766
118	b	D				19,142
119	e	D				413
120	b	D	Cambiomarcia Srl			1,046
122	b	D				341,194
123	b	D				20,620
124	е	D	Nextalia Sgr Spa Cat. B			5,050

(1) It must match the one stated in Annex 6

(2) Type

a = Holding companies

b = Subsidiaries

c = Affiliates

d = Associates

e = Others

(3) State

D for the investments allocated to the Non-Life business (item C.II.1)

 $V \quad \mbox{for the investments allocated to the Life business (item C.II.1)}$

 $V1\ \ for the investments allocated to the Life business (item D.1)$

V2 for the investments allocated to the Life business (item D.2)
The interest, also when split, must be

The interest, also when split, must be assigned the same order number

		ount (4)	Carrying amo		Decreases in the year	Decre
					es	For sales
Current value	Cost	Value	Quantity	Other decreases	Value	Quantity
141,527	141,527	141,527	112,000,000			
2,124	2,124	2,124	4,935,943			
1,232	1,232	1,232	20,000			
43	43	43	800			
4	4	4	5			
258	258	258	1			
	22		21,730			
2	2	2	1			
117,362	141,864	117,362	16,000,000			
117,362	135,822	117,362	16,000,000			
					200	13,000
100	980	100	100,000			
	21,175		3,900,000			
90,000	90,000	90,000	5,000,000			
762	3,868	762	795,065	11		
2,695	4,225	2,695	1,441,691			
172	418	172	13,312			
81,709	207,139	81,709	5,536			
322,160	343,519	322,160	2,000,000			
39,809	39,809	39,809	35,983,610			
100	100	100	100,000			
180,000	180,000	180,000	19,300,000			
745,000	745,000	745,000	77,242,993			
475,000	475,000	475,000	22,005,690			
1,686,488	638,940	629,935	281,107,395			
378,240	816,041	378,240	282,093,108			
10,766	21,345	10,766	8,029,607			
				19,142		
413	836	413	836,310			
736	31,994	736	250,000	310		
281,194	281,194	281,194	275,000,000	60,000		
20,620	20,620	20,620	120,000			
5,050	5,050	5,050	50,000			

⁽⁴⁾ Highlight with a (*) if measured using the equity method (for Type b and D only)

Assets - Statement of changes in investments in group companies and other investees: shares and holdings

				Increases in the year	
Ord.			For	purchases	
No(1)	Type (2)	(3)	Name Quantity	Value	Other increases
125	b	D	Unipolpay Spa		32,438
125	b	V	Unipolpay Spa		10,813
126	b	D	Davinci Healthcare S.R.L.		17,236
127	b	D	I.Car Srl		76,876
128	b	D	Immobiliare C.S. Srl		12,620
129	b	D	Unipol Motor Partner S.R.L.		3,285
130	b	D	Tantosvago S.R.L. Società Benefit		21,228
131	b	D	Unipolassistance S.C.R.L.		2,494
132	b	D	Unipolhome Spa		9,520
133	b	D	Welbee Spa		1,350
134	d	D	Banca Popolare Di Sondrio Spa		111,477
134	d	V	Banca Popolare Di Sondrio Spa		55,405
135	d	V	Cronos Vita Assicurazioni Spa		49,500
136	b	D	Ddor Re Ado		5,131
138	b	D	Società E Salute Spa		129,564
139	b	D	Tenute Del Cerro Wines Srl		186
139	b	V	Tenute Del Cerro Wines Srl		14
140	b	D	Unipolre Designated Activity Company		
140	b	V	Unipolre Designated Activity Company		
141	b	D	Unipol Finance Srl		
142	b	D	Unipol Investment S.P.A. (Ex Linear Life)		
143	b	D	Unipolpart I Spa		
144	b	D	Unipolsai Ord. 418,897,425	1,107,270	223,506
144	b	٧	Unipolsai Ord.		
145	b	D	Unipolsai Ord. Voto Maggiorato		1,257,341

⁽¹⁾ It must match the one stated in Annex 6

- (2) Type
 - a = Holding companies
 - b = Subsidiaries
 - c = Affiliates
 - d = Associates e = Others

- (3) State
 - D for the investments allocated to the Non-Life business (item C.II.1)
 - V for the investments allocated to the Life business (item C.II.1)
 - V1 for the investments allocated to the Life business (item D.1)
 - $V2\ for the investments allocated to the Life business (item D.2) \\ The interest, also when split, must be$
 - assigned the same order number

ring amount (4)			ear	Decreases in the	
				ales	Fo
itity	5	Other decreas	alue		Quantit
500					
500					
,057					
000					
000					
000					
659					
633					
000					
000					
000					
000					
000					
999					
,247					
392					
608					
	ו	482,8			
	_	528,5			
	3	463,1			
	1	1,331,9			
	3	6,426,6			

⁽⁴⁾ Highlight with a (*) if measured using the equity method (for Type b and D only)

Assets - Breakdown based on the use of other financial investments: shares and holdings, mutual investment fund units, bonds and other fixed-yield securities, mutual investment units and sundry financial investments (items C.III.1, 2, 3, 5, 7)

		Long-term use portfolio				Short-term u	ortfolio	Total					
I - Non-Life business	Carrying amount		(Current value		arrying amount	Current value			Carrying amount	Current value		
1. Shares and holdings in:	1	104,088	21	104,088	41	693,987	61	825,730	81	798,074	101	929,818	
a) listed shares	2		22		42	693,836	62	825,579	82	693,836	102	825,579	
b) unlisted shares	3	104,088	23	104,088	43	151	63	151	83	104,239	103	104,239	
c) holdings	4		24		44		64		84		104		
2. Mutual investment fund units .	5	479,719	25	576,122	45	2,099,103	65	2,415,753	85	2,578,822	105	2,991,875	
3. Bonds and other fixed-yield securities	6	4,485,202	26	4,333,539	46	2,446,682	66	2,542,629	86	6,931,884	106	6,876,168	
a1) Listed government securities	7	2,708,491	27	2,571,013	47	658,540	67	685,803	87	3,367,032	107	3,256,816	
a2) other listed securities	8	1,657,420	28	1,653,219	48	1,773,089	68	1,841,474	88	3,430,509	108	3,494,693	
b1) unlisted government securities	9	67,608	29	67,906	49		69		89	67,608	109	67,906	
b2) other unlisted securities	10	51,683	30	41,400	50	15,052	70	15,353	90	66,736	110	56,753	
c) convertible bonds	11		31		51		71		91		111		
5. Mutual investment units	12	•	32	•	52		72	•	92		112		
7. Sundry financial investments	13		33		53	77,135	73	101,164	93	77,135	113	101,164	

		Long-term u	se poi	rtfolio		Short-term u	se po	rtfolio	Total				
II - Life business	Carrying amount Current value		Ca	Carrying amount		Current value		Carrying amount		Current value			
1. Shares and holdings in:	121		141		161	789,563	181	910,613	201	789,563	221	910,613	
a) listed shares	122		142		162	639,562	182	760,612	202	639,562	222	760,612	
b) unlisted shares	123		143		163	150,001	183	150,001	203	150,001	223	150,001	
c) holdings .	124		144		164		184		204		224		
2. Mutual investment fund units	125	22,241	145	22,804	165	3,049,335	185	3,341,164	205	3,071,577	225	3,363,968	
3. Bonds and other fixed-yield securities	126	18,395,501	146	17,623,446	166	4,171,680	186	4,320,641	206	22,567,181	226	21,944,087	
a1) Listed government securities	127	13,334,520	147	12,782,238	167	1,644,763	187	1,720,803	207	14,979,284	227	14,503,041	
a2) other listed securities	128	4,795,837	148	4,577,529	168	2,509,884	188	2,582,805	208	7,305,721	228	7,160,335	
b1) unlisted government securities	129	164,173	149	175,877	169		189		209	164,173	229	175,877	
b2) other unlisted securities	130	100,971	150	87,802	170	17,033	190	17,033	210	118,003	230	104,834	
c) convertible bonds	131		151		171		191		211		231		
5. Mutual investment units	132		152		172		192		212		232		
7. Sundry financial investments	133		153		173	972	193	466	213	972	233	466	

Assets - Changes in the year in other financial investments with long-lived use: shares and holdings, mutual investment fund units, bonds and other fixed-yield securities, mutual investment units and sundry financial investments (items C.III.1, 2, 3, 5, 7)

		Shares ar		Mutual investment		Bonds and other fixed-	Mutual investment		Sundry financial
		holding	_			yield securities	units		investments
		C.II	1.1	fund units C.III.2		C.III.3	C.III.5		C.III.7
Opening balance	+	1		21	41	377,566	81	101	
Increases in the year:	+	2 133,9	77	22 547,708	42	23,964,755	82	102	
for: purchases		3 2,55	0	171,657	43	710,029	83	103	
reversals of impairment losses		4		24	44	4	84	104	
transfers from the short-term portfolio		5		25	45	5	85	105	
other changes		6 131,42	6	26 376,051	46	23,254,726	86	106	
Decreases in the year:	_	7 29,88	9	27 45,748	47	1,461,619	87	107	
for: sales		8 1,2	15	28	48	1,380,549	88	108	
write-downs		9		29	49	9	89	109	
transfers to the short-term portfolio		10		30	50)	90	110	
other changes		11 28,67	4	31 45,748	51	81,070	91	111	
Carrying amount		12 104,08	8	₃₂ 501,960	52	22,880,703	92	112	
Current value		13 104,08	8	₃₃ 598,926	53	21,956,985	93	113	

Annex 10

Assets - Changes in the year in loans and bank deposits (items C.III.4, 6)

				Bank deposits C.III.6	
Opening balance	+	1		21	
Increases in the year:	+	2	42,347	22	649,733
for: lending		3	20,818		
reversals of impairment losses		4			
other changes		5	21,529		
Decreases in the year:	-	6	20,923	26	548,283
for: repayments		7	20,923		
write-downs		8			
other changes		9			
Carrying amount		10	21,424	30	101,451

Annex 11

Assets - Statement of assets relating to benefits linked to investment funds and market indices (item D.I)

		Curr	ent value	Acqu	isition cost
		Year	Previous year	Year	Previous year
I. Land and buildings	1		21	41	61
II. Investments in group companies and other investees:					
1. Shares and holdings	2		22	42	62
2. Bonds	3		23	43	63
3. Loans	4		24	44	64
III. Mutual investment fund units	5	1,161,320	25	45 929,767	65
IV. Other financial investments:					
1. Shares and holdings	6	5,487	26	46 6,925	66
2. Bonds and other fixed-yield securities	7	150,130	27	47 158,665	67
3. Bank deposits	8		28	48	68
4. Sundry financial investments	9	247	29	49 247	69
V. Other assets	10	2,538	30	50 2,538	70
VI. Cash and cash equivalents	11	87,269	31	51 87,269	71
Payables and expenses	12	(3,469)	32	52 (3,469)	72
	13		33	53	73
Total	14	1,403,522	34	⁵⁴ 1,181,942	74

4

Annex 11/1

INDEX LINKED

		Curr	ent value	Acqu	isition cost
		Year	Previous year	Year	Previous year
I. Land and buildings	1		21	41	61
II. Investments in group companies and other investees:					
1. Shares and holdings	2		22	42	62
2. Bonds	3		23	43	63
3. Loans	4		24	44	64
III. Mutual investment fund units	5		25	45	65
IV. Other financial investments:					
1. Shares and holdings	6	281	26	46 380	66
2. Bonds and other fixed-yield securities	7		27	47 1,004	67
3. Bank deposits	8		28	48	68
4. Sundry financial investments	9	247	29	49 247	69
V. Other assets	10		30	50	70
VI. Cash and cash equivalents	11		31	51	71
	12		32	52	72
	13		33	53	73
Total	14	528	34	₅₄ 1,63 1	74

UNIT LINKED

Annex11/2

		Curr	ent value	Acqu	isition cost
		Year	Previous year	Year	Previous year
I. Land and buildings	1		21	41	61
II. Investments in group companies and other investees:					
1. Shares and holdings	2		22	42	62
2. Bonds	3		23	43	63
3. Loans	4		24	44	64
III. Mutual investment fund units	5	1,161,320	25	45 929,767	65
IV. Other financial investments:					
1. Shares and holdings	6	5,206	26	46 6,545	66
2. Bonds and other fixed-yield securities	7	150,130	27	47 157,662	67
3. Bank deposits	8		28	48	68
4. Sundry financial investments	9		29	49	69
V. Other assets	10	2,538	30	50 2,538	70
VI. Cash and cash equivalents	11	87,269	31	51 87,269	71
Payables and expenses	12	(3,469)	32	52 (3,469)	72
	13		33	53	73
Total	14	1,402,994	34	54 1,180,311	74

Annex 12

Assets - Statement of assets arising from pension fund management (item D.II)

		Curren	t value	Acquisi	tion cost	
		Year	Previous year	Year	Previous year	
I. Investments in group companies and other investees:						
1. Shares and holdings	1		21	41	61	
2. Bonds	2		22	42	62	
II. Other financial investments:						
1. Shares and holdings	3	127,543	23	43 99,897	63	
2. Bonds and other fixed-yield securities	4	5,710,224	24	44 5,015,818	64	
3. Mutual investment fund units	5	805,193	25	45 685,994	65	
4. Bank deposits	6		26	46	66	
5. Sundry financial investments	7		27	47	67	
III. Other assets	8	55,883	28	48 39,557	68	
IV. Cash and cash equivalents	9	154,195	29	49 119,925	69	
Securities to be settled, payables and sundry liabilities	10	(33,291)	30	50 (24,894)	70	
	11		31	51	71	
Total	12	6,819,748	32	5,936,297	72	

Annex 12/04

UNIPOL PREVIDENZA FPA

4

		_				
		Curren	t value	Acquisi	tion cost	
		Year	Previous year	Year	Previous year	
I. Investments in group companies and other investees:						
1. Shares and holdings	1		21	41	61	
2. Bonds	2		22	42	62	
II. Other financial investments:						
1. Shares and holdings	3	127,543	23	43 99,897	63	
2. Bonds and other fixed-yield securities	4	403,207	24	44 420,169	64	
3. Mutual investment fund units	5	400,690	25	₄₅ 356,619	65	
4. Bank deposits	6		26	46	66	
5. Sundry financial investments	7		27	47	67	
III. Other assets	8	4,733	28	48 4,733	68	
IV. Cash and cash equivalents	9	23,546	29	49 23,546	69	
Securities to be settled, payables and sundry liabilities	10	(7,606)	30	50 (7,606)	70	
	11		31	51	71	
Total	12	952,113	32	52 897,359	72	

Annex 12/08

ARCO

		Curren	t value	Acquisit	tion cost
		Year	Previous year	Year	Previous year
I. Investments in group companies and other investees:					
1. Shares and holdings	1		21	41	61
2. Bonds	2		22	42	62
II. Other financial investments:					
1. Shares and holdings	3		23	43	63
2. Bonds and other fixed-yield securities	4	111,992	24	44 114,256	64
3. Mutual investment fund units	5	5,208	25	45 3,885	65
4. Bank deposits	6		26	46	66
5. Sundry financial investments	7		27	47	67
III. Other assets	8	966	28	48 966	68
IV. Cash and cash equivalents	9	999	29	49 999	69
Securities to be settled, payables and sundry liabilities	10	82	30	50 82	70
	11		31	51	71
	12	119,246	32	₅₂ 120,187	72

Annex 12/10

ALIFOND

		Curren	t value	Acquisi	tion cost
		Year	Previous year	Year	Previous year
I. Investments in group companies and other investees:					
1. Shares and holdings	1		21	41	61
2. Bonds	2		22	42	62
II. Other financial investments:					
1. Shares and holdings	3		23	43	63
2. Bonds and other fixed-yield securities	4	210,834	24	44 210,525	64
3. Mutual investment fund units	5	26,151	25	45 24,210	65
4. Bank deposits	6		26	46	66
5. Sundry financial investments	7		27	47	67
III. Other assets	8	1,783	28	48 1,783	68
IV. Cash and cash equivalents	9	4,729	29	49 4,729	69
Securities to be settled, payables and sundry liabilities	10	(218)	30	50 (218)	70
	11		31	51	71
Total	12	243,279	32	52 241,030	72

Annex 12/11

BYBLOS

		Curren	t value	Acquisition cost		
		Year	Previous year	Year	Previous year	
I. Investments in group companies and other investees:						
1. Shares and holdings	1		21	41	61	
2. Bonds	2		22	42	62	
II. Other financial investments:						
1. Shares and holdings	3		23	43	63	
2. Bonds and other fixed-yield securities	4	185,573	24	44 186,741	64	
3. Mutual investment fund units	5	20,363	25	45 18,798	65	
4. Bank deposits	6		26	46	66	
5. Sundry financial investments	7		27	47	67	
III. Other assets	8	872	28	48 872	68	
IV. Cash and cash equivalents	9	2,079	29	49 2,079	69	
Securities to be settled, payables and sundry liabilities	10	654	30	50 654	70	
	11		31	51	71	
Total	12	209,542	32	52 209,146	72	

Annex 12/13

TELEMACO

		Curren	t value	Acquisition cost		
		Year	Previous year	Year	Previous year	
I. Investments in group companies and other investees:						
1. Shares and holdings	1		21	41	61	
2. Bonds	2		22	42	62	
II. Other financial investments:						
1. Shares and holdings	3		23	43	63	
2. Bonds and other fixed-yield securities	4	156,884	24	44 156,250	64	
3. Mutual investment fund units	5	13,595	25	45 9,743	65	
4. Bank deposits	6		26	46	66	
5. Sundry financial investments	7		27	47	67	
III. Other assets	8	1,669	28	48 1,669	68	
IV. Cash and cash equivalents	9	233	29	49 233	69	
Securities to be settled, payables and sundry liabilities	10	(563)	30	50 (563)	70	
	11		31	51	71	
Total	12	171,818	32	₅₂ 167,332	72	

Annex 12/16

FONDAPI

		Curren	t value	Acquisit	ion cost
		Year	Previous year	Year	Previous year
I. Investments in group companies and other investees:					
1. Shares and holdings	1		21	41	61
2. Bonds	2		22	42	62
II. Other financial investments:					
1. Shares and holdings	3		23	43	63
2. Bonds and other fixed-yield securities	4	128,029	24	44 124,376	64
3. Mutual investment fund units	5	9,635	25	45 6,391	65
4. Bank deposits	6		26	46	66
5. Sundry financial investments	7		27	47	67
III. Other assets	8	947	28	48 947	68
IV. Cash and cash equivalents	9	4,163	29	49 4,163	69
Securities to be settled, payables and sundry liabilities	10	(299)	30	50 (299)	70
	11		31	51	71
Total	12	142,475	32	52 135,578	72

Annex 12/19

FONTE

		Curren	t value	Acquisi	tion cost
		Year	Previous year	Year	Previous year
I. Investments in group companies and other investees:					
1. Shares and holdings	1		21	41	61
2. Bonds	2		22	42	62
II. Other financial investments:					
1. Shares and holdings	3		23	43	63
2. Bonds and other fixed-yield securities	4	776,038	24	44 795,685	64
3. Mutual investment fund units	5	123,947	25	45 108,814	65
4. Bank deposits	6		26	46	66
5. Sundry financial investments	7		27	47	67
III. Other assets	8	5,534	28	48 5,534	68
IV. Cash and cash equivalents	9	20,600	29	49 20,600	69
Securities to be settled, payables and sundry liabilities	10	(1,070)	30	50 (1,070)	70
	11		31	51	71
Total	12	925,049	32	52 929,563	72

Annex 12/21

PERSEO SIRIO GAR.

		Curren	t value	Acquisition cost	
		Year	Previous year	Year	Previous year
I. Investments in group companies and other investees:					
1. Shares and holdings	1		21	41	61
2. Bonds	2		22	42	62
II. Other financial investments:					
1. Shares and holdings	3		23	43	63
2. Bonds and other fixed-yield securities	4	410,849	24	44 410,479	64
3. Mutual investment fund units	5	41,457	25	45 37,542	65
4. Bank deposits	6		26	46	66
5. Sundry financial investments	7		27	47	67
III. Other assets	8	3,089	28	48 3,089	68
IV. Cash and cash equivalents	9	21,972	29	49 21,972	69
Securities to be settled, payables and sundry liabilities	10	(1,408)	30	50 (1,408)	70
	11		31	51	71
Total	12	475,958	32	52 471,672	72

Annex 12/23

F.DO PENS. PREV. COOPERATIVA GAR.

		Curren	t value	Acquisit	tion cost	
		Year	Previous year	Year	Previous year	
I. Investments in group companies and other investees:						
1. Shares and holdings	1		21	41	61	
2. Bonds	2		22	42	62	
II. Other financial investments:						
1. Shares and holdings	3		23	43	63	
2. Bonds and other fixed-yield securities	4	480,071	24	44 464,867	64	
3. Mutual investment fund units	5		25	45	65	
4. Bank deposits	6		26	46	66	
5. Sundry financial investments	7		27	47	67	
III. Other assets	8	2,262	28	48 2,262	68	
IV. Cash and cash equivalents	9	543	29	49 543	69	
Securities to be settled, payables and sundry liabilities	10	(1,644)	30	50 (1,644)	70	
	11		31	51	71	
Total	12	481,231	32	52 466,027	72	

Annex 12/25

F.DO PENS CARIPLO GAR.

		Current value			ion cost
		Year	Previous year	Year	Previous year
I. Investments in group companies and other investees:					
1. Shares and holdings	1		21	41	61
2. Bonds	2		22	42	62
II. Other financial investments:					
1. Shares and holdings	3		23	43	63
2. Bonds and other fixed-yield securities	4	6,455	24	44 6,389	64
3. Mutual investment fund units	5	290	25	45 196	65
4. Bank deposits	6		26	46	66
5. Sundry financial investments	7		27	47	67
III. Other assets	8	72	28	48 72	68
IV. Cash and cash equivalents	9	197	29	49 197	69
Securities to be settled, payables and sundry liabilities	10	(230)	30	50 (230)	70
	11		31	51	71
Total	12	6,784	32	52 6,625	72

Annex 12/26

F.DO PENS. MEDIAFOND GAR.

	Current value			Acquisition cost		
		Year	Previous year	Year	Previous year	
Investments in group companies and other investees:						
1. Shares and holdings	1		21	41	61	
2. Bonds	2		22	42	62	
II. Other financial investments:						
1. Shares and holdings	3		23	43	63	
2. Bonds and other fixed-yield securities	4	5,910	24	44 5,749	64	
3. Mutual investment fund units	5	272	25	45 192	65	
4. Bank deposits	6		26	46	66	
5. Sundry financial investments	7		27	47	67	
III. Other assets	8	32	28	48 32	68	
IV. Cash and cash equivalents	9	6	29	49 6	69	
Securities to be settled, payables and sundry liabilities	10	(7)	30	50 (7)	70	
	11		31	51	71	
Total	12	6,214	32	52 5,973	72	

Annex 12/28

F.DO PENS. PREVEDI SICUREZZA GAR

		Curren	t value	Acquisition cost	
		Year	Previous year	Year	Previous year
I. Investments in group companies and other investees:					
1. Shares and holdings	1		21	41	61
2. Bonds	2		22	42	62
II. Other financial investments:					
1. Shares and holdings	3		23	43	63
2. Bonds and other fixed-yield securities	4	202,699	24	44 204,128	64
3. Mutual investment fund units	5	9,921	25	45 7,991	65
4. Bank deposits	6		26	46	66
5. Sundry financial investments	7		27	47	67
III. Other assets	8	1,877	28	48 1,877	68
IV. Cash and cash equivalents	9	3,437	29	49 3,437	69
Securities to be settled, payables and sundry liabilities	10	(406)	30	50 (406)	70
	11		31	51	71
Total	12	217,528	32	52 217,028	72

Annex 12/29

F.DO PENS. AGRIFONDO GAR

		Curren	t value	Acquisition cost		
		Year	Previous year	Year	Previous year	
I. Investments in group companies and other investees:						
1. Shares and holdings	1		21	41	61	
2. Bonds	2		22	42	62	
II. Other financial investments:						
1. Shares and holdings	3		23	43	63	
2. Bonds and other fixed-yield securities	4	96,661	24	44 96,058	64	
3. Mutual investment fund units	5	4,552	25	45 3,484	65	
4. Bank deposits	6		26	46	66	
5. Sundry financial investments	7		27	47	67	
III. Other assets	8	599	28	48 599	68	
IV. Cash and cash equivalents	9	239	29	49 239	69	
Securities to be settled, payables and sundry liabilities	10	(22)	30	50 (22)	70	
	11		31	51	71	
_Total	12	102,029	32	52 100,358	72	

Annex 12/30

F.DO PENS. CONCRETO GAR.

		Current value			tion cost	
		Year	Previous year	Year	Previous year	
I. Investments in group companies and other investees:						
1. Shares and holdings	1		21	41	61	
2. Bonds	2		22	42	62	
II. Other financial investments:						
1. Shares and holdings	3		23	43	63	
2. Bonds and other fixed-yield securities	4	34,801	24	44 34,723	64	
3. Mutual investment fund units	5	1,827	25	45 1,306	65	
4. Bank deposits	6		26	46	66	
5. Sundry financial investments	7		27	47	67	
III. Other assets	8	344	28	48 344	68	
IV. Cash and cash equivalents	9	302	29	49 302	69	
Securities to be settled, payables and sundry liabilities	10	(28)		50 (28)	70	
	11		31	51	71	
Total	12	37,246	32	52 36,646	72	

Annex 12/31

F.DO PENS. ESPERO GAR.

		Current value		Acquisit	tion cost
		Year	Previous year	Year	Previous year
I. Investments in group companies and other investees:					
1. Shares and holdings	1		21	41	61
2. Bonds	2		22	42	62
II. Other financial investments:					
1. Shares and holdings	3		23	43	63
2. Bonds and other fixed-yield securities	4	258,269	24	44 258,080	64
3. Mutual investment fund units	5	13,551	25	45 9,520	65
4. Bank deposits	6		26	46	66
5. Sundry financial investments	7		27	47	67
III. Other assets	8	2,797	28	48 2,797	68
IV. Cash and cash equivalents	9	458	29	49 458	69
Securities to be settled, payables and sundry liabilities	10	(92)	30	50 (92)	70
	11		31	51	71
Total	12	274,985	32	52 270,763	72

Annex 12/32

F.DO PENS. GR. BANCO POP GAR.

		Current	value	Acquisition cost		
		Year	Previous year	Year	Previous year	
I. Investments in group companies and other investees:						
1. Shares and holdings	1		21	41	61	
2. Bonds	2		22	42	62	
II. Other financial investments:						
1. Shares and holdings	3		23	43	63	
2. Bonds and other fixed-yield securities	4	454,685	24	44 454,141	64	
3. Mutual investment fund units	5	23,860	25	45 16,650	65	
4. Bank deposits	6		26	46	66	
5. Sundry financial investments	7		27	47	67	
III. Other assets	8	4,895	28	48 4,895	68	
IV. Cash and cash equivalents	9	901	29	49 901	69	
Securities to be settled, payables and sundry liabilities	10	(168)	30	50 (168)	70	
	11		31	51	71	
Total	12	484,174	32	52 476,419	72	

Annex 12/34

F.DO ISTITUTO SAN PAOLO GAR.

		Current value			tion cost	
		Year	Previous year	Year	Previous year	
I. Investments in group companies and other investees:						
1. Shares and holdings	1		21	41	61	
2. Bonds	2		22	42	62	
II. Other financial investments:						
1. Shares and holdings	3		23	43	63	
2. Bonds and other fixed-yield securities	4	736,940	24	44 721,286	64	
3. Mutual investment fund units	5	67,782	25	45 62,022	65	
4. Bank deposits	6		26	46	66	
5. Sundry financial investments	7		27	47	67	
III. Other assets	8	5,201	28	48 5,201	68	
IV. Cash and cash equivalents	9	24,721	29	49 24,721	69	
Securities to be settled, payables and sundry liabilities	10	(6,017)	30	50 (6,017)	70	
	11		31	51	71	
Total	12	828,627	32	52 807,213	72	

Annex 12/35

F.DO PENS. GOMMAPLASTICA GAR.

		Current value			ion cost	
		Year	Previous year	Year	Previous year	
I. Investments in group companies and other investees:						
1. Shares and holdings	1		21	41	61	
2. Bonds	2		22	42	62	
II. Other financial investments:						
1. Shares and holdings	3		23	43	63	
2. Bonds and other fixed-yield securities	4	185,000	24	44 180,999	64	
3. Mutual investment fund units	5	13,200	25	45 11,588	65	
4. Bank deposits	6		26	46	66	
5. Sundry financial investments	7		27	47	67	
III. Other assets	8	443	28	48 443	68	
IV. Cash and cash equivalents	9	1,168	29	49 1,168	69	
Securities to be settled, payables and sundry liabilities	10	(4,332)	30	50 (4,332)		
	11		31	51	71	
Total	12	195,479	32	52 189,866	72	

Annex 12/36

F.DO PENS. PEGASO GAR.

	Current value			Acquisition cost	
		Year	Previous year	Year	Previous year
I. Investments in group companies and other investees:					
1. Shares and holdings	1		21	41	61
2. Bonds	2		22	42	62
II. Other financial investments:					
1. Shares and holdings	3		23	43	63
2. Bonds and other fixed-yield securities	4	174,461	24	44 170,917	64
3. Mutual investment fund units	5	9,597	25	45 7,043	65
4. Bank deposits	6		26	46	66
5. Sundry financial investments	7		27	47	67
III. Other assets	8	1,440	28	48 1,440	68
IV. Cash and cash equivalents	9	9,631	29	49 9,631	69
Securities to be settled, payables and sundry liabilities	10	(1,518)	30	50 (1,518)	70
	11		31	51	71
_Total	12	193,611	32	₅₂ 187,512	72

Annex 12/37

F.DO PENS. FONDEMAIN GAR.

		Curren	t value	Acquisition cost		
		Year	Previous year	Year	Previous year	
Investments in group companies and other investees:						
1. Shares and holdings	1		21	41	61	
2. Bonds	2		22	42	62	
II. Other financial investments:						
1. Shares and holdings	3		23	43	63	
2. Bonds and other fixed-yield securities	4	33,137	24	44 32,039	64	
3. Mutual investment fund units	5	1,445	25	45 1,013	65	
4. Bank deposits	6		26	46	66	
5. Sundry financial investments	7		27	47	67	
III. Other assets	8	181	28	48 181	68	
IV. Cash and cash equivalents	9	120	29	49 120	69	
Securities to be settled, payables and sundry liabilities	10	(228)	30	50 (228)	70	
	11		31	51	71	
Total	12	34,656	32	52 33,125	72	

Annex 12/38

F.DO PENS. FOPEN GAR.

		Current value		Acquisit	tion cost
		Year	Previous year	Year	Previous year
I. Investments in group companies and other investees:					
1. Shares and holdings	1		21	41	61
2. Bonds	2		22	42	62
II. Other financial investments:					
1. Shares and holdings	3		23	43	63
2. Bonds and other fixed-yield securities	4	245,950	24	44 239,585	64
3. Mutual investment fund units	5	13,169	25	45 10,318	65
4. Bank deposits	6		26	46	66
5. Sundry financial investments	7		27	47	67
III. Other assets	8	2,580	28	48 2,580	68
IV. Cash and cash equivalents	9	5,175	29	49 5,175	69
Securities to be settled, payables and sundry liabilities	10	(1,907)	30	50 (1,907)	70
	11		31	51	71
Total	12	264,968	32	52 255,751	72

Annex 12/39

F.DO PENS. PREVAER GAR.

		Curren	t value	Acquisition cost		
		Year	Previous year	Year	Previous year	
Investments in group companies and other investees:						
1. Shares and holdings	1		21	41	61	
2. Bonds	2		22	42	62	
II. Other financial investments:						
1. Shares and holdings	3		23	43	63	
2. Bonds and other fixed-yield securities	4	88,877	24	44 86,352	64	
3. Mutual investment fund units	5	4,681	25	45 3,705	65	
4. Bank deposits	6		26	46	66	
5. Sundry financial investments	7		27	47	67	
III. Other assets	8	763	28	48 763	68	
IV. Cash and cash equivalents	9	56	29	49 56	69	
Securities to be settled, payables and sundry liabilities	10	(745)	30	50 (745)	70	
	11		31	51	71	
Total	12	93,633	32	52 90,131	72	

Annex 12/40

F.DO PENS. FONCHIM GAR.

		Curren	t value	Acquisition cost		
		Year	Previous year	Year	Previous year	
I. Investments in group companies and other investees:						
1. Shares and holdings	1		21	41	61	
2. Bonds	2		22	42	62	
II. Other financial investments:						
1. Shares and holdings	3		23	43	63	
2. Bonds and other fixed-yield securities	4	322,901	24	44 318,624	64	
3. Mutual investment fund units	5		25	45	65	
4. Bank deposits	6		26	46	66	
5. Sundry financial investments	7		27	47	67	
III. Other assets	8	12,802	28	48 12,802	68	
IV. Cash and cash equivalents	9	28,918	29	49 28,918	69	
Securities to be settled, payables and sundry liabilities	10	(5,517)	30	50 (5,517)	70	
	11		31	51	71	
Total	12	359,104	32	52 354,827	72	

Annex 13

Liabilities - Non-Life business - Changes in the year in premium provision (item C.I.1) and claims provision (item C.I.2)

Туре	Yea	r Previous year		Change
Premium provision:				
Provision for unearned premiums	1 3,274,38.	2 11	21	3,274,382
Provision for unexpired risks	2 17,24	1 12	22	17,241
Carrying amount	3,2 91,62	13	23	3,291,624
Claims provision:				
Provision for compensations and direct expenses	4 9,076,58	7 14	24	9,076,587
Provision for settlement expenses	5 666,129	9 15	25	666,129
Provision for claims incurred but not reported	6 1,166,19	16	26	1,166,195
Carrying amount	7 10,908,91	1 17	27	10,908,911

Annex 14

Liabilities - Changes in the year in mathematical provision (item C.II.1) and provision for profit sharing and reversals (item C.II.4)

Туре	Year	Previous year		Change
Mathematical provision for pure premiums	1 25,430,632	11	21	25,430,632
Premiums carried forward	2 80,979	12	22	80,979
Mortality risk provision .	3 7,421	13	23	7,421
Supplementing provisions	4 192,557	14	24	192,557
Carrying amount	5 25,711,589	15	25	25,711,589
Provision for profit sharing and reversals	6 4,416	16	26	4,416

Annex 15

Liabilities - Changes in the year in provisions for risks and charges (item E) and post-employment benefits (item G.VII)

		Provisions for pensions and similar obligations		Provisions for taxes		Other provisions		Post-employment benefits
Opening balance	+ 1		11	42	21	6,573	31	44
Provisions in the year	+ 2	78	12	28,256	22	193,212	32	30,728
Other increases	+ 3	1,553	13	13,476	23	465,262	33	26,709
Uses in the year	- 4	177	14	6,520	24	59,617	34	31,281
Other decreases	- 5		15		25	10,319	35	
Carrying amount	6	1,455	16	35,254	26	595,110	36	26,200

4

Details of assets and liabilities relating to Group companies and other investees

I: Assets

I: Assets						1	_		_	
	Holdir		Cubaidianiaa		Affiliates	Associates		Others		Total
	companie	25	Subsidiaries		ATTIllates		+			
Shares and holdings	1	2	3,743,024	3		4 1,115,918	5	21,607	6	4,880,549
Bonds	7	8		9		10 73,896	11	1,500	12	75,396
Loans	13	14	695,000	15		16 6,015	17		18	701,015
Mutual investment units	19	20		21		22	23		24	
Bank deposits	25	26		27		28 1,451	29		30	1,451
Sundry financial investments	31	32		33		34	35		36	
Deposits with ceding companies	37	38	332,577	39		40	41		42	332,577
Investments relating to benefits linked to investment funds and market indices										
Investments arising from pension fund	43	44		45		46	47		48	
management	49	50		51		52	53		54	
Receivables relating to										
direct insurance business	55	56	25,379	57		58 2	59	47,680	60	73,061
Receivables relating to										
reinsurance business	61	62	2,768	63		64	65		66	2,768
Other receivables	67	68	232,837	69		70 24,213	71	2	72	257,051
Bank deposits and post office accounts	73	74	768	75		76 1,207,185	77		78	1,207,953
Sundry assets	79	80	3,104	81		82 10,758	83	136	84	13,998
Total	85	86	5,035,457	87		88 2,439,439	89	70,925	90	7,545,821
of which subordinated assets	91	92		93		94	95		96	

II: Liabilities

	Holding companies		Affiliates	Associates	Others	Total
Subordinated liabilities	97	98	99	100	101	102
Deposits received from reinsurers	103	104	105	106	107	108
Payables arising from						
direct insurance business	109	110 170	111	112 2	113 4,543	114 4,715
Payables arising from						
reinsurance business	115	116 5,998	117	118	119	120 5,998
Payables to banks and financial institutions	121	122	123	124	125	126
Collateralised payables	127	128	129	130	131	132
Other loans and other financial payables	133	134	135	136	137	138
Sundry payables	139	140 753,796	141	1,591	143 491	144 755,878
Sundry liabilities	145	146 28,078	147	148 78	149 2,350	150 30,506
Total	151	152 788,041	153	154 1,672	155 7,384	156 797,097

Information on "guarantees, commitments and other memorandum accounts"

		Year	Previous year
I. Guarantees given:			
a) sureties and endorsements given in the interest of holding companies, subsidiaries and affiliates		6,212	
b) sureties and endorsements given in the interest of associates and other investees	2	1,094,240 32	
c) sureties and endorsements given in the interest of third parties	3	13,137	8
d) other personal guarantee given in the interest of holding companies, subsidiaries and affiliates	4	34	127,332
e) other personal guarantee given in the interest of associates and other investees	5	35	
f) other personal guarantees given in the interest of third parties	6	281 36	
g) collateral for bonds of holding companies, subsidiaries and affiliates	7	37	25,151
h) collateral for bonds of associates and other investees	8	38	
i) collateral for bonds of third parties	9	357 39	
guarantees given for company bonds	10	410,670 40	
m) assets deposited for inwards reinsurance operations	11	2,399 41	
Total	12	1,527,295 42	152,491
II. Guarantees received:			
a) group companies, associates and other investees	13	2,800 43	
b) third parties	14	109,838 44	
Total	15	112,638 45	
III. Guarantees given by third parties in the interest of the company:			
a) group companies, associates and other investees	16	10,050 46	8
b) third parties	17	87,179 ₄₇	36
Total	18	97,229 48	43
IV. Commitments:			
a) commitments for purchases with resale obligation	19	49	
b) commitments for sales with repurchase obligation	20	50	
c) other commitments	21	7,799,101 ₅₁	100
Total	22	7,799,101 ₅₂	100
V. Assets attributable to pension funds managed in the name and on behalf of third parties	23	719,268 ₅₃	
VI. Securities deposited with third parties	24	58,422,184 ₅₄	7,851,021
Total	25	59,141,452 ₅₅	7,851,021

Statement of commitments for transactions on derivative contracts

					Yea	r				Previous year						
			Purch	ase			Sal	е		Pu	ırchase		Sale			
Deriva	tive contracts		(1)		(2)		(1)		(2)	(1)	(2)	(1)	(2)			
Futures	on shares	1	16,594	101		21		121		41	141	61	161			
	on bonds	2		102		22		122		42	142	62	162			
	on currencies	3		103		23		123		43	143	63	163			
	on rates	4		104		24		124		44	144	64	164			
	other	5		105		25		125		45	145	65	165			
Options	on shares	6	848,283	106	101,164	26	607,576	126	(17,418)	46	146	66	166			
	on bonds	7		107		27		127		47	147	67	167			
	on currencies	8		108		28		128		48	148	68	168			
	on rates	9	100,000	109	466	29	100,000	129	(10)	49	149	69	169			
	other	10		110		30		130		50	150	70	170			
Swaps:	on currencies	11	38,021	111	(4,372)	31		131		51	151	71	171			
	on rates	12	3,619,700	112	(51,963)	32		132		52	152	72	172			
	other	13	343,136	113	65,124	33		133		53	153	73	173			
Other tra	nsactions	14		114		34	927,438	134	(35,677)	54	154	74	174			
Total		15	4,965,734	115	110,419	35	1,635,013	135	(53,105)	55	155	75	175			

Only the transactions on derivative contracts in place at the time of preparation of the financial statements that imply commitments for the company must be entered.

If the contract does not exactly match the figures described or if the typical elements of more than one case merge, this contract must be included in the most similar contractual category. Netting is not allowed, unless this refers to purchase/sale transactions referred to the same contract type (same content, maturity, underlying assets, etc.)

The contracts that require the swap of two currencies must be posted once, conventionally referring to the currency to be purchased. The contracts that require the swap of both interest rates and currencies must be posted only under the contracts on currencies.

The derivative contracts that require the swap of interest rates are conventionally classified as "purchases" or "sales" depending on whether they imply the purchase or sale of the fixed rate for the insurance company.

(1) For the derivative contracts that imply or may imply forward equity swaps, their settlement price must be stated; in all the other cases, the nominal value of the reference capital must be specified

(2) Enter the fair value of the derivative contracts

Annex 19

Summarised information on Non-Life business technical account

		Gross premiums written		Gross premiums		Gross charges relating to claims		perating expenses		Reinsurance balance
Direct insurance business:										
Accident and Health (classes 1 and 2)	1	671,167	2	700,278	3	312,840	4	265,782	5	(4,308)
Land Vehicle TPL (class 10)	6	2,964,818	7	2,950,304	8	2,115,204	9	628,285	10	(1,398)
Land Vehicle Hulls (class 3)	11	1,052,283	12	994,944	13	599,359	14	338,087	15	(17,741)
Sea, air and transport insurance (classes 4, 5, 6, 7, 11 and 12)	16	37,709	17	37,817	18	18,941	19	16,917	20	(6,372)
Fire and Other damage to property (classes 8 and 9)	21	1,345,689	22	1,287,219	23	766,971	24	458,096	25	(120,745)
General TPL (class 13)	26	781,987	27	789,054	28	347,809	29	255,158	30	(13,547)
Credit and bonds (classes 14 and 15)	31	55,567	32	56,071	33	(13,350)	34	23,448	35	(19,382)
Misc pecuniary losses (class 16)	36	82,463	37	80,942	38	24,298	39	33,241	40	(2,751)
Legal expenses (class 17)	41	86,843	42	85,680	43	8,225	44	34,620	45	(4,243)
Assistance (class 18)	46	227,836	47	226,394	48	103,901	49	89,460	50	(4)
Total direct insurance business	51	7,306,361	52	7,208,702	53	4,284,198	54	2,143,094	55	(190,490)
Indirect insurance business	56	552,130	57	518,246	58	372,459	59	143,909	60	335
Total Italian portfolio	61	7,858,492	62	7,726,948	63	4,656,656	64	2,287,003	65	(190,155)
Foreign portfolio	66	45,619	67	81,276	68	103,284	69	15,399	70	1,235
Grand total	71	7,904,111	72	7,808,224	73	4,759,941	74	2,302,403	75	(188,920)

4

Summarised information on Life business regarding premiums and the reinsurance balance

		Direct business	Indirect business		Total
Gross premiums:	1	3,601,178	11 422	21	3,601,600
a) 1. for individual policies	2	1,610,859	12	22	1,610,859
2. for collective policies	3	1,990,319	13 422	23	1,990,741
b) 1. periodic premiums	4	637,614	14 422	24	638,036
2. single premiums	5	2,963,564	15	25	2,963,564
c) 1. for contracts with no profit sharing	6	2,099,194	16 399	26	2,099,594
2. for contracts with profit sharing	7	2,902	17 23	27	2,925
 for contracts when the investment risk is borne by policyholders and for pension funds 	8	1,499,082	18	28	1,499,082
Reinsurance balance	9	(6,893)			(7,195)

Gains on investments (item II.2 and III.3)

			1		ı	
		Non-Life business		Life business		Total
Gains arising from shares and holdings:						
Dividends and other income from shares and holdings of group companies and investees	1	247,052	41	64,696	81	311,748
Dividends and other income from shares and holdings of other companies	2	46,734	42	44,733	82	91,467
Total	3	293,787	43	109,429	83	403,216
Gains arising from investments in land and buildings	4	37,118	44	135	84	37,253
Gains on other investments:						
Gains on bonds of group companies and investees	5	1,048	45	3,520	85	4,568
Interests on loans to group companies and investees	6	34,971	46		86	34,971
Gains arising from mutual investment fund units	7	66,765	47	80,066	87	146,831
Gains on bonds and other fixed-yield securities	8	285,962	48	762,242	88	1,048,204
Interest on loans	9	234	49	318	89	551
Gains on mutual investment units	10		50		90	
Interest on bank deposits	11	5,916	51	769	91	6,685
Gains on sundry financial investments	12	72,939	52	17,375	92	90,315
Interest on deposits with ceding companies	13	1,725	53	15	93	1,740
Total	14	469,560	54	864,305	94	1,333,866
Reversals of value adjustments on investments regarding:						
Land and buildings	15		55		95	
Shares and holdings in group companies and investees	16		56		96	
Bonds issued by group companies and investees	17		57		97	
Other shares and holdings	18	9,916	58	4,251	98	14,167
Other bonds	19	12,489	59	47,396	99	59,885
Other financial investments	20	51,551	60	10,581	100	62,131
Total	21	73,956	61	62,228	101	136,184
Gains on realisation of investments:						
Capital gains on the disposal of land and buildings	22		62		102	
Gains on shares and holdings in group companies and investees	23		63		103	
Gains on bonds issued by group companies and investees	24		64		104	
Gains on other shares and holdings	25	55,337	65	83,987	105	139,323
Gains on other bonds	26	18,381	66	5,836	106	24,217
Gains on other financial investments	27	36,042	67	4,322	107	40,364
Total	28	109,760	68	94,145	108	203,905
GRAND TOTAL	29	984,181	69	1,130,243	109	2,114,423

Income and unrealised gains relating to investments benefiting policyholders that bear the risk and investments arising from pension fund management (item II.3)

I. Investments relating to benefits linked to investment funds and market indices				Amounts
Income from:				
Land and buildings			1	
Investments in group companies and other investees			2	
Mutual investment fund units			3	9,328
Other financial investments			4	5,848
- of which income from bonds	5	3,482		
Other assets			6	499
Total			7	15,675
Gains on realisation of investments				
Capital gains on the disposal of land and buildings			8	
Gains on investments in group companies and investees			9	
Gains on mutual investment funds			10	23,857
Gains on other financial investments			11	991
- of which bonds	12	991		
Other income			13	42
Total			14	24,889
Unrealised gains			15	137,851
GRAND TOTAL			16	178,416

II. Investments arising from pension fund management				Amounts
Income from:				
Investments in group companies and other investees			21	
Other financial investments			22	116,764
- of which income from bonds	23	98,224		
Other assets			24	4,183
Total			25	120,947
Gains on realisation of investments				
Gains on investments in group companies and investees			26	
Gains on other financial investments			27	43,232
- of which bonds	28	26,184		
Other income			29	
Total			30	43,232
Unrealised gains			31	177,192
GRAND TOTAL			32	341,370

Asset and financial charges (items II.9 and III.5)

				1	
		Non-Life business	Life business		Total
Investment management expenses and other expenses					
Expenses regarding shares and holdings	1	5,629	31 4,453	61	10,082
Expenses regarding investments in land and buildings	2	37,385	32 484	62	37,869
Expenses regarding bonds	3	16,753	33 51,078	63	67,830
Expenses regarding mutual investment fund units	4	1,043	34 1,485	64	2,528
Expenses regarding mutual investment units	5		35	65	
Expenses regarding sundry financial investments	6	95,487	36 26,808	66	122,295
Interest on deposits received from reinsurers	7	1,793	37 140	67	1,932
Total	8	158,088	₃₈ 84,449	68	242,537
Value adjustments to investments regarding:					
Land and buildings	9	36,277	39 789	69	37,066
Shares and holdings in group companies and investees	10	61,838	40	70	61,838
Bonds issued by group companies and investees	11		41	71	
Other shares and holdings	12	4,437	42 14,724	72	19,161
Other bonds	13	1,722	43 3,167	73	4,889
Other financial investments	14	20,198	44 39,718	74	59,915
Total	15	124,472	45 58,398	75	182,870
Losses on realisation of investments					
Capital losses on the disposal of land					
and buildings	16		46	76	
Losses on shares and holdings	17	59,261	45,073	77	104,335
Losses on bonds	18	3,055	48 397	78	3,453
Losses on other financial investments	19	22,523	49 737	79	23,260
Total	20	84,840	50 46,208	80	131,047
GRAND TOTAL	21	367,399	₅₁ 189,055	81	556,454

Charges and unrealised losses relating to investments benefitting policyholders that bear the risk and investments arising from pension fund management (item II.10)

I. Investments relating to benefits linked to investment funds and market indices		Amounts
Operating expenses arising from:		
Land and buildings	1	
Investments in group companies and investees	2	
Mutual investment fund units	3	
Other financial investments	4	226
Other assets	5	23,955
Total	6	24,182
Losses on realisation of investments		
Capital losses on the disposal of land and buildings	7	
Losses on investments in group companies and investees	8	9
Losses on mutual investment funds	9	3,380
Losses on other financial investments	10	220
Other charges	11	
Total	12	3,609
Unrealised losses	13	4,070
GRAND TOTAL	14	31,860
II. Investments arising from pension fund management		Amounts
Operating expenses arising from:		
Investments in group companies and investees	21	
Other financial investments	22	3,103
Other assets	23	78,024
Total	24	81,127
Losses on realisation of investments		
Losses on investments in group companies and investees	25	
Losses on other financial investments	26	9,961
Other charges	27	
Total	28	9,961
Unrealised losses	29	21,929
GRAND TOTAL	30	113,017

Non-Life business - Summary of technical accounts by individual class - Italian portfolio

					,	
				Class code 1		Class code 2
				Accident		Health
				(name)		(name)
Direct business gross of reinsurance						
Written premiums		+	1	597,410	1	73,757
Change in premium provision (+ or -)		-	2	(12,353)	2	(16,758)
Charges relating to claims		-	3	263,703	3	49,137
Change in sundry technical provisions (+ or -)		-	4	(123)	4	(1,836)
Balance of other technical items (+ or -)		+	5	(5,511)	5	(4,052)
Operating expenses		-	6	247,248	6	18,402
Technical balance of direct business (+ or -)	A		7	93,424	7	20,759
Outwards reinsurance (+ or -)	В		8	(4,201)	8	(107)
Indirect business net result (+ or -)	С		9	12,398	9	(9,135)
Change in equalisation provisions (+ or -)	D		10	40	10	
Investment income transferred from the non-technical account	Е		11	16,538	11	10,721
Technical result (+ or -)	(A+B+C-D+E)		12	118,119	12	22,238
					1	
				Class code 7		Class code 8
				Goods in transit		Fire
				(name)		(name)
Direct business gross of reinsurance						
Written premiums		+	1	17,345	1	688,459
Change in premium provision (+ or -)		-	2	(173)	2	50,145
Charges relating to claims		-	3	4,788	3	339,745
Change in sundry technical provisions (+ or -)		-	4		4	
Balance of other technical items (+ or -)		+	5	(877)	5	(10,657)
Operating expenses		-	6	7,316	6	228,947
Technical balance of direct business (+ or -)	A		7	4,537	7	58,965
Outwards reinsurance (+ or -)	В		8	(4,281)	8	(79,453)
Indirect business net result (+ or -)	С		9		9	635
Change in equalisation provisions (+ or -)	D		10	52	10	5,175
Investment income transferred from the non-technical account	E		11	322	11	42,772
Technical result (+ or -)	(A + B + C - D + E)		12	526	12	17,744
					1	
				Class code 13		Class code 14
				General TPL		Credit
- C.				(name)		(name)
Direct business gross of reinsurance			l	=0+ 00=		
Written premiums		+	1	781,987		329
Change in premium provision (+ or -)		-	2	(7,066)		33
Charges relating to claims		-	3	347,809	3	(81)
Change in sundry technical provisions (+ or -)		-	4	(48)	4	
Balance of other technical items (+ or -)		+	5	(9,428)		
Operating expenses		-	6	254,889		42
Technical balance of direct business (+ or -)	A		7	176,976		334
Outwards reinsurance (+ or -)	<u>B</u>		8	(13,547)		
Indirect business net result (+ or -)	<u>C</u>		9	4,750		
Change in equalisation provisions (+ or -)	<u>D</u>		10		10	39
Investment income transferred from the non-technical account	E (1 D C D E)		11	75,617		73
Technical result (+ or -)	(A+B+C-D+E)		12	243,795	12	367

	1			
Class code 6		Class code 5	Class code 4	Class code 3
Marine vessels		Aircraft	Railway rolling stock	Land Vehicle Hulls
(name)		(name)	(name)	(name)
6,442	1	1 836	791	1 1,052,283
138	2	2 (40)	·	2 57,338
4,614	3		(670)	3 599,359
(40)	4	<u>4</u> 5 (18)		4 (2540)
(49)	5		69	5 (2,540) 6 337,877
2,354	6	6 344 7 464	1,368	
(714 <u>)</u> (857)	8		(1)	,
(05/)		(5.)	(1)	
	9	9 (64)		
178		11 50		10 3,828 11 21,960
(1,394)	_			12 55,135
(1,394)	I IZ	12 (334)	1,309	ן ככיזככ
Class code 12		Class code 11	Class code 10	Class code 9
Marine TPL		Aircraft TPL	Land Vehicle TPL	Other damage to property
(name)		(name)	(name)	(name)
10,240	1	1 2,054	2,964,818	1 657,230
(26)	2	2 (31)	14,515	2 8,324
8,482	3	3 1,677	2,115,204	3 427,226
	4	4		4
(51)	5	5 (5)	(72,599)	5 (4,693)
5,723	6	6 944	628,020	6 227,268
(3,990)	7	7 (542)		7 (10,281)
(35)	8		(1,398)	8 (41,292)
14	9	9 (21)	(9,523)	9 (221)
	10	10		
554		11 57		11 18,771
(3,457)	12	12 (721)	290,679	12 (33,535)
Class code 18		Class code 17	Class code 16	Class code 15
Assistance		Legal expenses	Pecuniary losses	Bonds
(name)		(name)	(name)	(name)
227,836	1	1 86,843	82,463	1 55,238
1,442			1,521	2 (537)
103,901			24,298	3 (13,269)
	4	4		4
(1,028)	5		(399)	5 (382)
89,460	6		33,160	6 23,005
32,006	7	7 43,299	_	7 45.659
(4)	8	8 (4,243)	(2,751)	8 (19,382)
39	9	9 265	52	9 6
	10	10		10
2,978	11	1,603	1,166	11 4,638
35,019	12	12 40,925	21,552	12 30,921

Summary of the condensed technical account of all Non-Life classes - Italian portfolio

		Direct insurance risks			ice risks	Indirect ins	Retained risks		
	Direct risks			Ceded risks	Accepted risks	Retroceded risks		Total	
			1		2	3	4		5=1-2+3-4
Written premiums	+	1	7,306,361	11	361,222	21 552,130	31 1,220	41	7,496,049
Change in premium provision (+ or -)	-	2	97,659	12	6,544	22 33,885	32 116	42	124,884
Charges relating to claims	-	3	4,284,198	13	58,988	23 372,459	33 1,001	43	4,596,667
Change in sundry technical provisions (+ or -)	-	4	(2,007)	14		24 219	34 5	44	(1,793)
Balance of other technical items (+ or -)	+	5	(112,630)	15	(16,974)	25 (3,225)	₃₅ (163)	45	(98,718)
Operating expenses	-	6	2,138,884	16	88,226	26 143,909	36 270	46	2,194,296
Technical result (+ or -)		7	674,998	17	190,490	27 (1,566)	37 (335)	47	483,277
Change in equalisation provisions (+ or -)	-							48	9,646
Investment income transferred from the non-technical account	+	9	355,063			29 10,076		49	365,139
Technical result (+ or -)		10	1,030,060	20	190,490	30 8,511	40 (335)	50	838,770

Life business - Summary of technical accounts by individual class - Italian portfolio

		Class code	ı	Class co	nde II	Clas	s code	III
			nd term life		Marriage-birth	Otab		est. funds
			(name)		(name)			(name)
Direct business gross of reinsurance								
Written premiums	+	1	1,954,597	1		1		129,685
Charges relating to claims	-	2	2,090,163	2		2		137,602
Change in mathematical provisions and sundry technical provisions (+ or -)	-	3	246,024	3		3		136,281
Balance of other technical items (+ or -)	+	4	(40,567)	4		4		16,880
Operating expenses	-	5	148,788	5		5		12,317
Income from investments net of the share transferred to the non-technical account (*)	+	6	717,540	6		6		147,468
Direct business result, gross of reinsurance (+ or -)		7	146,596	7		7		7,834
Outwards reinsurance result (+ or -)		8	(3,601)	8		8		·
Indirect business net result (+ or -)		9	223	9		9		
Technical result (+ or -) (A + B + C)		10	143,218	10		10		7,834

				I		
		Class code	IV	Class code V	Class	ode VI
			Health	Capitalisation		Pension funds
			(name)	(name)		(name)
Direct business gross of reinsurance						
Written premiums	+	1	15,569	1 131,930	1	1,369,397
Charges relating to claims	-	2	34	2 438,732	2	853,877
Change in mathematical provisions and sundry technical provisions (+ or -)	-	3	4,079	3 (216,588)	3	743,457
Balance of other technical items (+ or -)	+	4	6	4 (6,376)	4	31,992
Operating expenses	-	5	598	5 6,879	5	6,041
Income from investments net of the share transferred to the non-technical account (*)	+	6	288	6 123,182	6	228,647
Direct business result, gross of reinsurance (+ or -)		7	11,152	7 19,7 11	7	26,660
Outwards reinsurance result (+ or -)		8	(3,292)	8	8	
Indirect business net result (+ or -)	:	9		9	9	
Technical result (+ or -) (A + B + C)		10	7,860	10 19,711	10	26,660

^(*) Algebraic sum of the entries regarding class and Italian portfolio included in the items II.2, II.3, II.9, II.10 and II.12 of the Income Statement.

Summary of the condensed technical account of all Life classes Italian portfolio

	Direct insurance risks Indirect insurance risks					Retained risks		
		Direct risk	S	Ceded risks	Accepted risks	Retroceded risks		Total
			1	2	3	4		5=1-2+3-4
Written premiums	+	1 3,601,17	B 11	8,525	21 14	31 2	41	3,592,665
Charges relating to claims	-	2 3,520,40	7 12	1,882	22 116	32 33	42	3,518,609
Change in mathematical provisions and other technical provisions (+ or -)		3 913,25	5 13	350	23 (1,258)	33 (968)	43	912,615
Balance of other technical items (+ or -)	+	4 1,93	5 14	4 1,301	24 (1)	34	44	633
Operating expenses	-	5 174,62	2 15	700	25 4	35	45	173,926
Investment income transferred to the non-technical account (*)	+	6 1,217,12	5		26 10		46	1,217,135
Technical result (+ or -)		7 211,95	3 17	6,893	27 1,160	37 937	47	205,283

^(*) Algebraic sum of the entries regarding the Italian portfolio included in the items II.2, II.3, II.9, II.10 and II.12 of the Income Statement.

Annex 29

Summary of the Non-Life and Life technical accounts - foreign portfolio

Section I: Non-Life

Direct business gross of reinsurance				Total Non-Life
Written premiums		+	1	
Change in premium provision (+ or -)		-	2	
Charges relating to claims		-	3	
Change in sundry technical provisions (+ or -)		-	4	
Balance of other technical items (+ or -)		+	5	
Operating expenses		-	6	
Technical balance of direct business (+ or -)	Α		7	
Outwards reinsurance result (+ or -)	В		8	
Indirect business net result (+ or -)	С		9	(60,714)
Change in equalisation provisions (+ or -)	D		10	19
Investment income transferred from the non-technical account	Е		11	22,667
Technical result (+ or -)	(A+B+C-D+E)		12	(38,066)
Section II: Life				
Direct business gross of reinsurance				Total Non-Life
Written premiums		+	1	

Direct business gross of reinsurance			Total Non-Life
Written premiums		+	.1
Charges relating to claims		-	2
Change in mathematical provisions and sundry technical provisions (+ or -)		-	. 3
Balance of other technical items (+ or -)		+	4
Operating expenses		-	5
Investment income transferred to the non-technical account (1)		+	6
Direct business result, gross of reinsurance (+ or -)	Α		7
Outwards reinsurance result (+ or -)	В		8
Indirect business net result (+ or -)	С		9 (526)
Technical result (+ or -)	(A+B+C)		10 (526)

⁽¹⁾ Algebraic sum of the entries regarding the foreign portfolio included in the items II.2, II.3, II.9, II.10 and II.12 of the Income Statement.

Relations with group companies and other investees

	Holding						
I: Income	companies	Subsidiarie	s Affiliate:	s Associates	Others		Total
Income from investments							
Income from land and buildings	1	2 11,02	21 3	4 2,909	627	6	14,557
Dividends and other income from shares and holdings	7	8 172,99	4 9	10 138,630	11 125	12	311,748
Gains on bonds	13	14	15	16 4,493	3 17 76	18	4,568
Interest on loans	19	20 34,9	71 21	22	23	24	34,971
Gains on other financial investments	25	26 22,35	0 27	28	29	30	22,350
Interest on deposits with ceding companies	31	32 93	4 33	34	35	36	934
Total	37	₃₈ 242,27	0 39	40 146,03	828	42	389,129
Income and unrealised gains on investments benefiting policyholders that bear the risk and arising from pension fund management	43	44	45	46	47	48	
Other income							
Interest on loans	49	50 1,96	i1 ₅₁	52 63,349	53	54	65,310
Recovery of expenses and administrative charges	55	56 66,43	2 57	58 135	5 59 115	60	66,682
Other gains and amounts recovered	61	62 2,21	6 63	64 3,18	7 ₆₅ 922	66	6,325
Total	67	68 70,60	9 69	70 66,672	2 71 1,037	72	138,318
Gains on realisation of investments (*)	73	74 36	2 ₇₅	76	77	78	362
Extraordinary income	79	80 70,01	3 81	82 27 4	83	84	70,287
GRAND TOTAL	85	86 383,2 5	87	88 212,97	7 89 1,865	90	598,095

	Holding					
II: Charges	companies	Subsidiaries	Affiliates	Associates	Others	Total
Investment management expenses and						
interest expense:						
Investment charges	91	92 1,638	93	94 18,616	95 5	96 20,259
Interest on subordinated liabilities	97	98	99	100	101	102
Interest on deposits received from reinsurers	103	104	105	106	107	108
Interest on payables arising from						
direct insurance business	109	110	111	112	113	114
Interest on payables arising from						
reinsurance business	115	116	117	118	119	120
Interest on payables to banks and financial institutions	121	122	123	124	125	126
Interest on collateralised payables	127	128 17	129	130	131	132 17
Interest on other payables	133	134 24,397	135	136 13	137	138 24,411
Impairment losses on receivables	139	140	141	142	143	144
Administrative charges and third-party expenses	145	146 211	147	148	149 (1)	150 210
Sundry charges	151	152 4,226	153	154 202	155 2,316	156 6,744
_Total	157	158 30,490	159	160 18,832	161 2,320	162 51,641
Charges and unrealised losses on investments benefiting						
policyholders that bear the risk and arising from pension						
fund management	163	164	165	166 9	167	168 9
Losses on realisation of investments (*)	169	170 312	171	172	173	174 312
Extraordinary expenses	175	176 21,461	177	178	179 185	180 21,646
GRAND TOTAL	181	182 52,263	183	184 18,841	185 2,505	186 73,608

^(*) With reference to the counterparty in the transaction

Tables appended to the Notes to the Financial Statements

Annex 31

Summary of direct business written premiums


4

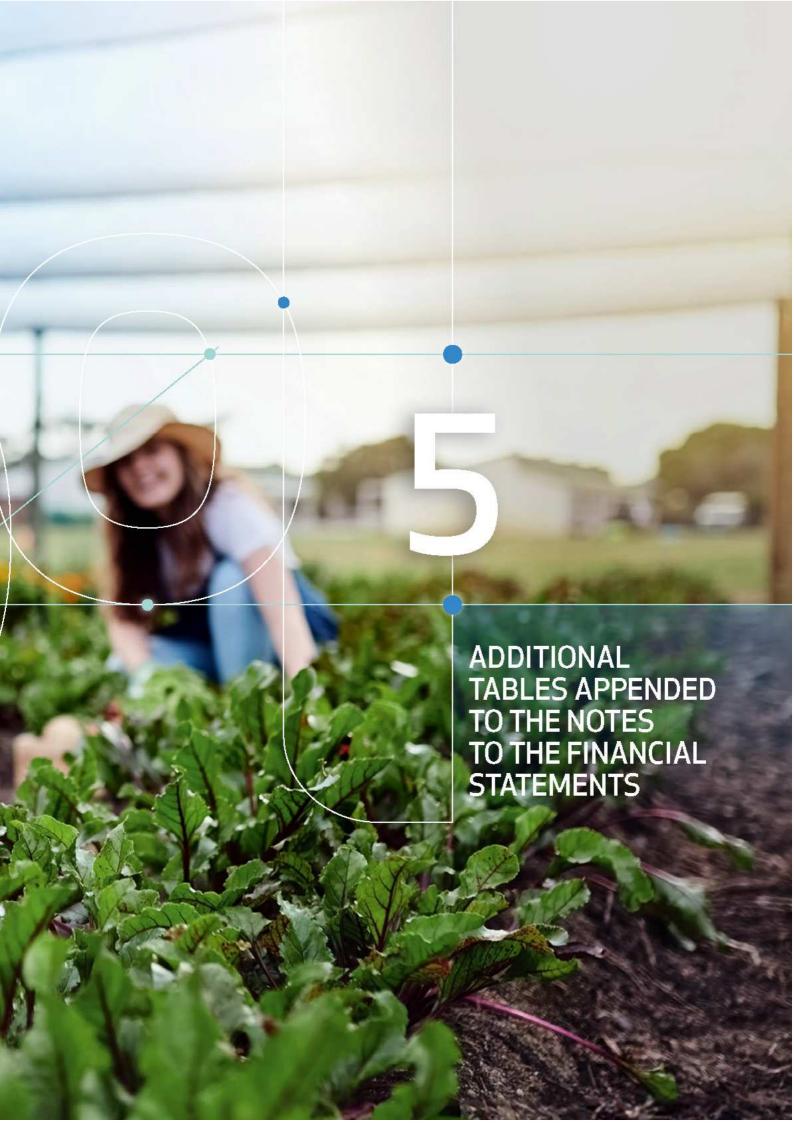
		Non-Life business				Life business				Total			
	Est	ablishment		F.o.S	Estab	lishment		F.o.S	Es	tablishment		F.o.S	
Written premiums:													
in Italy	1	7,269,483	5		11	3,596,581	15		21	10,866,064	25		
in other Member States of the European Union	2		6	23,368	12		16	3,721	22		26	27,089	
in other countries	3		7	13,510	13		17	876	23		27	14,386	
Total	4	7,269,483	8	36,878	14	3,596,581	18	4,597	24	10,866,064	28	41,475	

Statement of charges regarding human resources, directors and statutory auditors

I: Personnel expenses		Non-Life business	Life business		Total
Employment expenses:					
Italian portfolio:					
- Remuneration	1	365,510	31 46,954	61	412,465
- Social security contributions	2	98,412	32 12,727	62	111,139
- Allocation to the post-employment benefits		6			
and similar obligations	3	25,675	33 3,337		29,012
- Sundry personnel expenses	4	73,665	34 9,379		83,044
Total	5	563,262	<u>35</u> 72,397	65	635,660
Foreign portfolio:				1	
- Remuneration	6		36	66	
- Social security contributions	7		37	67	
- Sundry personnel expenses	8		38	68	
Total	9		39	69	
Comprehensive total	10	563,262	40 72,397	70	635,660
Self-employment expenses:					
Italian portfolio	11	277,170	41	71	277,170
Foreign portfolio	12		42	72	
Total	13	277,170	43	73	277,170
Total self-employment expenses	14	840,432	44 72,397	74	912,830
II: Breakdown of personnel expenses		Non-Life business	Life business		Total
Investment management expenses	15	14,424	45 6,636	75	21,060
Charges relating to claims	16	427,288	46 3,473	76	430,761
Other acquisition costs	17	116,936	47 18,439	77	135,375
Other administrative expenses	18	214,643	48 39,521	78	254,163
Administrative charges and third-party expenses	19	67,141	49 4,329	79	71,471
Other charges	20		50	80	
Total	21	840,432	51 72,397	81	912,830
III: Average headcount in the year					Number
Executives				91	172
Office workers				92	6,505
Wage earning				93	
Others				94	1
Total				95	6,678
				l	
IV: Directors and Statutory Auditors			Number		Fees due
Directors			96 19		3,367
Statutory Auditors			97 3	99	250

4	Tables appended to the Notes to the Financial Statemen	ts
The under	ersigned declare that these financial statements are truthful and comply with the records.	
Legal rep	presentatives of the Company (*)	
The Chair	irman	
Carlo Cim	nbri	(200
(*) For forei	ign companies, a signature of the general representative for Italy is required.	
	the office of the party signing	





5

Reclassification statement of financial position at 31 December 2024 and at 31 December 2023

Amounts in €k ASSETS 2024 2023 Subscribed capital, unpaid Intangible assets Acquisition costs being amortised 84,549 Start-up costs, goodwill and other long-term costs 2,054,418 103 Total intangible assets 2,138,966 103 Investments and cash and cash equivalents Land and buildings 897,441 Investments in group companies and other investees 4,880,549 Shares and holdings 7,544,256 Bonds 75,396 3,000 701,015 Loans 450,000 Other financial investments Shares and holdings 1,587,637 Mutual investment fund units 5,650,399 Bonds 29,499,065 454,809 Loans 21,424 Mutual investment units Sundry financial investments 179,558 IV Deposits with ceding companies 435,168 Cash and cash equivalents 1,273,290 822,221 Total investments and cash and cash equivalents 45,200,943 9,274,287 Investments benefiting life business policyholders that bear the risk arising from pension fund management Linked to investment funds and market indices 1,403,522 Arising from pension fund management 6,819,748 Total 8,223,270 Receivables Arising from direct insurance and reassurance business Policyholders for premiums 602,459 Intermediaries 929,647 355,986 Insurance and reinsurance companies 180,662 Policyholders and third parties for amounts to be collected Other receivables 3,119,534 300.120 Total receivables 5,188,287 300,120 Other assets 88,561 Tangible assets and inventories 506 Other assets 1,606,371 255,979 Total other assets 1,694,932 256,485 **TOTAL ASSETS** 62,446,398 9,830,995

Statement A

LIABILITIES AND SHAREHOLDERS' EQUITY	2024	2023
Shareholders' equity		
Share capital	3,365,292	3,365,292
Equity reserves and unallocated profit	2,950,022	2,435,204
Retained profit (loss)		
Profit (loss) for the year	775.991	377,820
Negative reserve for treasury shares	(14,058)	(1,438)
Total shareholders' equity	7,077,248	6,176,878
Subordinated liabilities	1,750,000	
Technical provisions, net of the quotas ceded and retroceded		
Non-Life premium provision	3,194,542	
Non-Life claims provision	10,388,173	
Other Non-Life business provisions	69,886	
Life business mathematical provisions	25,699,880	
Life business provision for amounts payable	239,814	
Other Life business provisions	103,072	
Total technical provisions	39,695,368	
Net technical provisions when investment risk is borne by		
policyholders and provisions arising from pension fund management		
Contracts linked to investment funds and market indices	1,403,522	
Arising from pension fund management	6,819,748	
Total	8,223,270	
Provisions for risks and charges		
Post-employment benefits and similar obligations	1,455	
Provisions for taxes	35,254	42
Other provisions	595,110	6,573
Total provisions for risks and charges	631,819	6,615
Payables and other liabilities		
Arising from direct insurance and reinsurance business		
Intermediaries	42,300	
Insurance and reinsurance company current accounts	91,871	
Insurance and reinsurance company deposit accounts	119,616	
Sundry payables	60,289	
II Bond loans	2,402,000	2,402,000
III Sundry loans and other financial payables	33.439	
IV Post-employment benefits	26,200	44
V Other payables		
Policyholders' tax due	156,160	
Sundry tax payables	116,344	663
Sundry payables	905,602	1,186,401
VI Other liabilities	1,114,871	58,394
Total payables and other liabilities	5,068,693	3,647,502
TOTAL LIABILITIES AND SHAREHOLDERS' EQUITY	62,446,398	9,830,995

Statement B

Reclassified income statement

Amounts in €K	2024			2023			
TECHNICAL ACCOUNT	Life	Non-Life	Total	Life	Non-Life	Total	
Direct business gross of reinsurance							
(+) Written premiums	3,601,178	7,306,361	10,907,539				
(-) Change in technical provisions and premium provision	913,677	109,296	1,022,973				
(-) Charges relating to claims	3,520,407	4,284,198	7,804,605				
(+) Balance of other technical items	2,356	(108,632)	(106,276)				
(-) Operating expenses	174,622	2,138,884	2,313,506				
(+) Net income from investments (1)	1,217,180	387,806	1,604,986		484,429	484,429	
Direct business gross result	212,008	1,053,158	1,265,165		484,429	484,429	
Outwards reinsurance result	(6,893)	(190,490)	(197,383)				
Indirect business net result	(357)	(61,964)	(62,322)				
Technical account result	204,757	800,704	1,005,461		484,429	484,429	
NON-TECHNICAL ACCOUNT							
(+) Income from investments (2)	98,917	228,975	327,892				
(+) Other income	69,552	253,535	323,087		40,448	40,448	
(-) Other charges	93,869	553,796	647,665		161,639	161,639	
Profit (loss) from ordinary operations	279,357	729,418	1,008,775		363,238	363,238	
(+) Extraordinary income	2,192	208,327	210,519		16,052	16,052	
(-) Extraordinary expenses	25,902	192,132	218,034		13,849	13,849	
Pre-tax profit (loss)	255,647	745,613	1,001,260		365,441	365,441	
(-) Taxes	47,813	177,456	225,269		(12,379)	(12,379)	
NET PROFIT (LOSS)	207,834	568,157	775,991		377,820	377,820	

⁽¹⁾ Included for the Life business is the income net of the share transferred to the non-technical account.

Included for the Non-Life business is the income transferred from the non-technical account. (2) Included for the Life business is the income transferred from the technical account.

Included for the Non-Life business is the income net of the share transferred to the technical account.

Statement C

Statement of changes in shareholders' equity occurred during the years ended 31 December 2024 and 31 December 2023

			Equity reserves and unallocated profit								
Amounts in €k	Share Capital	Share premium reserve	Revaluation reserve	Legal reserve	Statutory reserve	Reserve for holding company shares	Other reserve	Profit for the year	Negative reserve for treasury shares	Total	
Balances at 31 december 2022	3,365,292	1,345,677		673,058			318,873	362,986	(2,359)	6,063,528	
Allocation profit 2022											
- Legal reserve											
- Extraordinary reserve							97,595	(97,595)			
- Shareholders' dividend								(265,390)		(265,390)	
Expired dividends											
Operations involving treasury shares									920	920	
Profit for 2023								377,820		377,820	
Balances at 31 december 2023	3,365,292	1,345,677		673,058			416,468	377,820	(1,438)	6,176,878	
Effect of Merger			96,559				313,074		(2,861)	406,771	
Allocation profit 2023											
- Legal reserve											
- Extraordinary reserve							105,186	(105,186)			
- Shareholders' dividend								(272,634)		(272,634)	
Expired dividends											
Operations involving treasury shares									(9.758)	(9,758)	
Profit for 2024								775,991		775,991	
Balances at 31 december 2024	3,365,292	1,345,677	96,559	673,058			834,727	775,991	(14,058)	7,077,248	

Statement D

Analysis of the shareholders' equity pursuant to Art. 2427, number 7 bis of the Civil Code

Amounts in Ek

5

Amounts in €K				
			Available	
Nature/Description	Amount	Possibility of use	portion	
Capital	3,365,292			
Capital reserves:	1,801,234		1,345,677	
Share premium reserve	1,345,677	A,B,C	1,345,677	(2)
Legal reserve	455,556	В		
Income-related reserves:	1,148,789		931,287	
Legal reserve	217,502	В		
Revaluation reserve	96,559	A,B,C	96,559	(3)
Merger surplus	409,605	A,B,C	409,605	
Extraordinary reserve	425,123	A,B,C	425,123	
Negative reserve for treasury shares	(14,058)		(14,058)	(4)
Total	6,301,257		2,262,906	
Non-distributable portion (5)				
Residual distributable portion			2,262,906	

(1) Key:

A: for share capital increase

B: to cover losses

C: for distribution to shareholders

(2): Distributable only if the legal reserve meets the limit imposed by art. 2430 of the Civil Code

(3) Taxable in the event of distribution

(4) This is a negative reserve for unavailable trasury shares recognised as a reduction of shareholders' equity, pursuant to Regulation 22/2008 and the reserve for unavailable trasury shares recognised as a reduction of shareholders' equity, pursuant to Regulation 22/2008 and the reserve for unavailable trasury shares recognised as a reduction of shareholders' equity, pursuant to Regulation 22/2008 and the reserve for unavailable trasury shares recognised as a reduction of shareholders' equity, pursuant to Regulation 22/2008 and the reserve for unavailable trasury shares recognised as a reduction of shareholders' equity, pursuant to Regulation 22/2008 and the reserve for unavailable trasury shares recognised as a reduction of shareholders' equity, pursuant to Regulation 22/2008 and the reserve for unavailable trasury shareholders' equity for the reserve for the res

(5) Includes the portion intended to cover multiannual costs not amortised $\,$

Statement E

Statement of cash flows at 31 December 2024

Bank accounts/cash available at the end of the year		1,273,290		822,221
Bank accounts/cash available at the start of the year		253,740		960,868
TOTAL		4,404,531		845,379
Increase (decrease) in cash and cash equivalents		1,557,186		(138,647)
TOTAL USES		2,847,345		984,026
Dividends distributed		272,606		265,390
Other cash commitments		244,967	30,199	
Increase in bank deposits		92,087		
Increase in loans			450,000	
Increase in class D investments	861,844			
Write-backs of equity investments and holdings	76,298			
Write-backs of bonds and other fixed income securities	59,885			
Increase in investments in property				
Increase in investments in shares and holdings	1,239,657		238,438	
Increase in investments in bonds and other fixed income securities				
Investments:		2,237,685		718,637
USES OF CASH				
TOTAL SOURCES		4,404,531		845,379
Effect of Merger		537,636		
OTHER SOURCES OF FINANCING				
Decrease in other commitments				649
Decrease in bank deposits				
Increase (decrease) in deposits received from reinsurers		(9,749)		
Increase (decrease) in subordinated liabilities				<u> </u>
other liabilities		533,725		241,755
Decrease in loans (Increase) decrease in the change in receivables and other assets net of payables and	591,862			
Decrease in class D investments	00-			
Decrease in investments in property	288,993			
Decrease in investments in shares and holdings	- 22		18,104	
Decrease in investments in bonds and other fixed income securities	471,816		213,103	
Value adjustments of equity investments and holdings	138,636			
Value adjustments of bonds and other fixed income securities	7,168			
Investments		1,498,476		231,20
Provisions for risks and charges	145,727		(6,203)	
Accumulated amortisation/depreciation	148,328		151	
Increase (decrease) in funds		294,055		(6,053
Life technical provisions	810,646			
Non-Life claims provisions	(141,925)			
premium reserves and other Non-Life technical provisions	105,676			
Increase (decrease) in reserves		774,397		
Profit (loss) for the year		775,991		377,820
CASH FLOWS GENERATED BY OPERATIONS				
SOURCES OF FINANCING				
	31/12/2024		31/12/2023	

Statement F

Statement summarising write-backs

Amounts in €k

7 11110 01110 111 011				
	Property for corporate business	Property for use by third parties	Other property	Total
-	1 Toperty for corporate business	1 Toperty for use by third parties	Other property	Totat
Law 74/1952	2,013	389		2,402
Law 823/73	533	34		567
Law 576/75	255	247		502
Law 295/1978 and subs. Amend. (2426/86)	1,045	212		1,257
Law 72/83	1,355	422		1,777
Law 413/91	2,985	1,183		4,168
DECREE LAW 185/08	43,364	9,173		52,537
Total	51,550	11,660		63,210 (*)

(*) net of accumulated depreciation.

Statement of changes in property, plant and equipment and intangible assets

•					
TANGIBLE ASSETS	2023	Change due to Merger	Increases	Decreases	2024
Office furniture and machines		49,858	24,991	20,467	54,382
Motor vehicles					
Plant and equipment		21,446	15,201	7,377	29,270
Inventories and sundry goods	506	4,380	24		4,910
Total tangible assets	506	75,683	40,216	27,844	88,561
INTANGIBLE ASSETS					
Acquisition commissions		84,205	32,679	32,336	84,549
Other acquisition costs					
Start-up and expansion costs					
Goodwill		1,689,241		96,373	1,592,868
Other multiannual costs	103	417,012	133,701	89,267	461,550
Total intangible assets	103	2,190,458	166,380	217,975	2,138,966

5

Subordinated Bonds

Assets that have subordination clauses are listed according to the level of subordination at international level with reference to the sector in which the issuer operates.

Internstrate	Amounts in €k						
### ABANCA CORPORACION BANCARIAS A	leguer	Currency	Carrying amount	Interest rate	Maturity	Early	Level of
ABANCA CORPORACIONABACARIASA EUR 4.996 FIXTO CMS 1/11/27956 YES TIER. ABRAMRÓ BANKAV EUR 100 FIXED 1/90/2032 NO SRNOPRETERREIL ABRAMRÓ BANKAV EUR 100 FIXED 1/90/2033 VES TIER. TIER. ABRAMRÓ BANKAV EUR 1093 FIXED CMS JERNOPRETERREIL ACIONA EUR 1093 FIXED CMS JERNOPRETERREIL ACIONA EUR 1093 FIXED CMS JERNOPRETERREIL ACIONA EUR 1093 FIXED CMS FIXED CMS JERNOPRETERREIL ACIONA EUR 1093 FIXED CMS FIXED CMS JERNOPRETERREIL TIER. ACIONA FIXED CMS JERNOPRETERREIL TIER. ACIONA FIXED CMS JERNOPRETERREIL JERNOPRETERREIL ACIONA FIXED CMS JERNOPRETERREIL JERNOPRETE		-					
## ABERTIS INFRAESTRUCTURAS FINANCE BY ## BAN AMRO BANK NY ## EUR ## S186 FIKED 1500/2008 NO SEND PREFERRET, ABN AMRO BANK NY ## EUR ## S186 FIKED 1500/2008 NO SEND PREFERRET, ABN AMRO BANK NY ## EUR ## BAN AMRO BANK NY ## EUR ## B88 FIKTO CMS PEPPETUAL YES TIER ## ACCOR EUR 1993 FIKTO CMS PEPPETUAL YES TIER ## ACCOR EUR 1993 FIKTO CMS PEPPETUAL YES TIER ## ACCOR EUR 1993 FIKTO CMS PEPPETUAL YES TIER ## ACCOR EUR 1993 FIKTO CMS PEPPETUAL YES TIER ## ACCOR EUR 1993 FIKTO CMS PEPPETUAL YES TIER ## ACCOR EUR 1993 FIKTO CMS PEPPETUAL YES TIER ## ACCOR EUR 1993 FIKTO CMS PEPPETUAL YES TIER ## ACCOR EUR 1993 FIKTO CMS PEPPETUAL YES TIER ## ACCOR EUR 1993 FIKTO CMS PEPPETUAL YES TIER ## ACCOR EUR 1993 FIKTO CMS PEPPETUAL YES TIER ## ACCOR EUR 1996 FIKTO CMS PEPPETUAL YES TIER ## ACCOR EUR 1996 FIKTO CMS PEPPETUAL YES TIER ## ACCOR EUR 1996 FIKTO CMS 2906/2038 YES TIER ## ALLIANZ SE EUR 2,490 FIKTO CMS 2906/2035 YES TIER ## ALLIANZ SE EUR 2,500 FIKTO CMS 2906/2035 YES TIER ## ALLIANZ SE EUR 2,500 FIKTO CMS 2906/2035 YES TIER ## ALLIANZ SE EUR 2,500 FIKTO CMS 2906/2036 YES TIER ## ALLIANZ SE EUR 2,500 FIKTO CMS PEPPETUAL YES TIER ## ALLIANZ SE EUR 2,500 FIKTO CMS PEPPETUAL YES TIER ## ALLIANZ SE EUR 2,500 FIKTO CMS PEPPETUAL YES TIER ## ALLIANZ SE EUR 2,500 FIKTO CMS PEPPETUAL YES TIER ## ALLIANZ SE EUR 2,500 FIKTO CMS PEPPETUAL YES TIER ## ALLIANZ SE EUR 2,500 FIKTO CMS PEPPETUAL YES TIER ## ALLIANZ SE EUR 2,500 FIKTO CMS PEPPETUAL YES TIER ## ALLIANZ SE EUR 3,600 FIKTO CMS PEPPETUAL YES TIER ## ALLIANZ SE EUR 3,600 FIKTO CMS PEPPETUAL YES TIER ## ALLIANZ SE EUR 3,600 FIKTO CMS PEPPETUAL YES TIER ## ALLIANZ SE EUR 3,600 FIKTO CMS PEPPETUAL YES TIER ## ALLIANZ SE E							
## ABNAMMO BANK NV							
## ABNAMPO BANK NV							
ABNAMRO BANKNV							
ABNAMROBANKNY					<u> </u>		
ACCOR							
ACHMEABLY. EUR 44373 FIX TO FLOATER ACHMEABLY. EUR 44373 FIX TO FLOATER ACHMEABLY. EUR 5,013 FIX TO CMS PERPETUAL. YES TIER. ACEAS EXFORTIS EUR 5,013 FIX TO CMS PERPETUAL. YES TIER. ACEAS EXFORTIS EUR 15,406 FIX TO CMS PERPETUAL. YES TIER. ACEAS EXFORTIS EUR 15,406 FIX TO CMS ACEAS INSURANCE SANY EUR 69,310 FIX TO CMS ACEAS INSURANCE SANY EUR 2,490 FIX TO CMS BORGOUP PLC EUR 19,875 FIX TO CMS BORGOUP PLC EUR 2,490 FIX TO CMS BORGOUP PLC EUR 19,875 FIX TO CMS BORGOUP PLC EUR 2,490 FIX TO CMS BORGOUP PLC EUR 2,590 FIX TO CMS BORGOUP PLC EUR 2,590 FIX TO CMS BORGOUP PLC EUR 2,590 FIX TO CMS BORGOUP PLC EUR 4,011 FIXED BORGOUP PLC EUR 13,556 FIX TO CMS BORGOUP PLC EUR 13,556 FIX T							
AGEMONAV EUR 5.013 FIX TOFLOATER PERPETUAL. YES TIER. AGEAS-EXFORTIS EUR 15,466 FIX TOFLOATER 0,707,2049 YES TIER. AGEAS-EXFORTIS EUR 2,490 FIX TOCMS 20,667,2035 YES TIER. AGEAS-EXFORTIS EUR 2,490 FIX TOCMS 20,667,2035 YES TIER. AGEAS-EXFORTIS EUR 19,875 FIX TOCMS 30,067,2031 YES TIER. ALIANZ-SE EUR 2,5202 FIX TOFLOATER 2,5067,2031 YES TIER. ALIANZ-SE EUR 2,550 FIX TOFLOATER 2,5067,2047 YES TIER. ALIANZ-SE EUR 7,002 FIX TOFLOATER 2,507,2047 YES TIER. ALIANZ-SE EUR 9,986 FIX TOFLOATER 2,507,2047 YES TIER. ARGENTUM (ZURCICHIS) EUR 9,986 FIX TOFLOATER 2,507,2048 YES TIER. ARGENTUM (ZURCICHIS) EUR 9,986 FIX TOFLOATER 2,507,2046 YES TIER. ARGENTUM (ZURCICHIS) EUR 18,556 FIX TOFLOATER 2,507,2046 YES TIER. ARGENTUM (ZURCICHIS) EUR 19,886 CMS/CMT PERPETUAL YES OTHER CLAUSES AROUNDTOWN-SA EUR 19,886 CMS/CMT PERPETUAL YES OTHER CLAUSES AROUNDTOWN-SA EUR 19,886 CMS/CMT PERPETUAL YES OTHER CLAUSES AROUNDTOWN-SA EUR 9,90 FIX TOCMS 29,679,2049 YES TIER. ASR NEDERLAND NY EUR 6,90 FIX TOCMS 29,679,2049 YES TIER. ASR NEDERLAND NY EUR 6,90 FIX TOCMS 29,679,2049 YES TIER. ASR NEDERLAND NY EUR 6,90 FIX TOCMS PERPETUAL YES OTHER CLAUSES AROUNDTOWN-SA EUR 9,90 FIX TOCMS 29,679,2049 YES TIER. ASR NEDERLAND NY EUR 6,90 FIX TOCMS PERPETUAL YES OTHER CLAUSES AROUNDTOWN-SA EUR 9,90 FIX TOCMS PERPETUAL YES TIER. ASR NEDERLAND NY EUR 6,90 FIX TOCMS PERPETUAL YES TIER. AND SA EUR 9,90 FIX TOCMS PERPETUAL YES TIER. AND SA EUR 9,90							
AEGONAY			9,363				
AGEAS-EXFORTIS EUR 15,406 FIX TO FLOATER 02/07/2049 YES TIER. AGEAS INSURANCE SA/NV EUR 2490 FIX TO CMS 20/06/2047 YES TIER. AGEAS INSURANCE SA/NV EUR 2490 FIX TO CMS 20/06/2047 YES TIER. AIB GROUP PLC EUR 19,875 FIX TO CMS 20/06/2035 YES TIER. AIB GROUP PLC EUR 24,900 FIX TO CMS 20/06/2035 YES TIER. AIB GROUP PLC EUR 24,900 FIX TO FLOATER 25/09/2049 YES TIER. AIB GROUP PLC EUR 25,000 FIX TO FLOATER 25/09/2049 YES TIER. ALLIANZ SE EUR 25,000 FIX TO FLOATER 25/09/2049 YES TIER. ALLIANZ SE EUR 50,000 FIX TO FLOATER 25/09/2049 YES TIER. ALLIANZ SE EUR 50,000 FIX TO FLOATER 25/09/2049 YES TIER. ALLIANZ SE EUR 50,000 FIX TO FLOATER 25/09/2049 YES TIER. ALLIANZ SE EUR 50,000 FIX TO FLOATER 25/09/2049 YES TIER. ALLIANZ SE EUR 50,000 FIX TO FLOATER 25/09/2049 YES TIER. ALLIANZ SE EUR 50,000 FIX TO FLOATER 25/09/2049 YES TIER. ALLIANZ SE EUR 50,000 FIX TO FLOATER 25/09/2049 YES TIER. ALLIANZ SE EUR 50,000 FIX TO FLOATER 25/09/2049 YES TIER. ALLIANZ SE EUR 50,000 FIX TO FLOATER 25/09/2049 YES TIER. ALLIANZ SE EUR 50,000 FIX TO FLOATER 25/09/2049 YES TIER. ALLIANZ SE EUR 50,000 FIX TO FLOATER 25/09/2049 YES TIER. ARGENTUM NETHERLANDS BV SWISS LIFE EUR 16,536 FIX TO FLOATER 10,000 TIER. ARGENTUM NETHERLAND SBV SWISS LIFE EUR 13,569 FIX TO FLOATER 10,000 TIER. ARGENTOMOTOWN SA EUR 14,822 FIX TO FLOATER 10,000 FIX TO FLOATER 10,000 TIER. ASR NEDERLAND NV EUR 14,822 FIX TO CMS 10,000 FIX TO FLOATER 10,000 FIX TO CMS 10,000 FIX TO CMS 10,000 FIX TO FLOATER 10,000 FIX TO			44,373				TIER 2
AGEAS INSURANCE SA/NV EUR 69.310 FIX TO CMS 30/06/2047 YES TIER: AIB GROUP PLC EUR 19.875 FIX TO CMS 20/05/2035 YES TIER: AIB GROUP PLC EUR 19.875 FIX TO CMS 20/05/2035 YES TIER: TIER: AIB GROUP PLC EUR 19.875 FIX TO CMS 20/05/2035 YES TIER: ALLIANZ SE EUR 2.550 FIX TO FLOATER 25/09/2047 YES TIER: ALLIANZ SE EUR 2.550 FIX TO FLOATER 25/09/2049 YES TIER: ALLIANZ SE EUR 2.550 FIX TO FLOATER 25/09/2049 YES TIER: ALLIANZ SE EUR 7.002 FIX TO FLOATER 25/09/2049 YES TIER: ALLIANZ SE EUR 7.002 FIX TO FLOATER 25/09/2049 YES TIER: ALLIANZ SE EUR 7.002 FIX TO FLOATER 25/09/2049 YES TIER: ALLIANZ SE EUR 7.002 FIX TO FLOATER 25/09/2049 YES TIER: ALLIANZ SE EUR 4.011 FIXED 20/06/2046 YES TIER: ALLIANZ SE EUR 4.011 FIXED 20/06/2046 YES TIER: ABGENTUM (ZURICHINS) EUR 9.986 FIX TO FLOATER 01/06/2046 YES TIER: ABGENTUM (ZURICHINS) EUR 9.986 FIX TO FLOATER 01/06/2046 YES TIER: ABGENTUM NETHERLANDS BV SWISS LIFE EUR 16.536 FIX TO FLOATER PERPETUAL YES OTHER CLAUSES AROUNDTOWN SA EUR 19.863 CMS/CMT PERPETUAL YES OTHER CLAUSES AROUNDTOWN SA EUR 9.90 FIX TO CMS PERPETUAL YES OTHER CLAUSES AROUNDTOWN SA EUR 9.90 FIX TO CMS 20/06/2049 YES TIER: ASR NEDERLAND NV EUR 1.482 FIX TO CMS 20/06/2049 YES TIER: ASR NEDERLAND NV EUR 1.482 FIX TO CMS 20/06/2049 YES TIER: AT FIX TO CMS 20/06/2049 YES TIER: AND AD ADDITION AND ADDITION AND ADDITION AND ADDITION AND ADDITION AND ADDITION AND ADDIT			5,013	FIX TO CMS	PERPETUAL		TIER1
AIB GROUP PLC EUR 19,875 FIX TO CMS 20,05,2035 YES TIER. AIB GROUP PLC EUR 19,875 FIX TO CMS 30,05,2031 YES TIER. AIB GROUP PLC EUR 26,202 FIX TO FLOATER 06,07,2047 YES TIER. ALLIANZ SE EUR 26,202 FIX TO FLOATER 25,09,2049 YES TIER. ALLIANZ SE EUR 7,002 FIX TO FLOATER 25,09,2049 YES TIER. ALLIANZ SE EUR 7,002 FIX TO FLOATER 26,07,2054 YES TIER. ALLIANZ SE EUR 7,002 FIX TO FLOATER 26,07,2054 YES TIER. ALLIANZ SE EUR 7,002 FIX TO FLOATER 26,07,2054 YES TIER. ALLIANZ SE EUR 7,002 FIX TO FLOATER 26,07,2054 YES TIER. ALLIANZ SE EUR 7,002 FIX TO CMS PERPETUAL YES OTHER CLAUSE. APICLI PREVOYANCE EUR 4,011 FIXED 03,70,2034 YES TIER. ARGENTUM (ZURICH INS) EUR 9,966 FIX TO FLOATER PERPETUAL YES TIER. ARGENTUM NETHERLANDS BV SWISS LIFE EUR 16,536 FIX TO FLOATER PERPETUAL YES TIER. ARGENTUM NETHERLANDS BV SWISS LIFE EUR 13,559 FIX TO CMS PERPETUAL YES OTHER CLAUSE. AROUNDTOWN SA EUR 19,863 CMS/CMT PERPETUAL YES OTHER CLAUSE. AROUNDTOWN SA EUR 19,863 CMS/CMT PERPETUAL YES OTHER CLAUSE. AROUNDTOWN SA EUR 9,90 FIX TO CMS PERPETUAL YES OTHER CLAUSE. ASR NEDERLAND NV EUR 6,305 FIX TO CMS PERPETUAL YES OTHER CLAUSE. ASR NEDERLAND NV EUR 6,305 FIX TO CMS PERPETUAL YES OTHER CLAUSE. ASR NEDERLAND NV EUR 6,305 FIX TO CMS PERPETUAL YES OTHER CLAUSE. ASR NEDERLAND NV EUR 6,305 FIX TO CMS PERPETUAL YES OTHER CLAUSE. ATF INC EUR 2,981 FIX TO CMS PERPETUAL YES OTHER CLAUSE. ATF INC EUR 2,981 FIX TO CMS PERPETUAL YES OTHER CLAUSE. ATF NETHERLANDS BV EUR 4,224 FIX TO CMS PERPETUAL YES OTHER CLAUSE. ATHORA HOLDING LTD EUR 6,961 FIXED 10,79,72034 YES TIER. AXA SA EUR 1,337 FIX TO FLOATER 0,47,22049 YES TIER. AXA SA EUR 1,337 FIX TO FLOATER 0,47,22049 YES TIER. AXA SA EUR 1,337 FIX TO FLOATER 0,47,22049 YES TIER. AXA SA EUR 1,337 FIX TO FLOATER 0,47,22049 YES TIER. AXA SA EUR 1,337 FIX TO FLOATER 0,47,22049 YES TIER. AXA SA EUR 1,337 FIX TO FLOATER 0,47,22049 YES TIER. AXA SA EUR 1,337 FIX TO FLOATER 0,47,22049 YES TIER. AXA SA EUR 1,337 FIX TO FLOATER 0,47,22049 YES TIER. AXA SA EUR 1,337 FIX TO FLOATER 0,47,22049 YES TIER. AXA SA EUR 1,337			15,406		02/07/2049		TIER 2
AB GROUPPLC EUR 19,875 FIX TO CMS 30/05/2031 YES TIER: ALLIANZ SE EUR 2,550 FIX TO FLOATER 0,607/2047 YES TIER: ALLIANZ SE EUR 2,550 FIX TO FLOATER 25/09/2049 YES TIER: ALLIANZ SE EUR 7,002 FIX TO FLOATER 25/09/2049 YES TIER: ALLIANZ SE EUR 7,002 FIX TO FLOATER 26/07/2054 YES TIER: ALLIANZ SE EUR 5,000 FIX TO FLOATER 26/07/2054 YES TIER: ALLIANZ SE EUR 5,000 FIX TO FLOATER 26/07/2054 YES TIER: ALLIANZ SE EUR 5,000 FIX TO CMS PERPETUAL YES OTHER CLAUSES APICIL PREVOYANCE EUR 4,011 FIXED 03/06/2034 YES TIER: ARGENTUM (ZURICHINS) EUR 9,986 FIX TO FLOATER 01/06/2046 YES TIER: ARGENTUM FIERLANDS BV SWISS LIFE EUR 16,536 FIX TO FLOATER 01/06/2046 YES TIER: ARGENTUM FIERLANDS BV SWISS LIFE EUR 13,559 FIX TO FLOATER 01/06/2046 YES TIER: ARGENTOM FIERLAND SW PERPETUAL YES OTHER CLAUSES AROUND TOWN SA EUR 19,863 CMS/CMT PERPETUAL YES OTHER CLAUSES AROUND TOWN SA EUR 950 FIX TO CMS PERPETUAL YES OTHER CLAUSES ARROEDER AND W EUR 1,482 FIX TO CMS 26/05/2049 YES TIER: ASR NEDER ALAND W EUR 6,105 FIX TO CMS 26/06/2049 YES TIER: ASR NEDER ALAND W EUR 6,105 FIX TO CMS PERPETUAL YES OTHER CLAUSES ATTENTER CLAUSE	AGEAS INSURANCE SA/NV	EUR	69,310	FIX TO CMS	30/06/2047	YES	TIER 2
ALLIANZ SE EUR 2,6,202 FIX TO FLOATER 06/07/2047 YES TIER. ALLIANZ SE EUR 2,550 FIX TO FLOATER 2,509/2049 YES TIER. ALLIANZ SE EUR 7,002 FIX TO FLOATER 2,509/2049 YES TIER. ALSTOM EUR 5,000 FIX TO CMS PERPETUAL YES OTHER CLAUSES APPCIL PREVOYANCE EUR 4,011 FIXED 03/10/2034 YES TIER. APPCIL PREVOYANCE EUR 4,011 FIXED 03/10/2034 YES TIER. ARGENTUM (ZURICH INS) EUR 9,986 FIX TO FLOATER 01/02/2046 YES TIER. ARGENTUM (ZURICH INS) EUR 9,986 FIX TO FLOATER 01/02/2046 YES TIER. ARGENTUM NETHERLANDS BY SWISS LIFE EUR 16,536 FIX TO FLOATER PERPETUAL YES OTHER CLAUSES ARGEMAN EUR 13,569 FIX TO FLOATER PERPETUAL YES OTHER CLAUSES ARGUND TOWN SA EUR 19,569 FIX TO CMS PERPETUAL YES OTHER CLAUSES AROUND TOWN SA EUR 9,90 FIX TO CMS PERPETUAL YES OTHER CLAUSES AROUND TOWN SA EUR 9,90 FIX TO CMS PERPETUAL YES OTHER CLAUSES AROUND TOWN SA EUR 9,90 FIX TO CMS PERPETUAL YES OTHER CLAUSES ARRIEDER LAND NY EUR 6,105 FIX TO CMS PERPETUAL YES OTHER CLAUSES ASR NEDER LAND NY EUR 6,105 FIX TO CMS PERPETUAL YES OTHER CLAUSES ASR REDER LAND NY EUR 6,105 FIX TO CMS PERPETUAL YES OTHER CLAUSES ASR REDER LAND NY EUR 6,105 FIX TO CMS PERPETUAL YES OTHER CLAUSES ASR TE THE CLAUSES SEVEN EUR 4,424 FIX TO CMS PERPETUAL YES OTHER CLAUSES ASR TE FIX TO CMS PERPETUAL YES OTHER CLAUSES AST REDER LAND NY EUR 4,424 FIX TO CMS PERPETUAL YES OTHER CLAUSES AT FIX THE CLAUSES SEVEN EUR 5,901 FIX TO CMS PERPETUAL YES OTHER CLAUSES AT FIX TO CMS PERPETUAL YES OTHER CLAUSES AND COMPAND PERPETUAL YES OTHER CLAUSES AND COMPAN	AIB GROUP PLC	EUR	2,490	FIX TO CMS	20/05/2035	YES	TIER 2
ALLIANZ SE EUR 7.002 FIX TO FLOATER 25/09/2049 YES TIER: ALLIANZ SE EUR 7.002 FIX TO FLOATER 26/07/2054 YES TIER: ALLIANZ SE EUR 7.002 FIX TO FLOATER 26/07/2054 YES TIER: ALSTOM EUR 5.000 FIX TO CMS PERPETUAL YES OTHER CLUSES APICIL PREVOYANCE EUR 4,011 FIXED 03/10/2034 YES TIER: ARGENTUM (ZURICHINS) EUR 9,986 FIX TO FLOATER 01/10/2046 YES TIER: ARGENTUM (ZURICHINS) EUR 16,536 FIX TO FLOATER 01/10/2046 YES TIER: ARGENTUM FEHERLANDS BY SWISS LIFE EUR 16,536 FIX TO FLOATER 01/10/2046 YES TIER: ARKEMA EUR 13,569 FIX TO CMS PERPETUAL YES OTHER CLUSES AROUNDTOWN SA EUR 19,863 (MS/CMT PERPETUAL YES OTHER CLUSES AROUNDTOWN SA EUR 99,50 FIX TO CMS PERPETUAL YES OTHER CLUSES ASR NEDERLAND NV EUR 1.482 FIX TO CMS PERPETUAL YES OTHER CLUSES ASR NEDERLAND NV EUR 5,105 FIX TO CMS PERPETUAL YES OTHER CLUSES ASR NEDERLAND NV EUR 5,105 FIX TO CMS 29/09/2045 YES TIER: ASR NEDERLAND NV EUR 6,105 FIX TO CMS 29/09/2045 YES TIER: ASR NEDERLAND NV EUR 4,242 FIX TO CMS 29/09/2045 YES TIER: AT RETINC EUR 2,981 FIX TO CMS 29/09/2045 YES TIER: AT RETINC EUR 2,981 FIX TO CMS 29/09/2045 YES TIER: AT RETINC EUR 4,23 CMS/CMT PERPETUAL YES OTHER CLUSES AT HORA HOLDING LTD EUR 6,961 FIXED 10/09/2034 YES TIER: ANY SA EUR 6,961 FIXED 10/09/2034 YES TIER: ANY SA EUR 6,961 FIXED 10/09/2034 YES TIER: AXA SA EUR 5,5101 FIX TO CMS PERPETUAL YES TIER: AXA SA EUR 5,5101 FIX TO CMS PERPETUAL YES TIER: BANCO BILBAO VIZCAYA ARGENTARIA SA EUR 38,999 FIXED 10/09/2034 YES TIER: BANCO BILBAO VIZCAYA ARGENTARIA SA EUR 1,983 FIXED 10/00/2027 NO SR NO PREFERERE BANCO BILBAO VIZCAYA ARGENTARIA SA EUR 1,983 FIXED 10/00/2027 NO SR NO PREFERERE BANCO BILBAO VIZCAYA ARGENTARIA SA EUR 1,983 FIXED 10/00/2027 NO SR NO PREFERERE BANCO BILBAO VIZCAYA ARGENTARIA SA EUR 1,985 FIX TO FLOATER 13/01/2027 NO SR NO PREFERREE BANCO BILBAO VIZCAYA ARGENTARIA SA EUR 1,985 FIX TO FLOATER 13/01/2027 NO SR NO PREFERREE BANCO BILBAO VIZCAYA ARGENTARIA SA EUR 1,985 FIX TO FLOATER 13/01/2027 NO SR NO PREFERREE BANCO BILBAO VIZCAYA ARGENTARIA SA EUR 1,985 FIX TO FLOATER 13/01/2029 YES SR	AIB GROUP PLC	EUR	19,875	FIX TO CMS	30/05/2031	YES	TIER 2
ALLIANZ SE EUR 7.002 FIX TO FLOATER 26/07/2054 YES TIER: ALSTOM EUR 5.000 FIX TO CMS PERPETUAL YES OTHER CLAUSE: ARGENTUM (ZURCHINS) EUR 9.906 FIX TO CMS PERPETUAL YES TIER: ARGENTUM (ZURCHINS) EUR 9.906 FIX TO FLOATER 0,1/10/2046 YES TIER: ARGENTUM (ZURCHINS) EUR 16,536 FIX TO FLOATER 0,1/10/2046 YES TIER: ARGENTUM (XURCHINS) EUR 16,536 FIX TO FLOATER 0,1/10/2046 YES TIER: ARGENTUM NETHERLANDS BY SWISS LIFE EUR 16,536 FIX TO FLOATER PERPETUAL YES OTHER CLAUSE: ARCEMA EUR 13,869 FIX TO CMS PERPETUAL YES OTHER CLAUSE: ARCEMA EUR 19,863 CMS/CMT PERPETUAL YES OTHER CLAUSE: ARCUNDTOWN SA EUR 9,863 CMS/CMT PERPETUAL YES OTHER CLAUSE: ARCUNDTOWN SA EUR 9,863 CMS/CMT PERPETUAL YES OTHER CLAUSE: ASR NEDERLAND NY EUR 1,482 FIX TO CMS 22/05/2049 YES OTHER CLAUSE: ASR NEDERLAND NY EUR 6,105 FIX TO CMS 29/05/2049 YES TIER: ASR NEDERLAND NY EUR 6,105 FIX TO CMS 29/05/2049 YES TIER: ASR NEDERLAND NY EUR 4,424 FIX TO CMS 29/05/2045 YES TIER: ASR NEDERLAND NY EUR 4,244 FIX TO CMS PERPETUAL YES OTHER CLAUSE: ATF NETHERLAND SEV EUR 4,231 CMS/CMT PERPETUAL YES OTHER CLAUSE: ATF NETHERLAND SEV EUR 4,231 CMS/CMT PERPETUAL YES OTHER CLAUSE: ATF NETHERLAND SEV EUR 6,961 FIXED 10/09/2043 YES TIER: AXA SA EUR 5,5101 FIX TO CMS PERPETUAL YES OTHER CLAUSE: AXA SA EUR 5,5101 FIX TO CMS PERPETUAL YES OTHER CLAUSE: AXA SA EUR 5,5101 FIX TO CMS PERPETUAL YES TIER: AXA SA EUR 8,39,999 FIXED 10/09/2047 YES TIER: AXA SA EUR 8,39,999 FIXED 10/09/2047 YES TIER: BANCO BILBAO VIZCAYA ARGENTARIA SA EUR 39,999 FIXED 10/09/2047 YES TIER: BANCO BILBAO VIZCAYA ARGENTARIA SA EUR 19,982 FIX TO FLOATER 28/05/2049 YES TIER: BANCO BILBAO VIZCAYA ARGENTARIA SA EUR 19,982 FIX TO FLOATER 28/05/2049 YES TIER: BANCO BILBAO VIZCAYA ARGENTARIA SA EUR 19,982 FIX TO FLOATER 14/01/2027 NO SEN OPREFERREI BANCO BILBAO VIZCAYA ARGENTARIA SA EUR 19,982 FIX TO FLOATER 14/01/2029 YES SIN OPREFERREI BANCO BILBAO VIZCAYA ARGENTARIA SA EUR 19,982 FIX TO FLOATER 14/01/2029 YES SIN OPREFERREI BANCO BILBAO VIZCAYA ARGENTARIA SA EUR 19,982 FIX TO FLOATER 14/01/2029 YES SIN OPREFER	ALLIANZSE	EUR	26,202	FIX TO FLOATER	06/07/2047	YES	TIER 2
ALSTOM EUR 5,000 FIXTOCMS PERPETUAL YES OTHER CLAUSE: APCICL PREVOYANCE EUR 4,011 FIXED 03/10/2034 YES TIER: ARGENTUM (ZURICHINS) EUR 9,986 FIXTOF LOATER 0/10/2046 YES TIER: ARGENTUM NETHERLANDS BV SWISS LIFE EUR 16,536 FIX TO FLOATER PERPETUAL YES TIER: ARGENTUM NETHERLANDS BV SWISS LIFE EUR 13,569 FIXTO CMS PERPETUAL YES OTHER CLAUSE: AROUNDTOWN SA EUR 19,863 CMS/CMT PERPETUAL YES OTHER CLAUSE: AROUNDTOWN SA EUR 950 FIXTO CMS PERPETUAL YES OTHER CLAUSE: AROUNDTOWN SA EUR 950 FIXTO CMS PERPETUAL YES OTHER CLAUSE: AROUNDTOWN SA EUR 950 FIXTO CMS PERPETUAL YES OTHER CLAUSE: AROUNDTOWN SA EUR 1,482 FIXTO CMS PERPETUAL YES OTHER CLAUSE: ASR NEDERLAND NV EUR 1,482 FIXTO CMS 29/09/2045 YES TIER: ASR NEDERLAND NV EUR 4,424 FIXTO CMS PERPETUAL YES OTHER CLAUSE: ATHER THE CLAUSE: ASR NEDERLAND NV EUR 4,424 FIXTO CMS PERPETUAL YES OTHER CLAUSE: ATHER THE CLAUSE: ATHER CLAUSE: ATHE	ALLIANZSE	EUR	2,550	FIX TO FLOATER	25/09/2049	YES	TIER 2
ALSTOM EUR 5,000 FIXTOCMS PERPETUAL YES OTHER CLAUSE: APCICL PREVOYANCE EUR 4,011 FIXED 03/10/2034 YES TIER: ARGENTUM (ZURICHINS) EUR 9,986 FIXTOF LOATER 0/10/2046 YES TIER: ARGENTUM NETHERLANDS BV SWISS LIFE EUR 16,536 FIX TO FLOATER PERPETUAL YES TIER: ARGENTUM NETHERLANDS BV SWISS LIFE EUR 13,569 FIXTO CMS PERPETUAL YES OTHER CLAUSE: AROUNDTOWN SA EUR 19,863 CMS/CMT PERPETUAL YES OTHER CLAUSE: AROUNDTOWN SA EUR 950 FIXTO CMS PERPETUAL YES OTHER CLAUSE: AROUNDTOWN SA EUR 950 FIXTO CMS PERPETUAL YES OTHER CLAUSE: AROUNDTOWN SA EUR 950 FIXTO CMS PERPETUAL YES OTHER CLAUSE: AROUNDTOWN SA EUR 1,482 FIXTO CMS PERPETUAL YES OTHER CLAUSE: ASR NEDERLAND NV EUR 1,482 FIXTO CMS 29/09/2045 YES TIER: ASR NEDERLAND NV EUR 4,424 FIXTO CMS PERPETUAL YES OTHER CLAUSE: ATHER THE CLAUSE: ASR NEDERLAND NV EUR 4,424 FIXTO CMS PERPETUAL YES OTHER CLAUSE: ATHER THE CLAUSE: ATHER CLAUSE: ATHE	ALLIANZSE	EUR	7,002	FIX TO FLOATER	26/07/2054	YES	TIER 2
ARGENTUM (ZURICH INS) EUR 9,986 FIX TO FLOATER 01/10/2046 VES TIER: ARGENTUM NETHERLANDS BY SWISS LIFE EUR 16,536 FIX TO FLOATER PERPETUAL VES OTHER CLAUSE: ARGUNDTOWN SA EUR 19,863 CMS/CMT PERPETUAL VES OTHER CLAUSE: AROUNDTOWN SA EUR 950 FIX TO CMS PERPETUAL VES OTHER CLAUSE: AROUNDTOWN SA EUR 950 FIX TO CMS PERPETUAL VES OTHER CLAUSE: AROUNDTOWN SA EUR 950 FIX TO CMS PERPETUAL VES OTHER CLAUSE: AROUNDTOWN SA EUR 950 FIX TO CMS PERPETUAL VES OTHER CLAUSE: AROUNDTOWN SA EUR 1,482 FIX TO CMS 29/09/2045 VES TIER: ASR NEDERLAND NV EUR 6,105 FIX TO CMS 29/09/2045 VES TIER: ASR NEDERLAND NV EUR 4,424 FIX TO CMS 29/09/2045 VES TIER: ASR NEDERLAND NV EUR 4,424 FIX TO CMS PERPETUAL VES OTHER CLAUSE: ATF NETHERLANDS BY EUR 2,981 FIX TO CMS PERPETUAL VES OTHER CLAUSE: ATF NETHERLAND SBY EUR 423 CMS/CMT PERPETUAL VES OTHER CLAUSE: ATF NETHERLAND SBY EUR 423 CMS/CMT PERPETUAL VES OTHER CLAUSE: ATF NETHERLAND SBY EUR 433 CMS/CMT PERPETUAL VES OTHER CLAUSE: ATF NETHERLAND SBY EUR 433 CMS/CMT PERPETUAL VES OTHER CLAUSE: ATF NETHERLAND SBY EUR 433 CMS/CMT PERPETUAL VES OTHER CLAUSE: ATF NETHERLAND SBY EUR 433 CMS/CMT PERPETUAL VES OTHER CLAUSE: ATF NETHERLAND SBY EUR 433 CMS/CMT PERPETUAL VES OTHER CLAUSE: ATF NETHERLAND SBY EUR 433 CMS/CMT PERPETUAL VES OTHER CLAUSE: ATF NETHERLAND SBY FIX TO FLOATER ANA SA EUR 11,337 FIX TO FLOATER ANA SA EUR 11,337 FIX TO FLOATER 04/12/2045 VES TIER: AXA SA EUR 13,337 FIX TO FLOATER 04/12/2045 VES TIER: AXA SA EUR 39,999 FIX TO CLOATER 06/07/2047 VES TIER: AXA SA EUR 39,999 FIX TO CLOATER 06/07/2047 NO TIER: BANCO BILBAO VIZCAYA ARGENTARIA SA EUR 1,983 FIX TO FLOATER 10/02/2027 NO SR NO PREFERRET BANCO BILBAO VIZCAYA ARGENTARIA SA EUR 1,981 FIX TO CMS 18/06/2034 VES TIER: BANCO BILBAO VIZCAYA ARGENTARIA SA EUR 1,982 FIX TO CMS 18/06/2034 VES SR NO PREFERRET BANCO BILBAO VIZCAYA ARGENTARIA SA EUR 1,985 FIX TO CMS 18/06/	ALSTOM	EUR	5,000	FIX TO CMS		YES	OTHER CLAUSES
ARGENTUM (ZURICH INS) EUR 9,986 FIX TO FLOATER 0)/10/2046 YES TIER: ARGENTUM NETHERLANDS BY SWISS LIFE EUR 16,536 FIX TO FLOATER PERPETUAL YES OTHER CLAUSE: ARGUNDTOWN SA EUR 19,863 CMS/CMT PERPETUAL YES OTHER CLAUSE: AROUNDTOWN SA EUR 950 FIX TO CMS PERPETUAL YES OTHER CLAUSE: AROUNDTOWN SA EUR 950 FIX TO CMS PERPETUAL YES OTHER CLAUSE: AROUNDTOWN SA EUR 950 FIX TO CMS PERPETUAL YES OTHER CLAUSE: AROUNDTOWN SA EUR 950 FIX TO CMS PERPETUAL YES OTHER CLAUSE: AROUNDTOWN SA EUR 1,482 FIX TO CMS 29/09/2045 YES TIER: ASR NEDERLAND NV EUR 6,105 FIX TO CMS 29/09/2045 YES TIER: ASR NEDERLAND NV EUR 4,424 FIX TO CMS PERPETUAL YES OTHER CLAUSE: ASR NEDERLAND NV EUR 4,424 FIX TO CMS PERPETUAL YES OTHER CLAUSE: ASR NEDERLAND NV EUR 4,424 FIX TO CMS PERPETUAL YES OTHER CLAUSE: ASR NEDERLAND NV EUR 4,424 FIX TO CMS PERPETUAL YES OTHER CLAUSE: ATHORA HOLDING LTD EUR 6,961 FIXED 10/09/2034 YES TIER: AXA SA EUR 5,5101 FIX TO CLOATER 06/07/2047 YES TIER: AXA SA EUR 5,5101 FIX TO CLOATER 06/07/2047 YES TIER: AXA SA EUR 38,166 FIX TO FLOATER 06/07/2047 YES TIER: AXA SA EUR 38,166 FIX TO FLOATER 06/07/2047 YES TIER: BANCO BILBAO VIZ CAYA A RGENTARIA SA EUR 39,999 FIXED 10/02/2027 NO TIER: BANCO BILBAO VIZ CAYA A RGENTARIA SA EUR 9,962 FIX TO CMS BANCO BILBAO VIZ CAYA A RGENTARIA SA EUR 9,962 FIX TO CMS 18/09/2033 YES TIER: BANCO BILBAO VIZ CAYA A RGENTARIA SA EUR 9,962 FIX TO CMS 18/09/2033 YES TIER: BANCO BILBAO VIZ CAYA A RGENTARIA SA EUR 9,962 FIX TO CMS 18/09/2033 YES TIER: BANCO BILBAO VIZ CAYA A RGENTARIA SA EUR 9,962 FIX TO CMS 18/09/2033 YES TIER: BANCO BILBAO VIZ CAYA A RGENTARIA SA EUR 9,962 FIX TO CMS 18/09/2035 YES TIER: BANCO BILBAO VIZ CAYA A RGENTARIA SA EUR 9,962 FIX TO CMS 18/06/2034 YES SR NO PREFERRET BANCO BILBAO VIZ CAYA A RGENTARIA SA EUR 9,962 FIX TO CMS 18/06/2034 YES SR NO PREFERRET BANCO BILBAO VIZ CAYA A RGENTARIA SA EUR 9,962 FIX TO CMS 18/06/	APICIL PREVOYANCE	EUR	4,011	FIXED	03/10/2034	YES	TIER 2
ARGENTUM NETHERLANDS BV SWISS LIFE EUR 18,566 FIX TO CMS PERPETUAL YES OTHER CLAUSES ARKEMA EUR 19,865 CMS/CMT PERPETUAL YES OTHER CLAUSES AROUNDTOWN SA EUR 19,865 CMS/CMT PERPETUAL YES OTHER CLAUSES AROUNDTOWN SA EUR 19,865 CMS/CMT PERPETUAL YES OTHER CLAUSES AROUNDTOWN SA EUR 19,865 CMS/CMT PERPETUAL YES OTHER CLAUSES AROUNDTOWN SA EUR 1,862 FIX TO CMS PERPETUAL YES OTHER CLAUSES ASR NEDERLAND NV EUR 1,462 FIX TO CMS 29/09/2045 YES TIER: ASR NEDERLAND NV EUR 4,424 FIX TO CMS 29/09/2045 YES TIER: ASR NEDERLAND NV EUR 4,424 FIX TO CMS PERPETUAL YES OTHER CLAUSES ASR NEDERLAND NV EUR 4,424 FIX TO CMS PERPETUAL YES OTHER CLAUSES ATF NETHERLANDS BV EUR 4,2981 FIX TO CMS PERPETUAL YES OTHER CLAUSES ATF NETHERLANDS BV EUR 4,2981 FIX TO CMS PERPETUAL YES OTHER CLAUSES ATF NETHERLANDS BV EUR 4,2981 FIX TO CMS PERPETUAL YES OTHER CLAUSES ATF NETHERLANDS BV EUR 4,2981 FIX TO CMS PERPETUAL YES OTHER CLAUSES ATF NETHERLANDS BV EUR 4,2981 FIX TO FLOATER 04/12/2045 YES TIER: AXA SA EUR 11,337 FIX TO FLOATER 04/12/2045 YES TIER: AXA SA EUR 13,377 FIX TO FLOATER 04/12/2045 YES TIER: AXA SA EUR 38,166 FIX TO FLOATER 06/07/2047 YES TIER: AXA SA EUR 38,166 FIX TO FLOATER 28/05/2049 YES TIER: AXA SA EUR 38,166 FIX TO FLOATER 28/05/2047 YES TIER: AXA SA EUR 38,166 FIX TO FLOATER 28/05/2047 YES TIER: AXA SA EUR 38,166 FIX TO FLOATER 28/05/2047 YES TIER: AXA SA EUR 38,166 FIX TO FLOATER 28/05/2047 YES TIER: AXA SA EUR 38,166 FIX TO FLOATER 28/05/2047 YES TIER: AXA SA EUR 38,166 FIX TO FLOATER 28/05/2047 YES TIER: AXA SA EUR 38,166 FIX TO FLOATER 28/05/2047 YES TIER: AXA SA EUR 38,166 FIX TO FLOATER 28/05/2047 YES TIER: AXA SA EUR 38,166 FIX TO FLOATER 28/05/2047 YES TIER: AXA SA EUR 38,166 FIX TO FLOATER 28/05/2047 YES TIER: AXA SA EUR 38,166 FIX TO FLOATER 28/05/2047 YES TIER: AXA SA EUR 38,166 FIX TO FLOATER 28/05/2047 YES TIER: AXA SA	ARGENTUM (ZURICH INS)	EUR		FIX TO FLOATER		YES	TIER 2
ARKEMA EUR 13,569 FIXTOCMS PERPETUAL YES OTHER CLAUSE: AROUNDTOWN SA EUR 19,863 CMS/CMT PERPETUAL YES OTHER CLAUSE: AROUNDTOWN SA EUR 950 FIXTO CMS PERPETUAL YES OTHER CLAUSE: ASR NEDERLAND NV EUR 1,482 FIXTO CMS 02/05/2049 YES TIER: ASR NEDERLAND NV EUR 6,105 FIXTO CMS 23/09/2045 YES TIER: ASR NEDERLAND NV EUR 4,424 FIXTO CMS 23/09/2045 YES TIER: ASR NEDERLAND NV EUR 4,424 FIXTO CMS PERPETUAL YES OTHER CLAUSE: ASR NEDERLAND NV EUR 4,424 FIXTO CMS PERPETUAL YES OTHER CLAUSE: ASR NEDERLAND NV EUR 4,424 FIXTO CMS PERPETUAL YES OTHER CLAUSE: ATF NETHER LANDS BV EUR 4,231 CMS/CMT PERPETUAL YES OTHER CLAUSE: ATF NETHER LANDS BV EUR 4,231 CMS/CMT PERPETUAL YES OTHER CLAUSE: ATHORA HOLDING LTD EUR 6,961 FIXED 10/09/2034 YES TIER: AVIVA PLC EUR 11,337 FIXTO FLOATER 04/12/2045 YES TIER: AXA SA EUR 55,101 FIXTO CMS PERPETUAL YES TIER: AXA SA EUR 55,101 FIXTO CMS PERPETUAL YES TIER: AXA SA EUR 36,169 FIXTO FLOATER 06/07/2047 YES TIER: AXA SA EUR 36,169 FIXTO FLOATER 06/07/2047 YES TIER: AXA SA EUR 38,166 FIXTO FLOATER 28/05/2049 YES TIER: BANCO BILBAO VIZCAYA ARGENTARIA SA EUR 1,983 FIXED 10/02/2027 NO SR NO PREFERRET BANCO BILBAO VIZCAYA ARGENTARIA SA EUR 1,983 FIXED 14/01/2027 NO SR NO PREFERRET BANCO BILBAO VIZCAYA ARGENTARIA SA EUR 1,983 FIXED 14/01/2027 NO SR NO PREFERRET BANCO BILBAO VIZCAYA ARGENTARIA SA EUR 1,983 FIXED 14/01/2027 NO SR NO PREFERRET BANCO BILBAO VIZCAYA ARGENTARIA SA EUR 1,983 FIXED 14/01/2027 NO SR NO PREFERRET BANCO BILBAO VIZCAYA ARGENTARIA SA EUR 1,983 FIXED 14/01/2027 NO SR NO PREFERRET BANCO BILBAO VIZCAYA ARGENTARIA SA EUR 1,983 FIXED 18/02/2025 NO SR NO PREFERRET BANCO BILBAO VIZCAYA ARGENTARIA SA EUR 1,983 FIXED 18/02/2025 NO SR NO PREFERRET BANCO BILBAO VIZCAYA ARGENTARIA SA EUR 1,983 FIXED 18/02/2025 NO SR NO PREFERRET BANCO BILBAO VIZCAYA ARGENTARIA SA EUR 1,482 FIXTO FLOATER 13/01/2031 YES SR NO PREFERRET BANCO BILBAO VIZCAYA ARGENTARIA SA EUR 1,482 FIXTO FLOATER 13/01/2031 YES SR NO PREFERRET BANCO BILBAO VIZCAYA ARGENTARIA SA EUR 1,5366 FIXTO CMS 18/06/2034 YES SR NO PREFERRET BANCO	,	EUR				YES	TIER 2
AROUNDTOWN SA EUR 19.863 CMS/CMT PERPETUAL YES OTHER CLAUSES AROUNDTOWN SA EUR 950 FIX TO CMS PERPETUAL YES OTHER CLAUSES AROUNDTOWN SA EUR 1.482 FIX TO CMS 02/05/2049 YES THER: ASR NEDERLAND NV EUR 6.105 FIX TO CMS 29/05/2045 YES THER: ASR NEDERLAND NV EUR 6.105 FIX TO CMS 29/05/2045 YES THER: ASR NEDERLAND NV EUR 4.424 FIX TO CMS PERPETUAL YES THER AT&T INC EUR 2.981 FIX TO CMS PERPETUAL YES OTHER CLAUSES AT NETHER LANDS BV EUR 4.23 CMS/CMT PERPETUAL YES OTHER CLAUSES AT HORA HOLDING LTD EUR 6.961 FIXED 10/09/2034 YES THER: ANVA PLC EUR 11.337 FIX TO FLOATER 04/12/2045 YES THER: AXA SA EUR 55.101 FIX TO CMS PERPETUAL YES OTHER CLAUSES AXA SA EUR 55.101 FIX TO FLOATER 06/07/2047 YES THER: AXA SA EUR 26.169 FIX TO FLOATER 06/07/2047 YES THER: AXA SA EUR 38.166 FIX TO FLOATER 28/05/2049 YES THER: AXA SA EUR 38.166 FIX TO FLOATER 28/05/2049 YES THER: AXA SA EUR 39.999 FIXED 10/02/2027 NO THE CLAUSES BANCO BILBAO VIZCAYA ARGENTARIA SA EUR 19.83 FIXED 10/02/2027 NO SR NO PREFERENCE BANCO BILBAO VIZCAYA ARGENTARIA SA EUR 19.83 FIXED 14/01/2027 NO SR NO PREFERENCE BANCO BILBAO VIZCAYA ARGENTARIA SA EUR 19.83 FIXED 14/01/2027 NO SR NO PREFERENCE BANCO BILBAO VIZCAYA ARGENTARIA SA EUR 19.83 FIXED 14/01/2027 NO SR NO PREFERENCE BANCO BILBAO VIZCAYA ARGENTARIA SA EUR 19.83 FIXED 14/01/2027 NO SR NO PREFERENCE BANCO BILBAO VIZCAYA ARGENTARIA SA EUR 19.83 FIXED 14/01/2027 NO SR NO PREFERENCE BANCO BILBAO VIZCAYA ARGENTARIA SA EUR 19.85 FIX TO CMS 15/09/2033 YES THER: BANCO BILBAO VIZCAYA ARGENTARIA SA EUR 19.85 FIX TO CMS 15/09/2033 YES SR NO PREFERRE BANCO BPM SPA EUR 19.123 FIX TO FLOATER 14/01/2029 YES SR NO PREFERRE BANCO BPM SPA EUR 19.123 FIX TO FLOATER 14/01/2029 YES SR NO PREFERRE BANCO BPM SPA EUR 19.123 FIX TO FLOATER 14/01/2029 YES SR NO PREFERRE BANCO BPM SPA EUR 19.123 FIX TO FLOATER 14/06/2028 YES SR NO PREFERRE BANCO BPM SPA EUR 19.123 FIX TO FLOATER 14/06/2028 YES SR NO PREFERRE BANCO BPM SPA EUR 19.123 FIX TO FLOATER 14/06/2028 YES SR NO PREFERRE BANCO BPM SPA EUR 19.123 FIX TO FLOATER 14/06/2028 YES SR NO							
AROUNDTOWN SA EUR 950 FIX TO CMS PERPETUAL YES OTHER CLAUSES ASR NEDERLAND NV EUR 1.482 FIX TO CMS 02/05/2049 YES TIER: ASR NEDERLAND NV EUR 6,105 FIX TO CMS 29/09/2045 YES TIER: ASR NEDERLAND NV EUR 4.424 FIX TO CMS PERPETUAL YES TIER: ASR NEDERLAND NV EUR 4.424 FIX TO CMS PERPETUAL YES TIER: ASR NEDERLAND NV EUR 2,981 FIX TO CMS PERPETUAL YES TIER: ATENTINC EUR 2,981 FIX TO CMS PERPETUAL YES OTHER CLAUSES ATTENETHERLANDS BV EUR 4.23 CMS/CMT PERPETUAL YES OTHER CLAUSES ATTENETHERLANDS BV EUR 6,961 FIX ED 10/09/2034 YES TIER: AVAL SA THORA HOLDING LTD EUR 6,961 FIX ED 10/09/2034 YES TIER: AVAL SA EUR 11,337 FIX TO FLOATER 04/12/045 YES TIER: AXA SA EUR 55,101 FIX TO CMS PERPETUAL YES TIER: AXA SA EUR 55,101 FIX TO CMS PERPETUAL YES TIER: AXA SA EUR 38,166 FIX TO FLOATER 05/07/2047 YES TIER: BANCO BILBAO VIZCAYA ARGENTARIA SA EUR 39,999 FIXED 10/02/2027 NO TIER: BANCO BILBAO VIZCAYA ARGENTARIA SA EUR 1,983 FIXED 10/02/2027 NO SR NO PREFERRET BANCO BILBAO VIZCAYA ARGENTARIA SA EUR 1,983 FIXED 14/01/2027 NO SR NO PREFERRET BANCO BILBAO VIZCAYA ARGENTARIA SA EUR 1,983 FIX TO CMS 08/02/2036 YES TIER: BANCO BILBAO VIZCAYA ARGENTARIA SA EUR 1,985 FIX TO CMS 08/02/2036 YES TIER: BANCO BILBAO VIZCAYA ARGENTARIA SA EUR 1,985 FIX TO CMS 08/02/2036 YES TIER: BANCO BILBAO VIZCAYA ARGENTARIA SA EUR 1,985 FIX TO CMS 08/02/2036 YES SR NO PREFERRET BANCO BILBAO VIZCAYA ARGENTARIA SA EUR 1,985 FIX TO CMS 08/02/2036 YES SR NO PREFERRET BANCO BILBAO VIZCAYA ARGENTARIA SA EUR 1,985 FIX TO CMS 18/02/2029 YES SR NO PREFERRET BANCO BILBAO VIZCAYA ARGENTARIA SA EUR 1,985 FIX TO CMS 18/02/2029 YES SR NO PREFERRET BANCO BILBAO VIZCAYA ARGENTARIA SA EUR 1,985 FIX TO CMS 18/02/2029 YES SR NO PREFERRET BANCO BILBAO VIZCAYA ARGENTARIA SA EUR 1,985 FIX TO FLOATER 13/01/2031 YES SR NO PREFERRET BANCO BPM SPA EUR 1,986 FIX TO CMS 18/02/2025 NO SR NO PREFERRET BANCO BPM SPA EUR 1,986 FIX TO CMS 18/02/2025 YES SR NO PREFERRET BANCO BPM SPA EUR 1,986 FIX TO FLOATER 12/01/2030 YES SR NO PREFERRET BANCO BPM SPA EUR 2,496 FIX TO FLOATER 12/01/2030 YE					+		
ASR NEDERLAND NV EUR 1,482 FIX TO CMS 02/05/2049 YES TIER: ASR NEDERLAND NV EUR 6,105 FIX TO CMS 29/09/2045 YES TIER: ASR NEDERLAND NV EUR 4,424 FIX TO CMS PERPETUAL YES TIER: ASR NEDERLAND NV EUR 2,981 FIX TO CMS PERPETUAL YES OTHER CLAUSES' ATF NETHERLANDS BV EUR 4.23 CM5/CMT PERPETUAL YES OTHER CLAUSES' ATF NETHERLAND SBV EUR 6,961 FIXED 10/09/2034 YES TIER: AVIVA PLC EUR 11,337 FIX TO FLOATER 04/12/2045 YES TIER: AVIVA PLC EUR 5,5101 FIX TO CMS PERPETUAL YES OTHER CLAUSES' AXA SA EUR 55,101 FIX TO CMS PERPETUAL YES TIER: AXA SA EUR 55,101 FIX TO CMS PERPETUAL YES TIER: AXA SA EUR 26,169 FIX TO CMS PERPETUAL YES TIER: AXA SA EUR 38,166 FIX TO FLOATER 06/07/2047 YES TIER: BANCO BILBAO VIZCAYA ARGENTARIA SA EUR 39,999 FIXED 10/02/2027 NO TIER: BANCO BILBAO VIZCAYA ARGENTARIA SA EUR 9,982 FIX TO CMS 08/02/2036 YES TIER: BANCO BILBAO VIZCAYA ARGENTARIA SA EUR 9,982 FIX TO CMS 15/09/2033 YES TIER: BANCO BILBAO VIZCAYA ARGENTARIA SA EUR 9,982 FIX TO CMS 15/09/2033 YES TIER: BANCO BILBAO VIZCAYA ARGENTARIA SA EUR 9,982 FIX TO CMS 15/09/2033 YES TIER: BANCO BILBAO VIZCAYA ARGENTARIA SA EUR 9,982 FIX TO CMS 15/09/2033 YES TIER: BANCO BILBAO VIZCAYA ARGENTARIA SA EUR 9,982 FIX TO CMS 15/09/2033 YES SRNO PREFERRET BANCO BILBAO VIZCAYA ARGENTARIA SA EUR 9,982 FIX TO CMS 15/09/2033 YES SRNO PREFERRET BANCO BILBAO VIZCAYA ARGENTARIA SA EUR 9,982 FIX TO CMS 15/09/2033 YES SRNO PREFERRET BANCO BILBAO VIZCAYA ARGENTARIA SA EUR 9,982 FIX TO CMS 18/06/2034 YES SRNO PREFERRET BANCO BILBAO VIZCAYA ARGENTARIA SA EUR 9,982 FIX TO FLOATER 13/01/2031 YES SRNO PREFERRET BANCO BILBAO VIZCAYA ARGENTARIA SA EUR 9,982 FIX TO FLOATER 13/01/2031 YES SRNO PREFERRET BANCO BILBAO VIZCAYA ARGENTARIA SA EUR 9,982 FIX TO FLOATER 13/01/2031 YES SRNO PREFERRET BANCO BIMBAO VIZCAYA ARGENTARIA SA EUR 9,982 FIX TO FLOATER 14/01/2029 YES SRNO PREFERRET BANCO BIMBAO VIZCAYA ARGENTARIA SA EUR 9,981 FIX TO FLOATER 14/01/2029 YES SRNO PREFERRET BANCO BIMBAO VIZCAYA ARGENTARIA SA EUR 9,981 FIX TO FLOATER 14/01/2029 YES SRNO PREFERRET BANCO BIMBAO VIZCAYA A							
ASR NEDERLAND NV EUR 6,105 FIX TO CMS 29/09/2045 YES TIER: ASR NEDERLAND NV EUR 4,424 FIX TO CMS PERPETUAL YES TIER ASR NEDERLAND NV EUR 2,981 FIX TO CMS PERPETUAL YES OTHER CLAUSE: ATRI TINC EUR 2,981 FIX TO CMS PERPETUAL YES OTHER CLAUSE: ATRI NETHERLANDS BV EUR 423 CM5/CMT PERPETUAL YES OTHER CLAUSE: ATHORA HOLDING LTD EUR 6,961 FIXED 10/09/2034 YES TIER: AVIVA PLC EUR 11,337 FIX TO FLOATER 04/12/2045 YES TIER: AXA SA EUR 55,101 FIX TO CMS PERPETUAL YES TIER: AXA SA EUR 26,169 FIX TO FLOATER 06/07/2047 YES TIER: AXA SA EUR 38,166 FIX TO FLOATER 06/07/2047 YES TIER: BANCO BILBAO VIZCAYA ARGENTARIA SA EUR 39,999 FIXED 10/02/2027 NO TIER: BANCO BILBAO VIZCAYA ARGENTARIA SA EUR 1,983 FIXED 14/01/2027 NO SR NO PREFERRET BANCO BILBAO VIZCAYA ARGENTARIA SA EUR 9,982 FIX TO CMS 08/02/2036 YES TIER: BANCO BILBAO VIZCAYA ARGENTARIA SA EUR 9,982 FIX TO CMS 08/02/2036 YES TIER: BANCO BILBAO VIZCAYA ARGENTARIA SA EUR 9,982 FIX TO CMS 15/09/2033 YES TIER: BANCO BILBAO VIZCAYA ARGENTARIA SA EUR 1,482 FIX TO FLOATER 13/01/2031 YES SR NO PREFERRET BANCO BILBAO VIZCAYA ARGENTARIA SA EUR 1,482 FIX TO FLOATER 13/01/2021 YES SR NO PREFERRET BANCO BILBAO VIZCAYA ARGENTARIA SA EUR 1,482 FIX TO FLOATER 13/01/2021 YES SR NO PREFERRET BANCO BILBAO VIZCAYA ARGENTARIA SA EUR 1,482 FIX TO FLOATER 13/01/2031 YES SR NO PREFERRET BANCO BILBAO VIZCAYA ARGENTARIA SA EUR 1,482 FIX TO FLOATER 13/01/2031 YES SR NO PREFERRET BANCO BIMBAO VIZCAYA ARGENTARIA SA EUR 1,482 FIX TO FLOATER 13/01/2031 YES SR NO PREFERRET BANCO BIMBAO VIZCAYA ARGENTARIA SA EUR 1,482 FIX TO FLOATER 14/01/2029 YES SR NO PREFERRET BANCO BIMBAO VIZCAYA ARGENTARIA SA EUR 1,536 FIX TO CMS 18/06/2034 YES SR NO PREFERRET BANCO BIMBAO VIZCAYA ARGENTARIA SA EUR 1,536 FIX TO CMS 18/06/2034 YES SR NO PREFERRET BANCO BIMBAO VIZCAYA ARGENTARIA SA EUR 1,536 FIX TO CMS 18/06/2034 YES SR NO PREFERRET BANCO BIMBAO VIZCAYA ARGENTARIA SA EUR 1,536 FIX TO CMS 18/06/2034 YES SR NO PREFERRET BANCO BIMBAO VIZCAYA ARGENTARIA SA EUR 1,536 FIX TO CMS 18/06/2034 YES SR NO PREFERRET BANCO BIMBAO VI					+		
ASR NEDERLAND NV EUR 4,424 FIX TO CMS PERPETUAL YES TIER AT&TINC EUR 2,981 FIX TO CMS PERPETUAL YES OTHER CLAUSES ATF NETHERLANDS BV EUR 4.23 CMS/CMT PERPETUAL YES OTHER CLAUSES ATF NETHERLANDS BV EUR 6,961 FIXED 10/09/2034 YES TIER: ATHORA HOLDING LTD EUR 6,961 FIXED 10/09/2034 YES TIER: AVA SA EUR 13,337 FIX TO FLOATER 04/12/2045 YES TIER: AXA SA EUR 55,101 FIX TO CMS PERPETUAL YES TIER: AXA SA EUR 55,101 FIX TO CMS PERPETUAL YES TIER: AXA SA EUR 26,169 FIX TO FLOATER 06/07/2047 YES TIER: AXA SA EUR 38,166 FIX TO FLOATER 28/05/2049 YES TIER: AXA SA EUR 38,166 FIX TO FLOATER 28/05/2049 YES TIER: AXA SA EUR 39,999 FIXED 10/02/2027 NO TIER: BANCO BILBAO VIZCAYA ARGENTARIA SA EUR 1,983 FIXED 14/01/2027 NO SR NO PREFERRET BANCO BILBAO VIZCAYA ARGENTARIA SA EUR 9,982 FIX TO CMS 08/02/2036 YES TIER: BANCO BILBAO VIZCAYA ARGENTARIA SA EUR 4,925 FIX TO CMS 15/09/2033 YES TIER: BANCO BILBAO VIZCAYA ARGENTARIA SA EUR 4,925 FIX TO CMS 15/09/2033 YES TIER: BANCO BILBAO VIZCAYA ARGENTARIA SA EUR 1,482 FIX TO FLOATER 13/01/2021 YES SR NO PREFERRET BANCO BILBAO VIZCAYA ARGENTARIA SA EUR 1,482 FIX TO FLOATER 13/01/2021 YES SR NO PREFERRET BANCO BILBAO VIZCAYA ARGENTARIA SA EUR 1,482 FIX TO FLOATER 13/01/2031 YES SR NO PREFERRET BANCO BILBAO VIZCAYA ARGENTARIA SA EUR 1,482 FIX TO FLOATER 14/01/2029 YES SR NO PREFERRET BANCO BILBAO VIZCAYA ARGENTARIA SA EUR 1,492 FIX TO FLOATER 14/01/2029 YES SR NO PREFERRET BANCO BILBAO VIZCAYA ARGENTARIA SA EUR 1,492 FIX TO FLOATER 14/01/2029 YES SR NO PREFERRET BANCO BILBAO VIZCAYA ARGENTARIA SA EUR 1,492 FIX TO FLOATER 14/01/2029 YES SR NO PREFERRET BANCO BPM SPA EUR 1,001 FIXED 18/02/2025 NO SR NO PREFERRET BANCO BPM SPA EUR 1,001 FIXED 18/02/2028 YES SR NO PREFERRET BANCO BPM SPA EUR 1,001 FIXED 18/02/2028 YES SR NO PREFERRET BANCO BPM SPA EUR 1,001 FIXED 14/06/2028 YES SR NO PREFERRET BANCO BPM SPA EUR 1,981 FIX TO FLOATER 1/06/2028 YES SR NO PREFERRET BANCO BPM SPA EUR 1,981 FIX TO FLOATER 1/06/2028 YES SR NO PREFERRET BANCO BPM SPA EUR 2,2450 FIX TO FLOATER 1/06/2028 YES SR NO PREFERRE							
AT&T INC EUR 2,981 FIX TO CMS PERPETUAL YES OTHER CLAUSES ATF NETHERLANDS BV EUR 4,23 CMS/CMT PERPETUAL YES OTHER CLAUSES ATHORA HOLDINGLTD EUR 6,961 FIXED 10/09/2034 YES TIER: AXVASA EUR 11,337 FIX TO FLOATER 04/12/2045 YES TIER: AXASA EUR 55,101 FIX TO CMS PERPETUAL YES TIER: AXASA EUR 26,169 FIX TO CMS PERPETUAL YES TIER: AXASA EUR 26,169 FIX TO CMS PERPETUAL YES TIER: AXASA EUR 38,166 FIX TO FLOATER 06/07/2047 YES TIER: AXASA EUR 39,999 FIXED 10/02/2027 NO SR NO FIERER BANCO BILBAO VIZCAYA ARGENTARIA SA EUR 1,983 FIX TO CMS 08/02/2036 YES TIER: BANCO BILBAO VIZCAYA ARGENTARIA SA EUR 4,925							
ATF NETHERLANDS BV EUR 423 CMS/CMT PERPETUAL YES OTHER CLAUSES ATHORA HOLDING LTD EUR 6,961 FIXED 10/09/2034 YES TIER: AVIVA PLC EUR 11,337 FIX TO FLOATER 04/12/2045 YES TIER: AXA SA EUR 55,101 FIX TO CMS PERPETUAL YES TIER: AXA SA EUR 26,169 FIX TO FLOATER 06/07/2047 YES TIER: AXA SA EUR 26,169 FIX TO FLOATER 06/07/2047 YES TIER: AXA SA EUR 28,166 FIX TO FLOATER 06/07/2047 YES TIER: AXA SA EUR 38,166 FIX TO FLOATER 28/05/2049 YES TIER: BANCO BILBAO VIZCAYA ARGENTARIA SA EUR 1,983 FIXED 10/02/2027 NO SR NO PREFERREI BANCO BILBAO VIZCAYA ARGENTARIA SA EUR 9,982 FIX TO CMS 08/02/2036 YES TIER: BANCO BILBAO VIZCAYA ARGENTARIA SA EUR 4,925 FIX TO CMS 15/09/2033 YES TIER: BANCO BILBAO VIZCAYA ARGENTARIA SA EUR 1,482 FIX TO FLOATER 13/01/2031 YES SR NO PREFERREI BANCO BILBAO VIZCAYA ARGENTARIA SA EUR 11,482 FIX TO FLOATER 13/01/2031 YES SR NO PREFERREI BANCO BILBAO VIZCAYA ARGENTARIA SA EUR 11,482 FIX TO FLOATER 13/01/2029 YES SR NO PREFERREI BANCO BILBAO VIZCAYA ARGENTARIA SA EUR 1,5366 FIX TO FLOATER 14/01/2029 YES SR NO PREFERREI BANCO BPM SPA EUR 1,001 FIXED 18/02/2025 NO SR NO PREFERREI BANCO BPM SPA EUR 1,913 FIX TO CMS 19/01/2032 YES SR NO PREFERREI BANCO BPM SPA EUR 9,94 FIX TO CMS 19/01/2032 YES SR NO PREFERREI BANCO BPM SPA EUR 9,94 FIX TO CMS 19/01/2032 YES SR NO PREFERREI BANCO BPM SPA EUR 9,94 FIX TO CMS 19/01/2032 YES SR NO PREFERREI BANCO BPM SPA EUR 9,94 FIX TO CMS 19/01/2032 YES SR NO PREFERREI BANCO BPM SPA EUR 9,94 FIX TO CMS 19/01/2032 YES SR NO PREFERREI BANCO BPM SPA EUR 9,94 FIX TO FLOATER 11/01/2030 YES SR NO PREFERREI BANCO BPM SPA EUR 9,94 FIX TO FLOATER 11/01/2030 YES SR NO PREFERREI BANCO BPM SPA EUR 9,94 FIX TO FLOATER 11/01/2030 YES SR NO PREFERREI BANCO BPM SPA EUR 9,94 FIX TO FLOATER 11/01/2030 YES SR NO PREFERREI BANCO BPM SPA EUR 9,94 FIX TO FLOATER 11/01/2030 YES SR NO PREFERREI BANCO BPM SPA EUR 9,94 FIX TO FLOATER 11/01/2030 YES SR NO PREFERREI BANCO COMERCIAL PORTUGUES SA EUR 7,614 FIX TO CMS 15/05/2032 YES TIER:							
ATHORA HOLDING LTD							
AVIVA PLC EUR 11,337 FIX TO FLOATER 04/12/2045 YES TIER: AXA SA EUR 55,101 FIX TO CMS PERPETUAL YES TIER: AXA SA EUR 26,169 FIX TO FLOATER 06/07/2047 YES TIER: AXA SA EUR 38,166 FIX TO FLOATER 28/05/2049 YES TIER: BANCO BILBAO VIZCAYA ARGENTARIA SA EUR 39,999 FIXED 10/02/2027 NO SR NO PREFERREL BANCO BILBAO VIZCAYA ARGENTARIA SA EUR 1,983 FIXED 14/01/2027 NO SR NO PREFERREL BANCO BILBAO VIZCAYA ARGENTARIA SA EUR 9,982 FIX TO CMS 08/02/2036 YES TIER: BANCO BILBAO VIZCAYA ARGENTARIA SA EUR 1,482 FIX TO CMS BANCO BILBAO VIZCAYA ARGENTARIA SA EUR BANCO BILBAO VIZCAYA ARGENTARIA SA EUR 1,482 FIX TO FLOATER 13/01/2031 YES SR NO PREFERREL BANCO BILBAO VIZCAYA ARGENTARIA SA EUR 1,482 FIX TO FLOATER 13/01/2031 YES SR NO PREFERREL BANCO BPM SPA EUR 1,001 FIXED 18/02/2025 NO SR NO PREFERREL BANCO BPM SPA EUR 1,001 FIX TO CMS 18/06/2034 YES TIER: TIE							
AXA SA EUR 55,101 FIX TO CMS PERPETUAL YES TIER: AXA SA EUR 26,169 FIX TO FLOATER 06/07/2047 YES TIER: AXA SA EUR 38,166 FIX TO FLOATER 28/05/2049 YES TIER: AXA SA EUR 38,166 FIX TO FLOATER 28/05/2049 YES TIER: BANCO BILBAO VIZCAYA ARGENTARIA SA EUR 1,983 FIXED 10/02/2027 NO SR NO PREFERREI BANCO BILBAO VIZCAYA ARGENTARIA SA EUR 9,982 FIX TO CMS 08/02/2036 YES TIER: BANCO BILBAO VIZCAYA ARGENTARIA SA EUR 9,982 FIX TO CMS 15/09/2033 YES TIER: BANCO BILBAO VIZCAYA ARGENTARIA SA EUR 1,482 FIX TO FLOATER 13/01/2031 YES SR NO PREFERREI BANCO BILBAO VIZCAYA ARGENTARIA SA EUR 11,482 FIX TO FLOATER 13/01/2031 YES SR NO PREFERREI BANCO BILBAO VIZCAYA ARGENTARIA SA EUR 8,525 FIX TO FLOATER 14/01/2029 YES SR NO PREFERREI BANCO BPM SPA EUR 1,001 FIXED 18/02/2025 NO SR NO PREFERREI BANCO BPM SPA EUR 5,366 FIX TO CMS 18/06/2034 YES TIER: BANCO BPM SPA EUR 19,123 FIX TO CMS 19/01/2032 YES TIER: BANCO BPM SPA EUR 994 FIX TO FLOATER 14/06/2028 YES SR NO PREFERREI BANCO BPM SPA EUR 994 FIX TO FLOATER 14/06/2028 YES SR NO PREFERREI BANCO BPM SPA EUR 994 FIX TO FLOATER 17/01/2030 YES SR NO PREFERREI BANCO BPM SPA EUR 994 FIX TO FLOATER 17/01/2030 YES SR NO PREFERREI BANCO BPM SPA EUR 994 FIX TO FLOATER 17/01/2030 YES SR NO PREFERREI BANCO BPM SPA EUR 994 FIX TO FLOATER 17/01/2030 YES SR NO PREFERREI BANCO BPM SPA EUR 994 FIX TO FLOATER 17/01/2030 YES SR NO PREFERREI BANCO BPM SPA EUR 994 FIX TO FLOATER 17/01/2030 YES SR NO PREFERREI BANCO BPM SPA EUR 994 FIX TO FLOATER 17/01/2030 YES SR NO PREFERREI BANCO BPM SPA EUR 994 FIX TO FLOATER 17/01/2030 YES SR NO PREFERREI BANCO BPM SPA EUR 994 FIX TO FLOATER 17/01/2030 YES SR NO PREFERREI BANCO BPM SPA EUR 994 FIX TO FLOATER 17/01/2030 YES SR NO PREFERREI BANCO BPM SPA EUR 994 FIX TO CMS 05/03/2033 YES TIER: BANCO BPM SPA EUR 7,614 FIX TO CMS 05/03/2033 YES TIER: BANCO COMERCIAL PORTUGUES SA EUR 7,614 FIX TO CMS 17/05/2032 YES TIER:					1 1		
AXA SA EUR 26,169 FIX TO FLOATER 06/07/2047 YES TIER: AXA SA EUR 38,166 FIX TO FLOATER 28/05/2049 YES TIER: AXA SA EUR 38,166 FIX TO FLOATER 28/05/2049 YES TIER: BANCO BILBAO VIZCAYA ARGENTARIA SA EUR 39,999 FIXED 10/02/2027 NO SR NO PREFERRET BANCO BILBAO VIZCAYA ARGENTARIA SA EUR 9,982 FIX TO CMS 08/02/2036 YES TIER: BANCO BILBAO VIZCAYA ARGENTARIA SA EUR 4,925 FIX TO CMS 15/09/2033 YES TIER: BANCO BILBAO VIZCAYA ARGENTARIA SA EUR 11,482 FIX TO FLOATER 13/01/2031 YES SR NO PREFERRET BANCO BILBAO VIZCAYA ARGENTARIA SA EUR 8,525 FIX TO FLOATER 14/01/2029 YES SR NO PREFERRET BANCO BPM SPA EUR 1,001 FIXED 18/02/2025 NO SR NO PREFERRET BANCO BPM SPA EUR 1,001 FIXED 18/06/2034 YES SR NO PREFERRET BANCO BPM SPA EUR 1,9123 FIX TO CMS 18/06/2034 YES TIER: BANCO BPM SPA EUR 1,924 FIX TO CMS 18/06/2034 YES SR NO PREFERRET BANCO BPM SPA EUR 1,925 FIX TO CMS 18/06/2034 YES SR NO PREFERRET BANCO BPM SPA EUR 1,924 FIX TO FLOATER 14/01/2032 YES SR NO PREFERRET BANCO BPM SPA EUR 1,001 FIXED 1,001 FIXED 1,001 FIXED 1,001/2032 YES SR NO PREFERRET BANCO BPM SPA EUR 1,001 FIXED 1,001 FIXED 1,001 FIXED 1,001/2032 YES SR NO PREFERRET BANCO BPM SPA EUR 1,001 FIXED 1,001 FIXED 1,001 FIXED 1,001/2032 YES SR NO PREFERRET BANCO BPM SPA EUR 4,981 FIX TO FLOATER 1,001/2030 YES SR NO PREFERRET BANCO BPM SPA EUR 4,981 FIX TO FLOATER 1,001/2030 YES SR NO PREFERRET BANCO BPM SPA EUR 4,981 FIX TO FLOATER 1,001/2032 YES SR NO PREFERRET BANCO BPM SPA EUR 4,981 FIX TO FLOATER 1,001/2032 YES SR NO PREFERRET BANCO BPM SPA EUR 4,981 FIX TO FLOATER 1,001/2032 YES SR NO PREFERRET BANCO BPM SPA EUR 4,981 FIX TO FLOATER 1,001/2030 YES SR NO PREFERRET BANCO BPM SPA EUR 4,981 FIX TO FLOATER 1,001/2030 YES SR NO PREFERRET BANCO BPM SPA EUR 4,981 FIX TO FLOATER 1,001/2030 YES SR NO PREFERRET BANCO BPM SPA EUR 4,981 FIX TO FLOATER 1,001/2032 YES SR NO PREFERRET BANCO BPM S							
AXA SA EUR 38,166 FIX TO FLOATER 28/05/2049 YES TIER: BANCO BILBAO VIZCAYA ARGENTARIA SA EUR BANCO BILBAO VIZCAYA ARGENTARIA SA EUR 1,983 FIXED 14/01/2027 NO SR NO PREFERRED BANCO BILBAO VIZCAYA ARGENTARIA SA EUR 9,982 FIX TO CMS 08/02/2036 YES TIER: BANCO BILBAO VIZCAYA ARGENTARIA SA EUR 4,925 FIX TO CMS 08/02/2036 YES TIER: BANCO BILBAO VIZCAYA ARGENTARIA SA EUR 1,482 FIX TO FLOATER 13/01/2031 YES SR NO PREFERRED BANCO BILBAO VIZCAYA ARGENTARIA SA EUR 1,1482 FIX TO FLOATER 13/01/2031 YES SR NO PREFERRED BANCO BILBAO VIZCAYA ARGENTARIA SA EUR 8,525 FIX TO FLOATER 14/01/2029 YES SR NO PREFERRED BANCO BPM SPA EUR 1,001 FIXED 18/02/2025 NO SR NO PREFERRED BANCO BPM SPA EUR 1,001 FIX TO CMS 18/06/2034 YES TIER: BANCO BPM SPA EUR 1,9123 FIX TO CMS 18/06/2034 YES TIER: BANCO BPM SPA EUR 1,012 FIX TO CMS 18/06/2034 YES TIER: BANCO BPM SPA EUR 1,013 FIX TO CMS 1,016/2032 YES SR NO PREFERRED BANCO BPM SPA EUR 1,017 FIX TO FLOATER 1,016/2028 YES SR NO PREFERRED BANCO BPM SPA EUR 4,981 FIX TO FLOATER 1,017/01/2030 YES SR NO PREFERRED BANCO BPM SPA EUR 4,981 FIX TO FLOATER 1,017/01/2030 YES SR NO PREFERRED BANCO BPM SPA EUR 4,981 FIX TO FLOATER 1,017/01/2030 YES SR NO PREFERRED BANCO BPM SPA EUR 4,981 FIX TO FLOATER 1,017/01/2030 YES SR NO PREFERRED BANCO BPM SPA EUR 4,981 FIX TO FLOATER 1,017/01/2030 YES SR NO PREFERRED BANCO COMERCIAL PORTUGUES SA EUR 7,614 FIX TO CMS 17/05/2032 YES TIER:							
BANCO BILBAO VIZCAYA ARGENTARIA SA EUR 39,999 FIXED 10/02/2027 NO TIER: BANCO BILBAO VIZCAYA ARGENTARIA SA EUR 1,983 FIXED 14/01/2027 NO SR NO PREFERRED BANCO BILBAO VIZCAYA ARGENTARIA SA EUR 9,982 FIX TO CMS 08/02/2036 YES TIER: BANCO BILBAO VIZCAYA ARGENTARIA SA EUR 4,925 FIX TO CMS 15/09/2033 YES SR NO PREFERRED BANCO BILBAO VIZCAYA ARGENTARIA SA EUR 11,482 FIX TO FLOATER 13/01/2031 YES SR NO PREFERRED BANCO BILBAO VIZCAYA ARGENTARIA SA EUR 8,525 FIX TO FLOATER 14/01/2029 YES SR NO PREFERRED BANCO BPM SPA EUR 1,001 FIXED 18/02/2025 NO SR NO PREFERRED BANCO BPM SPA EUR 5,366 FIX TO CMS 18/06/2034 YES TIER: BANCO BPM SPA EUR 19,123 FIX TO CMS 19/01/2032 YES SR NO PREFERRED BANCO BPM SPA EUR 994 FIX TO FLOATER					, .,		
BANCO BILBAO VIZCAYA ARGENTARIA SA EUR 1,983 FIXED 14/01/2027 NO SR NO PREFERED BANCO BILBAO VIZCAYA ARGENTARIA SA EUR 9,982 FIX TO CMS 08/02/2036 YES TIER: BANCO BILBAO VIZCAYA ARGENTARIA SA EUR 4,925 FIX TO CMS 15/09/2033 YES SR NO PREFERED BANCO BILBAO VIZCAYA ARGENTARIA SA EUR 11,482 FIX TO FLOATER 13/01/2031 YES SR NO PREFERRED BANCO BILBAO VIZCAYA ARGENTARIA SA EUR 8,525 FIX TO FLOATER 14/01/2029 YES SR NO PREFERRED BANCO BPMSPA EUR 1,001 FIXED 18/02/2025 NO SR NO PREFERRED BANCO BPMSPA EUR 5,366 FIX TO CMS 18/06/2034 YES TIER: BANCO BPMSPA EUR 19,123 FIX TO CMS 19/01/2032 YES SR NO PREFERRED BANCO BPM SPA EUR 9,94 FIX TO FLOATER 14/06/2028 YES SR NO PREFERRED BANCO BPM SPA EUR 4,981 FIX TO FLOATER <td< td=""><td></td><td></td><td></td><td></td><td></td><td></td><td></td></td<>							
BANCO BILBAO VIZCAYA ARGENTARIA SA EUR 9,982 FIX TO CMS 08/02/2036 YES TIER: BANCO BILBAO VIZCAYA ARGENTARIA SA EUR 4,925 FIX TO CMS 15/09/2033 YES TIER: BANCO BILBAO VIZCAYA ARGENTARIA SA EUR 11,482 FIX TO FLOATER 13/01/2031 YES SR NO PREFERREI BANCO BILBAO VIZCAYA ARGENTARIA SA EUR 8,525 FIX TO FLOATER 14/01/2029 YES SR NO PREFERREI BANCO BPMSPA EUR 1,001 FIXED 18/02/2025 NO SR NO PREFERREI BANCO BPMSPA EUR 5,366 FIX TO CMS 18/06/2034 YES TIER: BANCO BPMSPA EUR 19,123 FIX TO CMS 19/01/2032 YES SR NO PREFERREI BANCO BPMSPA EUR 994 FIX TO FLOATER 14/06/2028 YES SR NO PREFERREI BANCO BPMSPA EUR 4,981 FIX TO FLOATER 17/01/2030 YES SR NO PREFERREI BANCO BPM SPA EUR 22,450 FIX TO FLOATER 17/01/2028							
BANCO BILBAO VIZCAYA ARGENTARIA SA EUR 4,925 FIX TO CMS 15/09/2033 YES TIER: BANCO BILBAO VIZCAYA ARGENTARIA SA EUR 11,482 FIX TO FLOATER 13/01/2031 YES SR NO PREFERREI BANCO BILBAO VIZCAYA ARGENTARIA SA EUR 8,525 FIX TO FLOATER 14/01/2029 YES SR NO PREFERREI BANCO BPM SPA EUR 1,001 FIXED 18/02/2025 NO SR NO PREFERREI BANCO BPM SPA EUR 5,366 FIX TO CMS 18/06/2034 YES TIER: BANCO BPM SPA EUR 19,123 FIX TO CMS 19/01/2032 YES SR NO PREFERREI BANCO BPM SPA EUR 994 FIX TO FLOATER 14/06/2028 YES SR NO PREFERREI BANCO BPM SPA EUR 4,981 FIX TO FLOATER 17/01/2030 YES SR NO PREFERREI BANCO BPM SPA EUR 22,450 FIX TO FLOATER 17/01/2030 YES SR NO PREFERREI BANCO COMERCIAL PORTUGUES SA EUR 7,614 FIX TO CMS 05/03/2033<							
BANCO BILBAO VIZCAYA ARGENTARIA SA EUR 11,482 FIX TO FLOATER 13/01/2031 YES SR NO PREFERREI BANCO BILBAO VIZCAYA ARGENTARIA SA EUR 8,525 FIX TO FLOATER 14/01/2029 YES SR NO PREFERREI BANCO BPM SPA EUR 1,001 FIXED 18/02/2025 NO SR NO PREFERREI BANCO BPM SPA EUR 5,366 FIX TO CMS 18/06/2034 YES TIER: BANCO BPM SPA EUR 19,123 FIX TO CMS 19/01/2032 YES SR NO PREFERREI BANCO BPM SPA EUR 994 FIX TO FLOATER 14/06/2028 YES SR NO PREFERREI BANCO BPM SPA EUR 4,981 FIX TO FLOATER 17/01/2030 YES SR NO PREFERREI BANCO BPM SPA EUR 22,450 FIX TO FLOATER 17/01/2028 YES SR NO PREFERREI BANCO COMERCIAL PORTUGUES SA EUR 7,614 FIX TO CMS 05/03/2033 YES TIER: BANCO COMERCIAL PORTUGUES SA EUR 4,800 FIX TO CMS 17/05/2032							
BANCO BILBAO VIZCAYA ARGENTARIA SA EUR 8,525 FIX TO FLOATER 14/01/2029 YES SR NO PREFERED BANCO BPM SPA EUR 1,001 FIXED 18/02/2025 NO SR NO PREFERED BANCO BPM SPA EUR 5,366 FIX TO CMS 18/06/2034 YES TIER: BANCO BPM SPA EUR 19,123 FIX TO CMS 19/01/2032 YES TIER: BANCO BPM SPA EUR 994 FIX TO FLOATER 14/06/2028 YES SR NO PREFERRED BANCO BPM SPA EUR 4,981 FIX TO FLOATER 17/01/2030 YES SR NO PREFERRED BANCO BPM SPA EUR 22,450 FIX TO FLOATER 17/01/2030 YES SR NO PREFERRED BANCO BPM SPA EUR 22,450 FIX TO FLOATER 21/01/2028 YES SR NO PREFERRED BANCO COMERCIAL PORTUGUES SA EUR 7,614 FIX TO CMS 05/03/2033 YES TIER: BANCO COMERCIAL PORTUGUES SA EUR 4,800 FIX TO CMS 17/05/2032 YES T							TIER 2
BANCO BPM SPA EUR 1,001 FIXED 18/02/2025 NO SR NO PREFEREI BANCO BPM SPA EUR 5,366 FIX TO CMS 18/06/2034 YES TIER: BANCO BPM SPA EUR 19,123 FIX TO CMS 19/01/2032 YES TIER: BANCO BPM SPA EUR 994 FIX TO FLOATER 14/06/2028 YES SR NO PREFERREI BANCO BPM SPA EUR 4,981 FIX TO FLOATER 17/01/2030 YES SR NO PREFERREI BANCO BPM SPA EUR 22,450 FIX TO FLOATER 21/01/2028 YES SR NO PREFERREI BANCO COMERCIAL PORTUGUES SA EUR 7,614 FIX TO CMS 05/03/2033 YES TIER: BANCO COMERCIAL PORTUGUES SA EUR 4,800 FIX TO CMS 17/05/2032 YES TIER:			11,482		13/01/2031		SR NO PREFERRED
BANCO BPM SPA EUR 5,366 FIX TO CMS 18/06/2034 YES TIER: BANCO BPM SPA EUR 19,123 FIX TO CMS 19/01/2032 YES TIER: BANCO BPM SPA EUR 994 FIX TO FLOATER 14/06/2028 YES SR NO PREFERRED BANCO BPM SPA EUR 4,981 FIX TO FLOATER 17/01/2030 YES SR NO PREFERRED BANCO BPM SPA EUR 22,450 FIX TO FLOATER 21/01/2028 YES SR NO PREFERRED BANCO COMERCIAL PORTUGUES SA EUR 7,614 FIX TO CMS 05/03/2033 YES TIER: BANCO COMERCIAL PORTUGUES SA EUR 4,800 FIX TO CMS 17/05/2032 YES TIER:	BANCO BILBAO VIZCAYA ARGENTARIA SA		8,525			YES	SR NO PREFERRED
BANCO BPM SPA EUR 19,123 FIX TO CMS 19/01/2032 YES TIER: BANCO BPM SPA EUR 994 FIX TO FLOATER 14/06/2028 YES SR NO PREFERRED BANCO BPM SPA EUR 4,981 FIX TO FLOATER 17/01/2030 YES SR NO PREFERRED BANCO BPM SPA EUR 22,450 FIX TO FLOATER 21/01/2028 YES SR NO PREFERRED BANCO COMERCIAL PORTUGUES SA EUR 7,614 FIX TO CMS 05/03/2033 YES TIER: BANCO COMERCIAL PORTUGUES SA EUR 4,800 FIX TO CMS 17/05/2032 YES TIER:	BANCO BPM SPA	EUR	1,001	FIXED	18/02/2025		SR NO PREFERRED
BANCO BPM SPA EUR 994 FIX TO FLOATER 14/06/2028 YES SR NO PREFERED BANCO BPM SPA EUR 4,981 FIX TO FLOATER 17/01/2030 YES SR NO PREFERRED BANCO BPM SPA EUR 22,450 FIX TO FLOATER 21/01/2028 YES SR NO PREFERRED BANCO COMERCIAL PORTUGUES SA EUR 7,614 FIX TO CMS 05/03/2033 YES TIER: BANCO COMERCIAL PORTUGUES SA EUR 4,800 FIX TO CMS 17/05/2032 YES TIER:	BANCO BPM SPA		5,366	FIX TO CMS			TIER 2
BANCO BPM SPA EUR 4,981 FIX TO FLOATER 17/01/2030 YES SR NO PREFERRED BANCO BPM SPA EUR 22,450 FIX TO FLOATER 21/01/2028 YES SR NO PREFERRED BANCO COMERCIAL PORTUGUES SA EUR 7,614 FIX TO CMS 05/03/2033 YES TIER: BANCO COMERCIAL PORTUGUES SA EUR 4,800 FIX TO CMS 17/05/2032 YES TIER:	BANCO BPM SPA		19,123		19/01/2032		TIER 2
BANCO BPM SPA EUR 22,450 FIX TO FLOATER 21/01/2028 YES SR NO PREFERED BANCO COMERCIAL PORTUGUES SA EUR 7,614 FIX TO CMS 05/03/2033 YES TIER: BANCO COMERCIAL PORTUGUES SA EUR 4,800 FIX TO CMS 17/05/2032 YES TIER:	BANCO BPM SPA	EUR	994	FIX TO FLOATER	14/06/2028	YES	SR NO PREFERRED
BANCO COMERCIAL PORTUGUES SA EUR 7,614 FIX TO CMS 05/03/2033 YES TIER: BANCO COMERCIAL PORTUGUES SA EUR 4,800 FIX TO CMS 17/05/2032 YES TIER:	BANCO BPM SPA	EUR	4,981	FIX TO FLOATER	17/01/2030	YES	SR NO PREFERRED
BANCO COMERCIAL PORTUGUES SA EUR 4,800 FIX TO CMS 17/05/2032 YES TIER:	BANCO BPM SPA	EUR	22,450	FIX TO FLOATER	21/01/2028	YES	SR NO PREFERRED
	BANCO COMERCIAL PORTUGUES SA	EUR	7,614	FIX TO CMS	05/03/2033	YES	TIER 2
	BANCO COMERCIAL PORTUGUES SA	EUR	4,800	FIX TO CMS	17/05/2032	YES	TIER 2
	BANCO COMERCIAL PORTUGUES SA	EUR		FIX TO CMS	27/03/2030		TIER 2

Amounts in €k	<u>-</u>			r	Г	
		Carrying amount			Early	Level of
Issuer	Currency	31/12/24	Interest rate	Maturity	repayment	subordination
BANCO DE CREDITO SOCIAL COOP	EUR	8,985	FIX TO CMS	27/11/2031	YES	TIER 2
BANCO DE SABADELL SA	EUR	4,609	FIXED	06/05/2026	NO	TIER 2
BANCO DE SABADELL SA	EUR	1,001	FIXED	27/03/2025	NO	SR NO PREFERRED
BANCO DE SABADELL SA	EUR	22,117	FIX TO CMS	07/02/2029	YES	SR NO PREFERRED
BANCO DE SABADELL SA	EUR	32,008	FIX TO CMS	08/09/2026	YES	SR NO PREFERRED
BANCO DE SABADELL SA	EUR	9,398	FIX TO CMS	16/06/2028	YES	SR NO PREFERRED
BANCO DE SABADELL SA	EUR	22,589	FIX TO CMS	17/01/2030	YES	TIER 2
BANCO DE SABADELL SA	EUR	8,935	FIX TO CMS	27/06/2034	YES	TIER 2
BANCO SANTANDER SA	EUR	27,478	FIXED	04/04/2026	NO	TIER 2
BANCO SANTANDER SA	EUR	1,338	FIXED	04/04/2020	NO NO	SR NO PREFERRED
BANCO SANTANDER SA	EUR	4,979	FIXED	05/01/2026	NO NO	SR NO PREFERRED
BANCO SANTANDER SA	EUR		FIXED		NO NO	TIER 2
		18,474		08/02/2028	-	
BANCO SANTANDER SA	EUR	5,002	FIXED	17/01/2025	NO NO	SR NO PREFERRED
BANCO SANTANDER SA	EUR	42,038	FIXED	18/03/2025	NO	TIER 2
BANCO SANTANDER SA	EUR	7,693	FIXED	23/06/2027	NO.	SR NO PREFERRED
BANCO SANTANDER SA	EUR	9,179	FIX TO CMS	22/04/2034	YES	TIER 2
BANCO SANTANDER SA	EUR	9,994	FIX TO CMS	23/08/2033	YES	TIER 2
BANCO SANTANDER SA	EUR	3,559	FIX TO CMS	PERPETUAL	YES	TIER1
BANK OF IRELAND GROUP PLC	EUR	4,167	FIX TO CMS	11/08/2031	YES	TIER 2
BANK OF IRELAND GROUP PLC	EUR	500	FIX TO CMS	PERPETUAL	YES	TIER1
BANK POLSKA KASA OPIEKI SA	EUR	1,994	FIX TO FLOATER	24/09/2030	YES	SR NO PREFERRED
BANKINTER SA	EUR	4,964	FIX TO CMS	13/09/2031	YES	SR NO PREFERRED
BANKINTER SA	EUR	14,458	FIX TO CMS	25/06/2034	YES	TIER 2
BANQUE FEDERATIVE DU CREDIT MUTUEL	EUR	1,779	CMS/CMT	PERPETUAL	YES	TIER1
BANQUE FEDERATIVE DU CREDIT MUTUEL	EUR	18,498	FIXED	06/11/2029	NO	SR NO PREFERRED
BANQUE FEDERATIVE DU CREDIT MUTUEL	EUR	18,960	FIXED	11/01/2034	NO	TIER 2
BANQUE FEDERATIVE DU CREDIT MUTUEL	EUR	14,990	FIXED	11/09/2025	NO	TIER 2
BANQUE FEDERATIVE DU CREDIT MUTUEL	EUR	3,780	FIXED	15/03/2029	NO	SR NO PREFERRED
BANQUE FEDERATIVE DU CREDIT MUTUEL	EUR	9,139	FIXED	19/01/2032	NO	SR NO PREFERRED
BANQUE FEDERATIVE DU CREDIT MUTUEL	EUR	4,538	FIXED	21/02/2031	NO	SR NO PREFERRED
BANQUE FEDERATIVE DU CREDIT MUTUEL	EUR	3,992	FIXED	26/01/2028	NO	SR NO PREFERRED
BAWAG GROUP AG	EUR	2,461	FIX TO CMS	23/09/2030	YES	TIER 2
BAWAG GROUP AG	EUR	5,980	FIX TO CMS	24/02/2034	YES	TIER 2
BELFIUS BANK SA	EUR	40,022	FIXED	11/05/2026	NO	TIER 2
BELFIUS BANK SA	EUR	10,032	FIX TO CMS	11/06/2035	YES	TIER 2
BELFIUS BANK SA	EUR	6,473	FIX TO CMS	19/04/2033	YES	TIER 2
BELFIUS BANK SA	EUR	2,305	FIX TO CMS	PERPETUAL	YES	TIER1
	_		FIX TO FLOATER	+		
BNP PARIBAS CARDIF SA	EUR EUR	92,566		PERPETUAL	YES NO	TIER 2
BNP PARIBAS SA		4,006	FIXED	01/10/2026		SR NO PREFERRED
BNP PARIBAS SA	EUR	9,558	FIXED	04/09/2026	NO NO	
BNP PARIBAS SA	EUR	11,245	FIXED	07/04/2032	NO NO	SR NO PREFERRED
BNP PARIBAS SA	EUR	14,893	FIXED	11/01/2027	NO NO	TIER 2
BNP PARIBAS SA	EUR	4,000	FIXED	13/02/2034	NO	SR NO PREFERRED
BNP PARIBAS SA	EUR	1,998	FIXED	17/02/2025	NO	TIER 2
BNP PARIBAS SA	EUR	35,000	FIXED	17/11/2041	YES	SR NO PREFERRED
BNP PARIBAS SA	EUR	5,996	FIXED	27/01/2026	NO	TIER 2
BNP PARIBAS SA	EUR	4,535	FIX TO CMS	31/03/2032	YES	TIER 2
BNP PARIBAS SA	EUR	18,249	FIX TO FLOATER	01/09/2028	YES	SR NO PREFERRED
BNP PARIBAS SA	EUR	201	FIX TO FLOATER	10/01/2032	YES	SR NO PREFERRED
BNP PARIBAS SA	EUR	7,011	FIX TO FLOATER	11/07/2030	YES	SR NO PREFERRED
BNP PARIBAS SA	EUR	10,367	FIX TO FLOATER	13/01/2029	YES	SR NO PREFERRED
BP CAPITAL MARKETS PLC	EUR	3,505	FIX TO CMS	PERPETUAL	YES	OTHER CLAUSES
BPCE SA	EUR	15,772	FIXED	13/07/2028	NO	SR NO PREFERRED
BPCESA	EUR	14,309	FIXED	14/01/2032	NO	SR NO PREFERRED
BPCE SA	EUR	10,302	FIX TO CMS	25/01/2035	YES	TIER 2
BPCE SA	EUR	7,990	FIX TO CMS	26/02/2036	YES	TIER 2
DI CLUM	LUIN	7,990	I IV IO CIAD	20/02/2030	LILJ	IILN 2

Amounts in €k

5

Amounts in €k						
Issuer	Currency	Carrying amount 31/12/23	Interest rate	Maturity	Early repayment	Level of subordination
BPCE SA	EUR EUR	7,933	FIX TO FLOATER FIX TO FLOATER	02/03/2029	YES YES	SR NO PREFERRED
BPCE SA BPCE SA	EUR	14,939		02/03/2030	YES	SR NO PREFERRED SR NO PREFERRED
BPCE SA		10,922	FIX TO FLOATER		YES	
	EUR	5,014	FIX TO FLOATER	15/09/2027		SR NO PREFERRED
BPER BANCA	EUR	9,000	FIX TO CMS	20/01/2033	YES	TIER 2
BPER BANCA	EUR	21,980	FIX TO FLOATER	01/02/2028	YES	SR NO PREFERRED
BPER BANCA	EUR	22,945	FIX TO FLOATER	11/09/2029	YES	SR NO PREFERRED
BRITISH TELECOMMUNICATIONS PLC	EUR	19,354	FIX TO CMS	18/08/2080	YES	OTHER CLAUSES
CAIXABANK SA	EUR	986	FIXED	12/11/2026	NO	SR NO PREFERRED
CAIXABANK SA	EUR	14,474	FIX TO CMS	17/04/2030	YES	TIER 2
CAIXABANK SA	EUR	18,646	FIX TO CMS	23/02/2033	YES	TIER 2
CAIXABANK SA	EUR	12,173	FIX TO CMS	25/10/2033	YES	TIER 2
CAIXABANK SA	EUR	603	FIX TO CMS	PERPETUAL	YES	TIER1
CAIXABANK SA	EUR	3,976	FIX TO FLOATER	09/02/2032	YES	SR NO PREFERRED
CAIXABANK SA	EUR	9,736	FIX TO FLOATER	13/04/2026	YES	SR NO PREFERRED
CAIXABANK SA	EUR	100	FIX TO FLOATER	19/07/2029	YES	SR NO PREFERRED
CAIXABANK SA	EUR	4,989	FIX TO FLOATER	19/07/2034	YES	SR NO PREFERRED
CESKA SPORITELNA AS	EUR	2,985	FIX TO FLOATER	03/07/2031	YES	SR NO PREFERRED
CNP ASSURANCES	EUR	1,154	CMS/CMT	PERPETUAL	YES	TIER1
CNP ASSURANCES	EUR	12,443	FIXED	05/02/2029	NO	TIER 2
CNP ASSURANCES	EUR	2,707	FIX TO CMS	05/06/2045	YES	TIER 2
CNP ASSURANCES	EUR	497	FIX TO CMS	PERPETUAL	YES	TIER1
CNP ASSURANCES	EUR	29,044	FIX TO FLOATER	10/06/2047	YES	TIER 2
CNP ASSURANCES	EUR	10,167	FIX TO FLOATER	27/07/2050	YES	TIER 2
COMMERZBANK AG	EUR	68,375	FIXED	20/01/2034	NO	SR NO PREFERRED
COMMERZBANK AG	EUR	17,451	FIXED	22/01/2027	NO	SR NO PREFERRED
COMMERZBANK AG	EUR	46,539	FIXED	23/03/2026	NO	TIER 2
COMMERZBANK AG	EUR	5,188	FIXED	30/03/2027	NO	TIER 2
COMMERZBANK AG	EUR	2,990	FIX TO CMS	05/10/2033	YES	TIER 2
COMMERZBANK AG	EUR	13,046	FIX TO CMS	05/12/2030	YES	TIER 2
COMMERZBANK AG	EUR	5,456	FIX TO CMS	16/10/2034	YES	TIER 2
COMMERZBANK AG	EUR	8,154	FIX TO FLOATER	17/01/2031	YES	SR NO PREFERRED
COMMERZBANK AG	EUR	10,400	FIX TO FLOATER	18/01/2030	YES	SR NO PREFERRED
COMMERZBANK AG	EUR	9,751	FIX TO FLOATER	21/03/2028	YES	SR NO PREFERRED
COMMERZBANK AG	EUR	100	FIX TO FLOATER	25/03/2029	YES	SR NO PREFERRED
COMMERZBANK AG	EUR	4,558	ZERO COUPON	20/11/2026	NO	SR NO PREFERRED
COOPERATIEVE RABOBANK UA	EUR	15,514	FIXED	10/01/2030	NO	SR NO PREFERRED
COOPERATIEVE RABOBANK UA	EUR	581	FIX TO CMS	PERPETUAL	YES	TIER1
COOPERATIEVE RABOBANK UA	EUR	10,152	FIX TO FLOATER	05/05/2028	YES	SR NO PREFERRED
COOPERATIEVE RABOBANK UA	EUR	8,800	FIX TO FLOATER	25/04/2029	YES	SR NO PREFERRED
CPI PROPERTY GROUP SA	EUR	1,452	FIX TO CMS	PERPETUAL	YES	OTHER CLAUSES
CREDIT AGRICOLE ASSURANCES	EUR	25,122	FIX TO CMS	27/09/2048	YES	TIER 2
CREDIT AGRICOLE ASSURANCES	EUR	9,319	FIX TO CMS	29/01/2048	YES	TIER 2
CREDIT AGRICOLE ASSURANCES	EUR	95,080	FIX TO CMS	PERPETUAL	YES	TIER 2
CREDIT AGRICOLE S.A.	EUR	25,125	FIXED	17/03/2027	NO NO	TIER 2
CREDIT AGRICOLE S.A.	EUR	4,602	FIXED	20/04/2028	NO NO	SR NO PREFERRED
CREDIT AGRICOLE S.A.	EUR		FIXED	22/04/2034	NO NO	SR NO PREFERRED
CREDIT AGRICOLE S.A.	EUR	4,971	FIXED	26/02/2036	NO NO	SR NO PREFERRED
CREDIT AGRICOLE S.A. CREDIT AGRICOLE S.A.	EUR	13,598	FIX TO FLOATER	21/09/2029	YES	SR NO PREFERRED
	EUR				YES	
CREDIT AGRICOLE S.A.		5,041	FIX TO FLOATER	22/04/2026	YES	SR NO PREFERRED
CREDIT AGRICOLE S.A.	EUR	4,939	FIX TO FLOATER	22/04/2027		SR NO PREFERRED
CREDIT AGRICOLE SA/LONDON	EUR	3,033	FIXED	05/03/2029	NO NO	SR NO PREFERRED
CREDIT AGRICOLE SA/LONDON	EUR	33,942	FIXED	20/12/2026	NO NEC	SR NO PREFERRED
CREDIT LOGEMENT SA	EUR	9,097	FIX TO CMS	15/02/2034	YES	TIER 2
CREDIT MUTUEL ARKEA	EUR	17,650	FIXED	09/02/2029	NO	TIER 2

CHEFFIX	Amounts in €k	<u>-</u>			Т	Г	<u> </u>
Separa			Carrying amount			Farly	Level of
CREDIT MUTUREL AIMERA	Issuer	Currency	1 - Total Control of the Control of	Interest rate	Maturity	,	
CREDITALURE, ANKEA							
CREDIT_SULSSEGRIULA_G							
CREDITO DENILIANO HOLDING SPA			19,011				-
CREDITOCHMILAND HOLDING SPA			1F 000		1		-
CRELANSA			-				
DANSKE BANK							
DANSKE BANK			·				-
DANSKE BANK							
DEUTSCHE BANK AG EUR 64,972 FIXED 17/02/2025 NO TIER2 DEUTSCHE BANK AG EUR 2,179 FIXED 20/01/2027 NO SRN OPREFERRED DEUTSCHE BANK AG EUR 5,500 FIXTO CMS PEPETUAL YES SIN DPREFERRED DEUTSCHE BANK AG EUR 20,447 FENTO FLOATER 17/02/2027 YES SIN DPREFERRED DEUTSCHE BANK AG EUR 22,752 FENTO FLOATER 17/02/2022 YES SIN DPREFERRED DEUTSCHE BANK AG EUR 39,5 FENTO FLOATER 17/02/2022 YES SIN DPREFERRED DEUTSCHE BANK AG EUR 30,723 ZERO COUPON 15/02/2026 NO SIN DPREFERRED DEUTSCHE BANK AG EUR 30,959 ZERO COUPON 15/01/2026 NO SIN DPREFERRED DEUTSCHE BANK AG EUR 30,059 ZERO COUPON 15/01/2029 YES SIN DPREFERRED DEUTSCHE PARDRAG EUR 20,059 ZERO COUPON 20/01/2029 NO SIN DPREFERRED					., -,		
DEUTSCHE BANK AG EUR \$1,779 FIXED 20/01/2027 NO SRNO PREFERRED DEUTSCHE BANK AG EUR \$500 FIX TO CMS PERPETUAL YES STRNO PREFERRED DEUTSCHE BANK AG EUR 20,447 FIX TO FLOATER 17/02/2032 YES SRNO PREFERRED DEUTSCHE BANK AG EUR 14,6572 FIX TO FLOATER 17/02/2032 YES SRNO PREFERRED DEUTSCHE BANK AG EUR 995 FIX TO FLOATER 17/02/2032 YES SRNO PREFERRED DEUTSCHE BANK AG EUR 30,733 ZERO COUPON 29/01/2032 NO SRNO PREFERRED DEUTSCHE BANK AG EUR 30,959 ZERO COUPON 26/11/2042 YES SRNO PREFERRED DEUTSCHE BANK AG EUR 30,800 SRNO PREFERRED DEUTSCHE BANK AG EUR 30,900 YES SRNO PREFERRED DEUTSCHE BANK AG EUR 30,900 YES SRNO PREFERRED DEUTSCHE BANK AG EUR 30,900 YES SRNO PREFERRED DEUTSCHE BANK AG							
DEUTSCHE BANK AG EUR \$520 FK TO CMS PERPETUAL YES TIERT DEUTSCHE BANK AG EUR 20.447 FIX TO FLOATER 95/95/200 YES SRNOPREFERRED DEUTSCHE BANK AG EUR 14/672 FIX TO FLOATER 17/02/2032 YES SRNOPREFERRED DEUTSCHE BANK AG EUR 22/752 FIX TO FLOATER 17/02/2032 YES SRNOPREFERRED DEUTSCHE BANK AG EUR 31/23 ZERO COUPON 18/10/2036 NO SRNOPREFERRED DEUTSCHE BANK AG EUR 33/123 ZERO COUPON 26/10/2036 NO SRNOPREFERRED DEUTSCHE BANK AG EUR 33/146 ZERO COUPON 26/10/2042 YES SRNOPREFERRED DEUTSCHE PANDRIEFBANK AG EUR 33/146 ZERO COUPON 26/10/2042 YES SRNOPREFERRED DEUTSCHE PANDRIEFBANK AG EUR 30/000 FOXED 0/90/2032 NO SRNOPREFERRED DEUTSCHE PRANDRIEFBANK AG EUR 20/000 FOXED 0/90/20/203 NO							
DEUTSCHE BANK AG EUR 20.447 FIX TO FLOATER 05/09/2030 VES SPROPREFERRED DEUTSCHE BANK AG EUR 14672 FIX TO FLOATER 17/02/2027 YES SR NO PREFERRED DEUTSCHE BANK AG EUR 22,752 FIX TO FLOATER 17/02/2032 YES SR NO PREFERRED DEUTSCHE BANK AG EUR 39,732 ZERO COUPON 15/02/206 NO SR NO PREFERRED DEUTSCHE BANK AG EUR 33,732 ZERO COUPON 26/01/2042 VES SR NO PREFERRED DEUTSCHE BANK AG EUR 20,957 ZERO COUPON 26/01/2042 VES SR NO PREFERRED DEUTSCHE BANK AG EUR 86,398 INDEXED 0/02/2033 NO SR NO PREFERRED DEUTSCHE BANK AG (LICK) EUR 80,000 FIX TO CMD 26/06/2027 YES TERS ELLECTRICITE DE PRANDEREERBAK AG EUR 2,000 CMS/CMT 28/06/2027 YES TIERS ELLE GEROLP SA, M EUR 2,000 FIX TO CMS PERPETUAL YES							
DEUTSCHE BANK AG EUR 14,672 FIX TO FLOATER 17/02/2022 VES SR NO PREFERRED DEUTSCHE BANK AG EUR 22752 FIX TO FLOATER 17/02/2022 VES SR NO PREFERRED DEUTSCHE BANK AG EUR 9975 FX TO FLOATER 17/02/2028 VES SR NO PREFERRED DEUTSCHE BANK AG EUR 33/73 ZERO COUPON 15/02/2026 NO SR NO PREFERRED DEUTSCHE BANK AG EUR 53,146 ZERO COUPON 26/11/2042 VES SR NO PREFERRED DEUTSCHE BANK AG EUR 53,146 ZERO COUPON 26/11/2042 VES SR NO PREFERRED DEUTSCHE PRANDREFEBANK AG EUR 2,008 CMYCMT 28/66/207 YES SR NO PREFERRED DEUTSCHE PRANDREFEBANK AG EUR 2,000 FIXED 0/02/2033 NO TIERZ DZ BANK AG EUR 2,000 FIXED 0/508/2032 NO TIERZ LILG GROUP SANY EUR 4,092 FIXTO CMS PERPETUAL YES OTHER CLAUSES							
DEUTSCHE BANK AG EUR \$2,252 FIX TO FLOATER 17/02/2038 VES SSRNOPREFERRED DEUTSCHE BANK AG EUR 975 FIX TO FLOATER 23/02/2028 VES SRNOPREFERRED DEUTSCHE BANK AG EUR 30,733 ZERO COUPON 26/02/2026 NO SRNOPREFERRED DEUTSCHE BANK AG EUR 53,146 ZERO COUPON 26/01/2042 VES SRNOPREFERRED DEUTSCHE BANK AG EUR 53,146 ZERO COUPON 26/01/2042 VES SRNOPREFERRED DEUTSCHE BANK AG EUR 2,008 CMS/CMT 28/06/2023 NO SRNOPREFERRED DEUTSCHE PRANDERIEBANK AG EUR 2,000 CMS/CMT 28/06/2023 NO SRNOPREFERRED DEUTSCHE PRANDERIEBANK AG EUR 2,000 CMS/CMT 28/06/2023 NO SRNOPREFERRED DEUTSCHE PRANDERIEBANK AG EUR 2,000 CMS/CMT 28/06/2033 NO TIER2 ELLE GROWP SA/NY EUR 9,920 FIXTO CMS PERPETUAL YES OTHER CLA							
DEUTSCHE BANKAG EUR 975 FIX TO FLOATER 23/02/2028 YES SRNO PREFERRED DEUTSCHE BANK AG EUR 31/23 ZERO COUPON 15/10/2006 NO SR NO PREFERRED DEUTSCHE BANKAG EUR 50.957 ZERO COUPON 26/11/2042 YES SR NO PREFERRED DEUTSCHE BANKAG EUR 53.146 ZERO COUPON 26/11/2042 YES SR NO PREFERRED DEUTSCHE PANDRRIFEBANKAG EUR 2,008 CMF/CMT 28/06/2037 YES TIER2 DZ BANKAG EUR 2,000 FIKED 05/08/2032 NO TIER2 LELCTRICITE DEFRANCE SA EUR 2,000 FIKED 05/08/2032 NO TIER2 ELLA GROUP SANN EUR 14,992 FIX TO CMS PERPETUAL YES OTHER CLAUSES ELM BY (KEUSS) LIFE) EUR 9,992 FIX TO FLOATER 29/09/2047 YES OTHER CLAUSES ENLES PA EUR 9,382 PIX TO CMS PERPETUAL YES OTHER CLAUSES							
DEUTSCHE BANK AG EUR 31,723 ZERO COUPON 15/10/2026 NO SRNO PREFERRED DEUTSCHE BANK AG EUR 20,957 ZERO COUPON 20/01/2032 NO SRNO PREFERRED DEUTSCHE BANK AG EUR 85,346 ZERO COUPON 20/01/2032 NO SRNO PREFERRED DEUTSCHE BANK AG LONDON EUR 86,538 INDEXED 01/02/2033 NO SRNO PREFERRED DEUTSCHE BANK AG LONDON EUR 2,0008 CMS/CMT 28/06/2027 YES TITEZ DEUTSCHE PFANDRIFEBANK AG EUR 2,0000 FIKED 05/08/2032 NO SRNO PREFERRED DEUTSCHE PFANDRIFEBANK AG EUR 2,0000 FIKED 05/08/2032 NO TITEZ ELECTRICITE DE FRANCESA EUR 9,0000 FIKTO CMS PERPETUAL YES OTHER CLAUSES ELLA GROUP SA/NV EUR 9,932 FIKTO CMS PERPETUAL YES OTHER CLAUSES ELMBY (SWISSLIFE) EUR 9,932 FIKTO CLAUSE PERPETUAL YES OTHER CL							
DEUTSCHE BANK AG EUR 20,957 ZERO COUPON 20/01/2032 NO SRNO PREFERRED DEUTSCHE BANK AG EUR \$3,146 ZERO COUPON 26/11/2042 YES SRNO PREFERRED DEUTSCHE BANK AG LONDON EUR 86,538 NOEXED 0/02/2033 NO SRNO PREFERRED DEUTSCHE BANK AG EUR 2,008 CMS/CMT 28/06/2027 YES SRNO PREFERRED DZ BANK AG EUR 2,000 FIXED 05/08/2032 NO TIRE 2 LECETRICITE DEFRANCE A EUR 57,202 FIX TO CMS PERPETUAL YES OTHER CLAUSES ELLA GROUP SA/NV EUR 14,992 FIX TO CMS PERPETUAL YES OTHER CLAUSES ELM BY (MELVETIA SCHWIEZ) EUR 9,982 FIX TO CMS PERPETUAL YES TIRE 2 ELM BY (MELVETIA SCHWIEZ) EUR 9,982 FIX TO CMS PERPETUAL YES TIRE 2 ELM BY (MELVETIA SCHWIEZ) EUR 9,982 FIX TO CMS PERPETUAL YES OTHER CLAUSES					-, ,		
DEUTSCHE BANK AG EUR \$3,146 ZERO COUPON 26/11/2042 YES SRNOPREFERRED DEUTSCHE RANK AGLONDON EUR 86,538 INDEXED 01/02/2033 NO SRNOPREFERRED DEUTSCHE PRANK AG EUR 2,000 CM5/CMT 28/06/2027 YES TIERED DZ BANK AG EUR 2,000 FIXED 05/08/2032 NO TIERZ ELECTRICTE DE FRANCE SA EUR 52,000 FIXED CMS PERPETUAL YES OTHER CLAUSES ELLA GROUP SA/NW EUR 14,992 FIX TO CMS PERPETUAL YES OTHER CLAUSES ELM BV (SWISS LIFE) EUR 9,992 FIX TO FLOATER PERPETUAL YES OTHER CLAUSES ENERGIAS DE PORTUGAL EUR 2,3239 FIX TO CMS PERPETUAL YES OTHER CLAUSES ENERGIAS DE PORTUGAL EUR 16,500 FIX TO CMS 23/04/2083 YES OTHER CLAUSES ENERGIAS DE PORTUGAL EUR 17,462 FIX TO CMS 23/05/2054 YES OTHER CLAUSES					-, ,		
DEUTSCHE BANK AG LONDON EUR 86,538 INDEXED 01/02/2033 NO SRNOPREFERRED DEUTSCHE PFANDBRIEFBANK AG EUR 2,008 CMX/CMT 28,06/2032 YES TIER2 ZD BANK AG EUR 2,000 FIXED 05/08/2032 NO TIER2 ELLE GROUP FANDBRIEFBANK AG EUR 57,202 FIX TO CMS PERPETUAL YES OTHER CLAUSES ELLA GROUP FAN/W EUR 14,992 FIX TO CMS PERPETUAL YES OTHER CLAUSES ELM BY (SELTIA SCHWEIZ) EUR 9,992 FIX TO FLOATER 29/09/2047 YES TIER2 ELM BY (SWISS LIFE) EUR 9,982 FIX TO FLOATER 29/09/2047 YES OTHER CLAUSES ENEGIAS DE PORTUGAL EUR 16,500 FIX TO CMS 23/04/2033 YES OTHER CLAUSES ENEGIAS DE PORTUGAL EUR 4,472 FIX TO CMS 23/05/2054 YES OTHER CLAUSES ENGEIS SA EUR 7,462 FIX TO CMS 23/06/2038 YES OTHER CLAUSES					, , -		
DEUTSCHE PFANDBRIEFBANK AG EUR 2,008 CMS/CMT 28/06/2027 YES TIER2 DZ BANK AG EUR 20,000 FIXED 05/08/2032 NO TIER2 LECTRICITE DE FRANCE SA EUR 57,202 FIX TO CMS PERPETUAL YES OTHER CLAUSES ELIA BOY (HELVETIA SCHWEIZ) EUR 9,991 FIX TO FLOATER 29/09/2047 YES TIER2 ELIA BY (SWISS LIFE) EUR 9,982 FIX TO FLOATER 29/09/2047 YES TIER2 ENES SPA EUR 9,982 FIX TO CLATER 29/09/2047 YES OTHER CLAUSES ENERGIAS DE PORTUGAL EUR 9,982 FIX TO CLATER 29/09/2054 YES OTHER CLAUSES ENERGIAS DE PORTUGAL EUR 1,472 FIX TO CMS 29/09/2054 YES OTHER CLAUSES ENGIE SA EUR 1,442 FIX TO CMS 29/09/2034 YES OTHER CLAUSES ENGES AS EUR 4,472 FIX TO CMS 29/09/2039 YES OTHER CLAUSES							
DZ BANKAG EUR 20,000 FIXED 05/08/2032 NO TIER2 ELECTRICITE DE FRANCE SA EUR 57,202 FIX TO CMS PERPETUAL YES OTHER CLAUSES ELM BY (HELVETIA SCHWEIZ) EUR 14,992 FIX TO CMS PERPETUAL YES OTHER CLAUSES ELM BY (SWISS LIFE) EUR 9,982 FIX TO FLOATER 29/09/2047 YES TIER2 ENELS PA EUR 29,892 FIX TO FLOATER PERPETUAL YES OTHER CLAUSES ENERGIAS DE PORTUGAL EUR 16,500 FIX TO CMS 23/04/2083 YES OTHER CLAUSES ENGIAS DE PORTUGAL EUR 4,472 FIX TO CMS 29/05/2054 YES OTHER CLAUSES ENGIAS DE PORTUGAL EUR 4,472 FIX TO CMS 29/05/2054 YES OTHER CLAUSES ENGIAS A EUR 17,462 FIX TO CMS PERPETUAL YES OTHER CLAUSES ENSPA EUR 12,333 FIX TO CMS PERPETUAL YES OTHER CLAUSES							
ELECTRICITE DE FRANCE SA EUR \$7,202 FIX TO CMS PERPETUAL YES OTHER CLAUSES ELIA GROUP SA/NV EUR 14,992 FIX TO CMS PERPETUAL YES OTHER CLAUSES ELM BV (HELVETIA SCHWEIZ) EUR 9,921 FIX TO FLOATER 29/09/2047 YES TIER2 ELM BV (SWSS LIFE) EUR 9,982 FIX TO FLOATER PERPETUAL YES OTHER CLAUSES ENERGIAS DE PORTUGAL EUR 16,500 FIX TO CMS 29/04/2083 YES OTHER CLAUSES ENERGIAS DE PORTUGAL EUR 17,462 FIX TO CMS 29/05/2064 YES OTHER CLAUSES ENERGIAS DE PORTUGAL EUR 1,472 FIX TO CMS 29/05/2054 YES OTHER CLAUSES ENERGIAS DE PORTUGAL EUR 4,472 FIX TO CMS 29/04/2083 YES OTHER CLAUSES ENERGIAS DE PORTUGAL EUR 4,472 FIX TO CMS PERPETUAL YES OTHER CLAUSES ENERGIAS DE PORTUGAL EUR 4,233 FIX TO CMS PERPETUAL YE					- 		
ELIA GROUP SA/NV EUR 14,992 FIX TO CMS PERPETUAL YES OTHER CLAUSES ELM BV (HELVETIA SCHWEIZ) EUR 9,921 FIX TO FLOATER 29/09/2047 YES TIER 2 ELM BV (SWISS LIFE) EUR 9,982 FIX TO FLOATER 29/09/2047 YES OTHER CLAUSES ENEL SPA EUR 23,529 FIX TO CMS PERPETUAL YES OTHER CLAUSES ENERGIAS DE PORTUGAL EUR 16,500 FIX TO CMS 23/04/2083 YES OTHER CLAUSES ENGIE SA EUR 1,7462 FIX TO CMS 29/05/2054 YES OTHER CLAUSES ENGIE SA EUR 1,7462 FIX TO CMS PERPETUAL YES OTHER CLAUSES ENGIE SA EUR 1,231 FIX TO CMS PERPETUAL YES OTHER CLAUSES ENGIE SA EUR 1,432 FIX TO CMS PERPETUAL YES OTHER CLAUSES ENGIE SA EUR 1,432 FIX TO CMS 29/05/2054 YES OTHER CLAUSES ENGI					-, , -		
ELMBV (HELVETIA SCHWEIZ) EUR 9,921 FIX TO FLOATER 29/09/2047 YES TIER2 ELMBV (SWISS LIFE) EUR 9,982 FIX TO FLOATER PERPETUAL YES TIER2 ENEL SPA EUR 23,529 FIX TO CMS PERPETUAL YES OTHER CLAUSES ENERGIAS DE PORTUGAL EUR 16,500 FIX TO CMS 29/05/2054 YES OTHER CLAUSES ENERGIAS DE PORTUGAL EUR 4,472 FIX TO CMS 29/05/2054 YES OTHER CLAUSES ENERGIAS DE PORTUGAL EUR 4,472 FIX TO CMS 29/05/2054 YES OTHER CLAUSES ENERGIAS DE PORTUGAL EUR 4,472 FIX TO CMS PERPETUAL YES OTHER CLAUSES ENEGIAS DE PORTUGAL EUR 4,233 FIX TO CMS PERPETUAL YES OTHER CLAUSES ENGBANKERGASIAS SA EUR 4,533 FIX TO CMS PERPETUAL YES OTHER CLAUSES GENERALI SPA EUR 8,958 FIX TO CMS 25/04/2034 YES TIER2							
ELM BV (SWISS LIFE) EUR 9,982 FIX TO FLOATER PERPETUAL. YES TIER2 ENEL SPA EUR 23,529 FIX TO CMS PERPETUAL. YES OTHER CLAUSES ENERGIAS DE PORTUGAL EUR 16,500 FIX TO CMS 23/04/2083 YES OTHER CLAUSES ENEGIAS DE PORTUGAL EUR 4,472 FIX TO CMS 29/05/2054 YES OTHER CLAUSES ENGIES A EUR 17,462 FIX TO CMS PERPETUAL YES OTHER CLAUSES ENISPA EUR 2,231 FIX TO CMS PERPETUAL YES OTHER CLAUSES ERSTE GROUP BANK AG EUR 4,533 FIX TO CMS PERPETUAL YES OTHER CLAUSES ERSTE GROUP BANK AG EUR 8,958 FIX TO CMS PERPETUAL YES OTHER CLAUSES ERSTE GROUP BANK AG EUR 8,958 FIX TO CMS PERPETUAL YES OTHER CLAUSES ERSTE GROUP BANK AG EUR 8,958 FIX TO CMS 25/04/2034 YES TIER2	•						
ENEL SPA EUR 23,529 FIX TO CMS PERPETUAL YES OTHER CLAUSES ENERGIAS DE PORTUGAL EUR 16,500 FIX TO CMS 23/04/2083 YES OTHER CLAUSES ENERGIAS DE PORTUGAL EUR 4,472 FIX TO CMS 29/05/2054 YES OTHER CLAUSES ENGIE SA EUR 17,462 FIX TO CMS PERPETUAL YES OTHER CLAUSES ENISPA EUR 2,231 FIX TO CMS PERPETUAL YES OTHER CLAUSES ERSTE GROUP BANK AG EUR 4,533 FIX TO CMS 15/11/2032 YES TIER2 EUROBANK ERGASIAS SA EUR 8,958 FIX TO CMS 25/04/2034 YES OTHER CLAUSES GENERALI SPA EUR 18,429 FIX TO CMS 25/04/2034 YES OTHER CLAUSES GENERALI SPA EUR 18,429 FIX TO CMS 25/04/2034 YES OTHER CLAUSES GENERALI SPA EUR 18,429 FIX TO CMS 29/04/2034 YES OTHER CLAUSES G	· · · · · · · · · · · · · · · · · · ·						-
ENERGIAS DE PORTUGAL EUR 16,500 FIX TO CMS 23/04/2083 YES OTHER CLAUSES ENERGIAS DE PORTUGAL EUR 4.472 FIX TO CMS 29/05/2054 YES OTHER CLAUSES ENISPA EUR 17,462 FIX TO CMS PERPETUAL YES OTHER CLAUSES ERSTE GROUP BANK AG EUR 4.533 FIX TO CMS 15/11/2032 YES OTHER CLAUSES EUROBANK ERGASIAS SA EUR 8.958 FIX TO CMS 25/04/2034 YES OTHER CLAUSES GENERALI SPA EUR 8.958 FIX TO CMS 25/04/2034 YES OTHER CLAUSES GENERALI SPA EUR 8.958 FIX TO CMS 25/04/2034 YES OTHER CLAUSES GENERALI SPA EUR 32,825 FIX TO CMS 25/04/2034 YES OTHER CLAUSES GENERALI SPA EUR 32,825 FIX TO CMS 25/04/2034 YES OTHER CLAUSES GENERALI SPA EUR 38,986 FIX TO FLOATER 08/05/2048 YES TIER2							
ENERGIAS DE PORTUGAL EUR 4,472 FIX TO CMS 29/05/2054 YES OTHER CLAUSES ENGIE SA EUR 17,462 FIX TO CMS PERPETUAL YES OTHER CLAUSES ENISPA EUR 2,231 FIX TO CMS PERPETUAL YES OTHER CLAUSES ENSTE GROUP BANK AG EUR 4,533 FIX TO CMS 15/11/2032 YES TIER2 EUROBANK ERGASIAS SA EUR 8,958 FIX TO CMS 25/04/2034 YES OTHER CLAUSES GAS NATURAL FENOSA FINANCE BV EUR 22,367 FIX TO CMS PERPETUAL YES OTHER CLAUSES GENERALI SPA EUR 32,825 FIX TO FLOATER 04/05/2026 NO TIER2 GENERALI SPA EUR 38,986 FIX TO FLOATER 08/06/2048 YES TIER2 GENERALI SPA EUR 16,372 FIX TO FLOATER 14/12/2047 YES TIER2 GENERALI SPA EUR 16,322 FIX TO FLOATER 12/10/2047 YES TIER2 GENER							
ENGIE SA EUR 17,462 FIX TO CMS PERPETUAL YES OTHER CLAUSES ENISPA EUR 2,231 FIX TO CMS PERPETUAL YES OTHER CLAUSES ERSTE GROUP BANK AG EUR 4,533 FIX TO CMS 15/11/2032 YES TIER2 EUROBANK ERGASIAS SA EUR 8,958 FIX TO CMS PERPETUAL YES OTHER CLAUSES GAS NATURAL FENOSA FINANCE BV EUR 22,387 FIX TO CMS PERPETUAL YES OTHER CLAUSES GENERALI SPA EUR 18,429 FIXED 04/05/2026 NO TIER2 GENERALI SPA EUR 32,825 FIX TO FLOATER 08/06/2048 YES TIER2 GENERALI SPA EUR 38,986 FIX TO FLOATER 14/12/2047 YES TIER2 GENERALI SPA EUR 16,372 FIX TO FLOATER 27/10/2047 YES TIER2 GENERALI SPA EUR 16,372 FIX TO FLOATER 27/10/2047 YES TIER2 GENERALI SPA					-, , -		
ENISPA EUR 2,231 FIX TO CMS PERPETUAL YES OTHER CLAUSES ERSTE GROUP BANK AG EUR 4,533 FIX TO CMS 15/11/2032 YES TIER2 EUROBANK ERGASIAS SA EUR 8,958 FIX TO CMS 25/04/2034 YES TIER2 GAS NATURAL FENOSA FINANCE BV EUR 18,429 FIX TO CMS PERPETUAL YES OTHER CLAUSES GENERALI SPA EUR 18,429 FIX ED 04/05/2026 NO TIER2 GENERALI SPA EUR 32,825 FIX TO FLOATER 08/06/2048 YES TIER2 GENERALI SPA EUR 38,986 FIX TO FLOATER 14/12/2047 YES TIER2 GENERALI SPA EUR 16,372 FIX TO FLOATER 27/10/2047 YES TIER2 GENERALI SPA EUR 16,372 FIX TO FLOATER 27/10/2047 YES TIER2 GENERALI SPA EUR 18,566 FIX TO FLOATER PERPETUAL YES TIER2 GENERALI SPA EU							
ERSTE GROUP BANK AG EUR 4,533 FIX TO CMS 15/11/2032 YES TIER 2 EUROBANK ERGASIAS SA EUR 8,958 FIX TO CMS 25/04/2034 YES TIER 2 GAS NATURAL FENOSA FINANCE BV EUR 22,387 FIX TO CMS PERPETUAL YES OTHER CLAUSES GENERALI SPA EUR 18,429 FIX ED 04/05/2026 NO TIER 2 GENERALI SPA EUR 32,825 FIX TO FLOATER 08/06/2048 YES TIER 2 GENERALI SPA EUR 38,986 FIX TO FLOATER 14/12/2047 YES TIER 2 GENERALI SPA EUR 16,372 FIX TO FLOATER 27/10/2047 YES TIER 2 GENERALI SPA EUR 116,372 FIX TO FLOATER 27/10/2047 YES TIER 2 GENERALI SPA EUR 12,3856 FIX TO FLOATER 27/10/2047 YES TIER 2 GENERALI SPA EUR 18,3986 FIX TO FLOATER 29/10/2027 NO TIER 2 GENERALI SPA <td></td> <td></td> <td></td> <td></td> <td></td> <td></td> <td></td>							
EUROBANK ERGASIAS SA EUR 8,958 FIX TO CMS 25/04/2034 YES TIER2 GAS NATURAL FENOSA FINANCE BV EUR 22,387 FIX TO CMS PERPETUAL YES OTHER CLAUSES GENERALI SPA EUR 18,429 FIXED 04/05/2026 NO TIER2 GENERALI SPA EUR 32,825 FIX TO FLOATER 08/06/2048 YES TIER2 GENERALI SPA EUR 38,986 FIX TO FLOATER 14/12/2047 YES TIER2 GENERALI SPA EUR 16,372 FIX TO FLOATER 27/10/2047 YES TIER2 GENERALI SPA EUR 16,372 FIX TO FLOATER 27/10/2047 YES TIER2 GENERALI SPA EUR 16,372 FIX TO FLOATER 27/10/2047 YES TIER2 GENERALI SPA EUR 18,366 FIX TO FLOATER PERPETUAL YES TIER2 GENERALI SPA EUR 43,300 FIXED 23/01/2027 NO TIER2 GENERALI SPA EUR	-						
GAS NATURAL FENOSA FINANCE BV EUR 22,387 FIX TO CMS PERPETUAL YES OTHER CLAUSES GENERALI SPA EUR 18,429 FIXED 04/05/2026 NO TIER2 GENERALI SPA EUR 32,825 FIX TO FLOATER 08/06/2048 YES TIER2 GENERALI SPA EUR 38,986 FIX TO FLOATER 14/12/2047 YES TIER2 GENERALI SPA EUR 16,372 FIX TO FLOATER 27/10/2047 YES TIER2 GENERALI SPA EUR 16,372 FIX TO FLOATER 27/10/2047 YES TIER2 GENERALI SPA EUR 16,372 FIX TO FLOATER 27/10/2047 YES TIER2 GENERALI SPA EUR 18,396 FIX TO FLOATER PERPETUAL YES TIER2 GENERALI SPA EUR 18,300 FIXED 23/01/2027 NO TIER2 GENERALI SPA EUR 18,464 FIXED 23/01/2027 NO TIER2 GENERALI SPA EUR 18,							
GENERALISPA EUR 18,429 FIXED 04/05/2026 NO TIER2 GENERALISPA EUR 32,825 FIX TO FLOATER 08/06/2048 YES TIER2 GENERALISPA EUR 38,986 FIX TO FLOATER 14/12/2047 YES TIER2 GENERALISPA EUR 16,372 FIX TO FLOATER 27/10/2047 YES TIER2 GENERALISPA EUR 21,856 FIX TO FLOATER 27/10/2047 YES TIER2 GENERALISPA EUR 21,856 FIX TO FLOATER 27/10/2047 YES TIER2 GENERALISPA EUR 21,856 FIX TO FLOATER 22/10/2047 YES TIER2 GENERALISPA EUR 21,856 FIX TO FLOATER 22/01/2027 NO TIER2 GENERALISPA EUR 18,464 FIXED 23/01/2027 NO TIER2 GENERALISPA EUR 18,464 FIXED 23/01/2029 NO TIER2 HANDALIS PARTICIPALIS PARTICIPALIS PARTICIPALIS PARTICIPALIS PARTICIPALIS PARTICIPAL							-
GENERALISPA EUR 32,825 FIX TO FLOATER 08/06/2048 YES TIER2 GENERALISPA EUR 38,986 FIX TO FLOATER 14/12/2047 YES TIER2 GENERALISPA EUR 16,372 FIX TO FLOATER 27/10/2047 YES TIER2 GENERALISPA EUR 21,856 FIX TO FLOATER PERPETUAL YES TIER1 GROUPAMA SA EUR 43,300 FIXED 23/01/2027 NO TIER2 GROUPAMA SA EUR 18,464 FIXED 24/09/2028 NO TIER2 HANNOVER RUECKVERSICHERU-REG EUR 4.522 FIX TO FLOATER 09/10/2039 YES TIER2 HANNOVER RUECKVERSICHERU-REG EUR 28,172 FIX TO FLOATER 09/10/2039 YES TIER2 HSBC HOLDINGS PLC EUR 37,511 FIXED 30/06/2025 NO TIER2 HSBC HOLDINGS PLC EUR 15,043 FIX TO CMS 22/03/2035 YES TIER2 HSBC HOLDINGS PLC EUR							
GENERALI SPA EUR 38,986 FIX TO FLOATER 14/12/2047 YES TIER2 GENERALI SPA EUR 16,372 FIX TO FLOATER 27/10/2047 YES TIER2 GENERALI SPA EUR 21,856 FIX TO FLOATER PERPETUAL YES TIER2 GROUPAMA SA EUR 43,300 FIXED 23/01/2027 NO TIER2 GROUPAMA SA EUR 18,464 FIXED 24/09/2028 NO TIER2 HANNOVER RUECKVERSICHERU-REG EUR 4,522 FIX TO FLOATER 09/10/2039 YES TIER2 HANNOVER RUECKVERSICHERU-REG EUR 28,172 FIX TO FLOATER 09/10/2039 YES TIER2 HSBC HOLDINGS PLC EUR 37,511 FIXED 30/06/2025 NO TIER2 HSBC HOLDINGS PLC EUR 15,043 FIX TO CMS 22/03/2035 YES TIER2 HSBC HOLDINGS PLC EUR 1,489 FIX TO CMS 23/07/2030 YES TIER2 IKB DEUTSCHE INDUSTRIEBK <			18,429				
GENERALI SPA EUR 16,372 FIX TO FLOATER 27/10/2047 YES TIER2 GENERALI SPA EUR 21,856 FIX TO FLOATER PERPETUAL YES TIER1 GROUPAMA SA EUR 43,300 FIXED 23/01/2027 NO TIER2 GROUPAMA SA EUR 18,464 FIXED 24/09/2028 NO TIER2 HANNOVER RUECKVERSICHERU-REG EUR 4,522 FIX TO FLOATER 09/10/2039 YES TIER2 HANNOVER RUECKVERSICHERU-REG EUR 28,172 FIX TO FLOATER 09/10/2039 YES TIER2 HSBC HOLDINGS PLC EUR 37,511 FIX ED 30/06/2025 NO TIER2 HSBC HOLDINGS PLC EUR 15,043 FIX TO CMS 22/03/2035 YES TIER2 HSBC HOLDINGS PLC EUR 1,489 FIX TO CMS 23/07/2030 YES TIER2 IKB DEUTSCHE INDUSTRIEBK EUR 7,632 FIX TO CMS 23/07/2030 YES TIER2 ING GROEP NV E			32,825				_
GENERALI SPA EUR 21,856 FIX TO FLOATER PERPETUAL YES TIER1 GROUPAMA SA EUR 43,300 FIXED 23/01/2027 NO TIER2 GROUPAMA SA EUR 18,464 FIXED 24/09/2028 NO TIER2 HANNOVER RUECKVERSICHERU-REG EUR 4,522 FIX TO FLOATER 09/10/2039 YES TIER2 HANNOVER RUECKVERSICHERU-REG EUR 28,172 FIX TO FLOATER 09/10/2039 YES TIER2 HANNOVER RUECKVERSICHERU-REG EUR 28,172 FIX TO FLOATER 09/10/2039 YES TIER2 HANNOVER RUECKVERSICHERU-REG EUR 3,521 FIX TO FLOATER 09/10/2039 YES TIER2 HSBC HOLDINGS PLC EUR 37,511 FIXED 30/06/2025 NO TIER2 HSBC HOLDINGS PLC EUR 15,489 FIX TO CMS 22/03/2035 YES TIER1 IBERCAJA BANCO SA EUR 7,632 FIX TO CMS 23/07/2030 YES TIER2 ING GROE	GENERALISPA	EUR					TIER 2
GROUPAMA SA EUR 43,300 FIXED 23/01/2027 NO TIER2 GROUPAMA SA EUR 18,464 FIXED 24/09/2028 NO TIER2 HANNOVER RUECKVERSICHERU-REG EUR 4,522 FIX TO FLOATER 09/10/2039 YES TIER2 HANNOVER RUECKVERSICHERU-REG EUR 28,172 FIX TO FLOATER PERPETUAL YES TIER2 HSBC HOLDINGS PLC EUR 37,511 FIXED 30/06/2025 NO TIER2 HSBC HOLDINGS PLC EUR 15,043 FIX TO CMS 22/03/2035 YES TIER2 HSBC HOLDINGS PLC EUR 1,489 FIX TO CMS PERPETUAL YES TIER1 IBERCAJA BANCO SA EUR 7,632 FIX TO CMS 23/07/2030 YES TIER2 IKB DEUTSCHE INDUSTRIEBK EUR 9,850 CMS/CMT 31/01/2028 YES TIER2 ING GROEP NV EUR 4,985 FIX TO CMS 15/08/2034 YES TIER2 ING GROEP NV EUR	GENERALISPA	EUR	16,372	FIX TO FLOATER	27/10/2047	YES	TIER 2
GROUPAMA SA EUR 18,464 FIXED 24/09/2028 NO TIER2 HANNOVER RUECKVERSICHERU-REG EUR 4,522 FIX TO FLOATER 09/10/2039 YES TIER2 HANNOVER RUECKVERSICHERU-REG EUR 28,172 FIX TO FLOATER PERPETUAL YES TIER2 HSBC HOLDINGS PLC EUR 37,511 FIXED 30/06/2025 NO TIER2 HSBC HOLDINGS PLC EUR 15,043 FIX TO CMS 22/03/2035 YES TIER2 HSBC HOLDINGS PLC EUR 1,489 FIX TO CMS PERPETUAL YES TIER1 IBERCAJA BANCO SA EUR 7,632 FIX TO CMS 23/07/2030 YES TIER2 IKB DEUTSCHE INDUSTRIEBK EUR 9,850 CMS/CMT 31/01/2028 YES TIER2 ING GROEP NV EUR 4,985 FIX TO CMS 15/08/2034 YES TIER2 ING GROEP NV EUR 10,436 FIX TO CMS 20/02/2035 YES TIER2	GENERALISPA	EUR	21,856	FIX TO FLOATER	PERPETUAL	YES	TIER1
HANNOVER RUECKVERSICHERU-REG EUR 4,522 FIX TO FLOATER 09/10/2039 YES TIER 2 HANNOVER RUECKVERSICHERU-REG EUR 28,172 FIX TO FLOATER PERPETUAL YES TIER 2 HSBC HOLDINGS PLC EUR 37,511 FIXED 30/06/2025 NO TIER 2 HSBC HOLDINGS PLC EUR 15,043 FIX TO CMS 22/03/2035 YES TIER 2 HSBC HOLDINGS PLC EUR 1,489 FIX TO CMS PERPETUAL YES TIER 1 IBERCAJA BANCO SA EUR 7,632 FIX TO CMS 23/07/2030 YES TIER 2 IKB DEUTSCHE INDUSTRIEBK EUR 9,850 CMS/CMT 31/01/2028 YES TIER 2 ING GROEP NV EUR 4,985 FIX TO CMS 15/08/2034 YES TIER 2 ING GROEP NV EUR 10,436 FIX TO CMS 20/02/2035 YES TIER 2	GROUPAMA SA	EUR	43,300	FIXED	23/01/2027	NO	TIER 2
HANNOVER RUECKVERSICHERU-REG EUR 28,172 FIX TO FLOATER PERPETUAL YES TIER2 HSBC HOLDINGS PLC EUR 37,511 FIXED 30/06/2025 NO TIER2 HSBC HOLDINGS PLC EUR 15,043 FIX TO CMS 22/03/2035 YES TIER2 HSBC HOLDINGS PLC EUR 1,489 FIX TO CMS PERPETUAL YES TIER1 IBERCAJA BANCO SA EUR 7,632 FIX TO CMS 23/07/2030 YES TIER2 IKB DEUTSCHE INDUSTRIEBK EUR 9,850 CMS/CMT 31/01/2028 YES TIER2 ING GROEP NV EUR 4,985 FIX TO CMS 15/08/2034 YES TIER2 ING GROEP NV EUR 10,436 FIX TO CMS 20/02/2035 YES TIER2	GROUPAMA SA	EUR	18,464	FIXED	24/09/2028	NO	TIER 2
HSBC HOLDINGS PLC EUR 37,511 FIXED 30/06/2025 NO TIER 2 HSBC HOLDINGS PLC EUR 15,043 FIX TO CMS 22/03/2035 YES TIER 2 HSBC HOLDINGS PLC EUR 1,489 FIX TO CMS PERPETUAL YES TIER 1 IBERCAJA BANCO SA EUR 7,632 FIX TO CMS 23/07/2030 YES TIER 2 IKB DEUTSCHE INDUSTRIEBK EUR 9,850 CMS/CMT 31/01/2028 YES TIER 2 ING GROEP NV EUR 4,985 FIX TO CMS 15/08/2034 YES TIER 2 ING GROEP NV EUR 10,436 FIX TO CMS 20/02/2035 YES TIER 2	HANNOVER RUECKVERSICHERU-REG	EUR	4,522	FIX TO FLOATER	09/10/2039	YES	TIER 2
HSBC HOLDINGS PLC EUR 15,043 FIX TO CMS 22/03/2035 YES TIER2 HSBC HOLDINGS PLC EUR 1,489 FIX TO CMS PERPETUAL YES TIER1 IBERCAJA BANCO SA EUR 7,632 FIX TO CMS 23/07/2030 YES TIER2 IKB DEUTSCHE INDUSTRIEBK EUR 9,850 CMS/CMT 31/01/2028 YES TIER2 ING GROEP NV EUR 4,985 FIX TO CMS 15/08/2034 YES TIER2 ING GROEP NV EUR 10,436 FIX TO CMS 20/02/2035 YES TIER2	HANNOVER RUECKVERSICHERU-REG	EUR	28,172	FIX TO FLOATER	PERPETUAL	YES	TIER 2
HSBC HOLDINGS PLC EUR 1,489 FIX TO CMS PERPETUAL YES TIER1 IBERCAJA BANCO SA EUR 7,632 FIX TO CMS 23/07/2030 YES TIER2 IKB DEUTSCHE INDUSTRIEBK EUR 9,850 CMS/CMT 31/01/2028 YES TIER2 ING GROEP NV EUR 4,985 FIX TO CMS 15/08/2034 YES TIER2 ING GROEP NV EUR 10,436 FIX TO CMS 20/02/2035 YES TIER2	HSBC HOLDINGS PLC	EUR	37,511	FIXED	30/06/2025	NO	TIER 2
IBERCAJA BANCO SA EUR 7,632 FIX TO CMS 23/07/2030 YES TIER 2 IKB DEUTSCHE INDUSTRIEBK EUR 9,850 CMS/CMT 31/01/2028 YES TIER 2 ING GROEP NV EUR 4,985 FIX TO CMS 15/08/2034 YES TIER 2 ING GROEP NV EUR 10,436 FIX TO CMS 20/02/2035 YES TIER 2	HSBC HOLDINGS PLC	EUR	15,043	FIX TO CMS	22/03/2035	YES	TIER 2
IKB DEUTSCHE INDUSTRIEBK EUR 9,850 CMS/CMT 31/01/2028 YES TIER 2 ING GROEP NV EUR 4,985 FIX TO CMS 15/08/2034 YES TIER 2 ING GROEP NV EUR 10,436 FIX TO CMS 20/02/2035 YES TIER 2	HSBC HOLDINGS PLC	EUR	1,489	FIX TO CMS	PERPETUAL	YES	TIER1
ING GROEP NV EUR 4,985 FIX TO CMS 15/08/2034 YES TIER 2 ING GROEP NV EUR 10,436 FIX TO CMS 20/02/2035 YES TIER 2	IBERCAJA BANCO SA	EUR	7,632	FIX TO CMS	23/07/2030	YES	TIER 2
ING GROEP NV EUR 10,436 FIX TO CMS 20/02/2035 YES TIER 2	IKB DEUTSCHE INDUSTRIEBK	EUR	9,850	CMS/CMT	31/01/2028	YES	TIER 2
	ING GROEP NV	EUR	4,985	FIX TO CMS	15/08/2034	YES	TIER 2
ING GROEP NV EUR 512 FIX TO CMS 26/05/2031 YES TIER 2	ING GROEP NV		10,436	FIX TO CMS	20/02/2035		
	ING GROEP NV	EUR	512	FIX TO CMS	26/05/2031	YES	TIER 2

lanca.	C	Carrying amount	latenatusta	Matautta	Early	Level of
Issuer	Currency	31/12/24	Interest rate	Maturity	repayment	subordination
ING GROEP NV	EUR	3,997	FIX TO CMS	26/08/2035	YES	TIER 2
INTESA SANPAOLO SPA	EUR	2,500	FIX TO CMS	14/11/2036	YES	TIER 2
KBC GROEP NV	EUR	13,212	FIX TO CMS	17/04/2035	YES	TIER 2
KBC GROEP NV	EUR	2,613	FIX TO CMS	PERPETUAL	YES	TIER1
KONINKLIJKE FRIESLANDCAMPINA N	EUR	5,495	FIX TO CMS	PERPETUAL	YES	OTHER CLAUSES
KONINKLIJKE KPN NV	EUR	953	FIX TO CMS	PERPETUAL	YES	OTHER CLAUSES
LA BANQUE POSTALE SA	EUR	12,659	FIXED	09/06/2028	NO	TIER 2
LA BANQUE POSTALE SA	EUR	40,445	FIXED	17/01/2030	NO	SR NO PREFERRED
LA BANQUE POSTALE SA	EUR	8,862	FIXED	23/06/2031	NO	SR NO PREFERRED
LA BANQUE POSTALE SA	EUR	4,387	FIX TO CMS	02/08/2032	YES	TIER 2
LA BANQUE POSTALE SA	EUR	12,008	FIX TO CMS	21/09/2028	YES	SR NO PREFERRED
LA BANQUE POSTALE SA	EUR	580	FIX TO CMS	PERPETUAL	YES	TIER1
LA MONDIALE SAM	EUR	3,004	FIXED	20/04/2026	YES	TIER 3
LA MONDIALE SAM	EUR	2,929	FIXED	23/06/2031	YES	TIER 2
LA MONDIALE SAM	EUR	2,899	FIX TO CMS	PERPETUAL	YES	TIER1
LA MONDIALE SAM	EUR	62,653	FIX TO CMS	PERPETUAL	YES	TIER 2
LA POSTE SA	EUR	13,536	FIX TO CMS	PERPETUAL	YES	OTHER CLAUSES
LANDESBANK BADEN-WUERTTEMBERG	EUR	15,991	FIXED	28/09/2026	NO	TIER 2
LLOYDS BANKING GROUP PLC	EUR	9,973	FIX TO CMS	05/04/2034	YES	TIER 2
MACIF	EUR	3,537	FIX TO CMS	PERPETUAL	YES	TIER1
MANDATUM LIFE INSURANCE CO LTD	EUR	15,998	FIX TO FLOATER	04/12/2039	YES	TIER 2
MAPFRE SA	EUR	30,704	FIX TO FLOATER	07/09/2048	YES	TIER 2
MAPFRESA	EUR	1,020	FIX TO FLOATER	31/03/2047	YES	TIER 2
MEDIOBANCA SPA	EUR	8,739	FIXED	23/04/2025	NO	SR NO PREFERRED
MEDIOBANCA SPA	EUR	10,901	FIX TO CMS	23/11/2030	YES	TIER 2
MEDIOBANCA SPA	EUR	4,781	FIX TO FLOATER	02/11/2028	YES	SR NO PREFERRED
MEDIOBANCA SPA	EUR	4,983	FIX TO FLOATER	04/07/2030	YES	SR NO PREFERRED
MEDIOBANCA SPA	EUR	596,448	INDEXED	21/07/2027	YES	TIER 2
MERCK KGAA	EUR	9,759	FIX TO CMS	25/06/2079	YES	OTHER CLAUSES
MITSUBISHI UFJ INVESTOR S&B LUX SA	EUR	41,494	INDEXED	15/12/2050	NO	TIER1
MONTE PASCHI SIENA SPA	EUR	31,040	CMS/CMT	18/01/2028	YES	TIER 2
MONTE PASCHI SIENA SPA	EUR	6,192	FIX TO CMS	10/09/2030	YES	TIER 2
MUNICH RE	EUR	21,841	FIX TO FLOATER	26/05/2049	YES	TIER 2
NATIONAL BANK OF GREECE SA	EUR	8,000	FIX TO CMS	28/06/2035	YES	TIER 2
NATIONWIDE BUILDING SOCIETY	EUR	4,989	FIX TO CMS	16/04/2034	YES	TIER 2
NGG FINANCE PLC	EUR	25,023	FIX TO CMS	05/09/2082	YES	OTHER CLAUSES
NN GROUP NV	EUR	45,261	FIX TO FLOATER	PERPETUAL	YES	TIER 2
NORDEA BANK APB	EUR	3,994	FIX TO CMS	23/02/2034	YES	TIER 2
NORDEA BANK APB	EUR	12,465	FIX TO CMS	29/05/2035	YES	TIER 2
NORDEA BANK APB	EUR	5,550	FIX TO CMS	PERPETUAL	YES	TIER1
NYKREDIT REALKREDIT AS	EUR	9,348	FIXED	17/01/2028	NO	SR NO PREFERRED
NYKREDIT REALKREDIT AS	EUR	604	FIXED	20/01/2027	NO	SR NO PREFERRED
OMV AG	EUR	3,142	FIX TO CMS	PERPETUAL	YES	OTHER CLAUSES
ORANGE SA (EX FRANCE TELECOM)	EUR	39,714	FIX TO CMS	PERPETUAL	YES	OTHER CLAUSES
ORSTED A/S (EX DONG ENERGY)	EUR	3,296	FIX TO CMS	09/12/2150	YES	OTHER CLAUSES
P&V ASSURANCES SCRL	EUR	93,000	FIXED	13/07/2028	NO	TIER 2
PERMANENT TSB GROUP HOLDINGS	EUR	1,243	FIX TO CMS	19/08/2031	YES	TIER 2
PHOENIX GROUP HOLDINGS PLC	EUR	19,223	FIXED	24/01/2029	NO	TIER 2
PIRAEUS FINANCIAL HOLDINGS SA	EUR	5,971	FIX TO CMS	18/09/2035	YES	TIER 2

Amounts arek	-					
		Carrying amount			Early	Level of
Issuer	Currency	31/12/24	Interest rate	Maturity	repayment	subordination
PROXIMUS SA	EUR	10,018	FIX TO CMS	PERPETUAL	YES	OTHER CLAUSES
PRUDENTIAL FINANCIAL INC.	EUR	90	FIX TO FLOATER	15/09/2047	YES	TIER 2
RAIFFEISEN BANK INTERNATIONAL AG	EUR	4,579	FIX TO CMS	17/06/2033	YES	TIER 2
RAIFFEISEN BANK INTERNATIONAL AG	EUR	1,706	FIX TO CMS	PERPETUAL	YES	TIER1
RAIFFEISEN BANK INTERNATIONAL AG	EUR	12,077	FIX TO FLOATER	15/09/2028	YES	SR NO PREFERRED
RAIFFEISEN BANK INTERNATIONAL AG	EUR	4,989	FIX TO FLOATER	21/08/2029	YES	SR NO PREFERRED
RAIFFEISENBANK AS	EUR	4,999	FIX TO FLOATER	05/06/2030	YES	SR NO PREFERRED
RCI BANQUE SA	EUR	10,981	FIX TO CMS	09/10/2034	YES	TIER 2
REPSOL INTERNATIONAL FINANCE BV	EUR	18,635	FIX TO CMS	25/03/2075	YES	OTHER CLAUSES
REPSOL INTERNATIONAL FINANCE BV	EUR	10,952	FIX TO CMS	PERPETUAL	YES	OTHER CLAUSES
ROYAL BANK OF SCOTLAND GROUP PLC	EUR	20,000	FIX TO CMS	28/02/2034	YES	TIER 2
SCORSA	EUR	20,400	FIX TO CMS	08/06/2046	YES	TIER 2
SERVIZI ASS. DEL COMMERCIO ESTERO	EUR	7,821	FIX TO CMS	PERPETUAL	YES	TIER 2
SKANDINAVISKA ENSKILDA BANKEN	EUR	8,104	FIXED	07/02/2028	NO	SR NO PREFERRED
SKANDINAVISKA ENSKILDA BANKEN	EUR	7,506	FIX TO CMS	27/11/2034	YES	TIER 2
SOCIETE GENERALE	EUR	10,467	FIXED	02/06/2033	NO	TIER 2
SOCIETE GENERALE	EUR	30,938	FIXED	12/06/2030	NO	SR NO PREFERRED
SOCIETE GENERALE	EUR	18,166	FIXED	27/02/2025	NO	TIER 2
SOCIETE GENERALE	EUR	13,586	FIXED	27/09/2028	NO	SR NO PREFERRED
SOCIETE GENERALE	EUR	26,993	FIX TO FLOATER	06/12/2030	YES	SR NO PREFERRED
SOCIETE GENERALE	EUR	7,956	FIX TO FLOATER	21/11/2031	YES	SR NO PREFERRED
SOCIETE GENERALE	EUR	8,010	FIX TO FLOATER	22/09/2028	YES	SR NO PREFERRED
SOCIETE GENERALE	EUR	12,947	FIX TO FLOATER	28/09/2029	YES	SR NO PREFERRED
SOCIETÈ EUROPEENNE SATELLITE	EUR	10,740	FIX TO CMS	PERPETUAL	YES	OTHER CLAUSES
SOGECAPSA	EUR	89,796	FIX TO CMS	PERPETUAL	YES	TIER 2
SOGECAPSA	EUR	10,425	FIX TO FLOATER	03/04/2045	YES	TIER 2
SOGECAPSA	EUR	4,984	FIX TO FLOATER	16/05/2044	YES	TIER 2
STANDARD CHARTERED PLC	EUR	18,166	FIX TO CMS	09/09/2030	YES	TIER 2
STEDING HOLDING NV	EUR	6,707	FIX TO CMS	PERPETUAL	YES	OTHER CLAUSES
SUPERSTRADA PEDEMONTANA VENETA	EUR	15,000	STEPUP	30/06/2027	NO	OTHER CLAUSES
SVENSKA HANDELSBANKEN AB	EUR	199	FIXED	15/02/2034	NO	SR NO PREFERRED
SVENSKA HANDELSBANKEN AB	EUR	942	FIXED	23/02/2029	NO	SR NO PREFERRED
SVENSKA HANDELSBANKEN AB	EUR	9,422	FIX TO CMS	01/06/2033	YES	TIER 2
SWEDBANK AB	EUR	97	FIXED	05/09/2030	NO	SR NO PREFERRED
SWEDBANK AB	EUR	8,231	FIXED	11/07/2028	NO	SR NO PREFERRED
SWEDBANK AB	EUR	2,426	FIXED	17/02/2027	NO	SR NO PREFERRED
SWEDBANK AB	EUR	2,895	FIX TO CMS	20/05/2027	YES	SR NO PREFERRED
SWEDBANK AB	EUR	7,277	FIX TO CMS	23/08/2032	YES	TIER 2
SWISS LIFE FINANCE II AG	EUR	5,967	FIX TO CMS	01/10/2044	YES	TIER 2
SWISS RE FINANCE UK PLC	EUR	9,550	FIX TO CMS	04/06/2052	YES	TIER 2
SYENSQ0 SA	EUR	2,468	FIX TO CMS	PERPETUAL	YES	OTHER CLAUSES
SYNETERISTIKI INSURANCE CO. INC.	EUR	1,500	INDEXED	PERPETUAL	YES	TIER1
TALANX AG	EUR	53,912	FIX TO FLOATER	05/12/2047	YES	TIER 2
TELEFONICA EUROPE BV	EUR	65,403	FIX TO CMS	PERPETUAL	YES	OTHER CLAUSES
THE SOUTHERN COMPANY	EUR	15,514	FIX TO CMS	15/09/2081	YES	OTHER CLAUSES
TOTALENERGIES SA	EUR	11,832	FIX TO CMS	PERPETUAL	YES	OTHER CLAUSES
UBS GROUP AG	EUR	633	FIX TO CMS	PERPETUAL	YES	TIER1
UNIBAIL-RODAMCO SE	EUR	20,904	FIX TO CMS	PERPETUAL	YES	OTHER CLAUSES
OTTIDITIE NODALTICO DE	LUIN	20,904	1 1/1 10 (141)	ILIVILIONE	I ILJ	O I I ILIX CLAUDLD

Issuer	Currency	Carrying amount 31/12/24	Interest rate	Maturity	Early repayment	Level of subordination
UNICAJA BANCO SA	EUR	7,99	FIX TO CMS	11/09/2028	YES	SR NO PREFERRED
UNICAJA BANCO SA	EUR	5,087	FIX TO CMS	15/11/2027	YES	SR NO PREFERRED
UNICAJA BANCO SA	EUR	16,054	FIX TO CMS	22/06/2034	YES	TIER 2
UNICREDIT SPA	EUR	17,467	FIXED	20/01/2030	NO	SR NO PREFERRED
UNICREDIT SPA	EUR	23,580	FIX TO CMS	15/01/2032	YES	TIER 2
UNICREDIT SPA	EUR	16,530	FIX TO CMS	16/04/2034	YES	TIER 2
UNICREDIT SPA	EUR	19,060	FIX TO CMS	19/06/2032	YES	TIER 2
UNICREDIT SPA	EUR	23,963	FIX TO CMS	PERPETUAL	YES	TIER1
UNICREDIT SPA	EUR	9,942	FIX TO FLOATER	16/02/2029	YES	SR NO PREFERRED
UNICREDIT SPA	EUR	16,472	FIX TO FLOATER	20/01/2026	YES	SR NO PREFERRED
UNICREDIT SPA	EUR	17,083	FIX TO FLOATER	22/07/2027	YES	SR NO PREFERRED
UNICREDIT SPA	EUR	12,972	FIX TO FLOATER	23/01/2031	YES	SR NO PREFERRED
VATTENFALL AB	EUR	31,785	FIX TO CMS	19/03/2077	YES	OTHER CLAUSES
VENETO BANCA SPA	EUR	75	CMS SPREAD	01/12/2025	YES	TIER 2
VEOLIA ENVIRONNEMENT SA	EUR	1,879	FIX TO CMS	PERPETUAL	YES	OTHER CLAUSES
VITTORIA ASSICURAZIONI SPA	EUR	30,000	FIXED	11/07/2028	NO	TIER 2
VODAFONE GROUP PLC	EUR	1,350	FIX TO CMS	27/08/2080	YES	OTHER CLAUSES
VODAFONE GROUP PLC	EUR	497	FIX TO CMS	30/08/2084	YES	OTHER CLAUSES
VOLKSWAGEN INT.NAL FINANCE NV	EUR	15,356	FIX TO CMS	PERPETUAL	YES	OTHER CLAUSES
ZURICH FINANCE (IRELAND) DAC	EUR	1,713	FIX TO FLOATER	17/12/2052	YES	TIER 2
Total		5,208,074				

5

List of properties

Amounts in	n€k				
		-		T	
Б	Б.		arrying	B 1	March 1
Property type (*)	Property		mount Increase du 2/2023 to merge		Write-backs and reversals of impairment losses
type (")	0345	To - Chieri - Vicolo S.Antonio-Via V.Emanuele li Snc	2/2023 to merge		or unpairment tosses
2	0.0	To - Collegno - Viale Gramsci 24	31		
2		To - Ivrea - Via Monte Stella 6	48		
2	0240	To - Rivarolo Canavese - V.Gallo Pecca 22	168	· .	
2	0251	To - Torino - C.So Turati 74	5.		
2	- , -	To - Torino - Corso Dante 119	50.		
1		To - Torino - Corso Galileo Galilei 12/14	50,95		
2	0019	To - Torino - Corso Galileo Galilei 12/14	2,94		
1		To - Torino - Corso Vittorio Emanuele 8, 3	2,94		
2		To - Torino - Corso Vittorio Emanuele 8, 3	46.		
	1109	To - Torino - Lungo Dora Firenze 71		· · · · · · · · · · · · · · · · · · ·	
1			25,47		
2		To - Torino - Lungo Dora Firenze 71 To - Torino - Via Arsenale 5	1,19		
			7,27		
2	3510	To - Torino - Via Berthollet 46	16,27	_	
1			2,46		
2			1,77		
1	3511	To - Torino - Via Marenco 15	17,51		
2		To - Torino - Via Marenco 15	5		
2		To - Torino - Via Monginevro 61	5		
2		To - Venaria - Via Tripoli 17	4		
2		Vc - Borgosesia - Via G. Ferrari 15	8;		
2		Vc - Gattinara - Piazza Giuseppe Mazzini 3	1,040		
1		0 ,	4!		
2		<u> </u>	75		
2		Al - Alessandria - Via Trotti 44/46	10		
2		Bi - Biella - Via Cova 10/A	79	5	
3		Im - San Remo - Monte Bignone S.N.C.	2		
2		Ge - Camogli - Fabbricati Non Abitativi Camogli Viale Gaggini 1	8.	5	
3		Ge - Camogli - Terreni Agr. In Com. Camogli Viale Gaggini 1	5	3	
2	0540	Ge - Camogli - Via Gaggini 1	4,860)	
2		5 55	409)	
2	0067	Ge - Genova - Via Timavo 3	6	1	
3	0542	Ge - Santa Margherita Ligure - Terreni S.Margherita Ligure Snc		1	
2	3009	Ge - Sestri Levante - Localita Riva Trigoso Snc	3	7	
1	7365	Sp - La Spezia - Viale Italia 210/6	12	3	
2	2259	Va - Busto Arsizio - Piazza Garibaldi 1	108	3	
2	1044	Va - Busto Arsizio - Via Xx Settembre 8	159		
2	0151	Va - Saronno - Via Diaz / Via Bossi 2	3	3	
1	2200	Va - Varese - Via Carcano, 2	169		

Tota	Total write-backs	Total depreciation	Current value 31/12/2024	Net Carrying amount 31/12/2024	Depreciation for		Sales and other	Transfers between usage
write-downs	Write-Dacks				the year	adjustments	decreases	classes
		107	187	131	7			
							36	
		165	465	469	16			
					7		161	
	38	36	221	49	3			
							502	
	2,687	25,387	81,977	68,971	2,398			
	171	1,590	5,223	3,806	141			
					6		67	
					41		425	
					650		24,860	
					30		1,166	
552		3,360	7,600	7,062	210			
		3,312	12,500	15,765	519			
					176		2,301	
					112		1,671	
		4,560	18,147	17,028	526		, , ,	
		13	53	49	2			
	40	31	241	48	2			
	70	J.	271	70	2		45	
		53	145	79	4		45	
3,700		1,160	1,000	1,063	4			
5,700		1,100	1,000	1,005	1			(48)
					2		124	48
_		64	110	96	5		124	40
7	61	46						
	DI	40	298	72 22	4			
			35	22			0-	
							85	
							53	
							4,860	
							409	
					3		59	
							1	
99			38	37				
		233	305	118	10			
					4		104	
		103	320	151	8			
	24	20	190	31	2			
					6		163	

List of properties

Amounts in	in €k					
						-
Property	Property		Carrying amount	Increase due	Purchases and	Write-backs and reversals
type (*)			12/2023	to merger	other Increases	of impairment losses
1	0007		,	1,186	7	
2	0007	Co - Como - Via Innocenzo Xi 13		2,571	11	
2	0264	-		151		
2	2075			89		
2	0265			180		
2	0555	Mi - Milano - C.So B. Aires 77-79-Via Doria 56				
1	2122			39,254	145	
2	2122	Mi - Milano - Corso Di Porta Romana 19		6,425	16	
3	0005	Mi - Milano - Localita Trenno Snc		1,687		
2	0005	Mi - Milano - Localita Trenno Snc		224		
2	0086	Mi - Milano - P.Za Garibaldi 8		46		
1	7701	Mi - Milano - Piazza Missori 2		86		
2	7701	Mi - Milano - Piazza Missori 2		2,774		
2	0078	Mi - Milano - Piazza Segesta 4		30		
2	3018	Mi - Milano - Via Brugnatelli / Via Ettore Ponti Snc				
2	2097	Mi - Milano - Via Casati, 39		1,623	11	
2	0304	Mi - Milano - Via Castellanza 6/8/10		2,071		
2	0239	Mi - Milano - Via Cechov 48		99		
2	2222	Mi - Milano - Via Conservatorio 15		14,415	46	
2	2223	Mi - Milano - Via Conservatorio 17		10,497	11	
2	3042	Mi - Milano - Via G. Sanv Rosselli 1 - Lotto M14_Edificio Q3		205		
2	0545	Mi - Milano - Via Larga 26		8,496	4	
2	0095	Mi - Milano - Via Palmanova 189		58		
1	2121	Mi - Milano - Via Pantano 26		570		
2	2121	Mi - Milano - Via Pantano 26		656		
1	2244	Mi - Milano - Via Rasori 2		1		
2	3058	Mi - Milano - Via Ripamonti-Missaglia Snc		6		
2	0006	Mi - Milano - Via Roncaglia 14		4		
2	0298	Mi - Milano - Via Treccani Degli Alfieri 16-18-20-22-24-26		21,526	578	
2	3016			13		
2	3017	S		1		
2	2227	Mi - Milano - Viale Umbria, 76		9,492	34	
2	0445			187		
2	3052			220		
2	0230			141		
1	4357	·		92,453	6,048	
2	4357	1 -		54,015	2,830	
2	0423			69		
2	2044			54		
2	2143	5, 5, 7		157		
2	7520	Mb - Monza - Piazza Diaz 1		135		

	<u> </u>	-			2		-	
Total write-downs	Total write-backs	Total depreciation	Current value 31/12/2024	Net Carrying amount 31/12/2024	Depreciation for the year	Value adjustments	Sales and other decreases	Transfers between usage classes
		1,047	1,443	1,129	65			
	83	1,972	2,727	2,450	132			
							151	
	51	54	390	84	4			
		110	390	172	8			
			19					
79		8,900	55,530	38,363	1,036			
		1,488	7,870	6,262	179			
129			1,868	1,687				
170		28	2	219	5			
	35	28	155	43	2			
					4		82	
					125		2,649	
		6	30	29	1			
			1					
					43		1,591	
					_		2,071	
					3		96	
					273		14,187	
					198		10,310	
					220		205	
					328		8,173 58	
48		128	670	556	15		50	
57		114	875	640	15 16			
5/		4	10	1	10			
26		4	6	6				
20			Ü	J			4	
		2,622	35,650	21,438	666		7	
		2,022	20	13				
			1	1				
					212		9,313	
		119	295	178	9		3,313	
150		<u> </u>	170	220				
	22	86	340	134	7			
	926	51,142	108,346	95,018	3,483			
	569	23,229	61,854	54,989	1,856	_		
	3	44	110	65	3			
					2		51	
					5		151	
	108	275	522	123	12			

5

List of properties

Amounts ii	n€k	-		T	
Property type (*)	Property code		nount Increase due	Purchases and other Increases	Write-backs and reversals of impairment losses
2	0104	Mb - Monza - Via S.Martino 2	107		
2	2018	Bz - Bolzano - Via Perathoner 5	72		
2	3030	9	1,817		
2	0508		328		
2	0322	Vi - Bassano Del Grappa - Via Marinali 52	166		
2	0262	Vi - Camisano Vicentino - Via Roma / Via Stadio 7	121		
2	4375	Vi - Vicenza - C.So Felice E Fortunato 300	698		
2	2257	BI - Belluno - Via Feltre 244	37		
2	0337	Tv - Castelfranco Veneto - Via M. Podgora / Borgo Vicenza 42	167		
1	3204	9 . 9	723	9	
2	3204		785	8	
2	0512	Tv - Vittorio Veneto - L.Go Med.D'Oro Bortolotto, 1	193		
2	0358	Ro - Ficarolo - Via Giglioli 5/1 - P.Zza Marconi 25	62		
2	0485	-	43		
2	0490	Ud - Tolmezzo - Via Roma 9/A	170		
1	0502		398	22	
2	7731	Ts - Trieste - Via Marconi 6/8	92		
2	0119		76		
2	4378	-	2,727	49	
2	2133	Mo - Modena - Piazza Medaglie D'Oro, 1	69		
3	0523	Mo - Modena - Via M.Buonarroti Snc	20		
2	2272	Mo - Modena - Via Rainusso 130	189	4	
2	0103	Mo - Modena - Via Tabboni 9-11-13 / Viale Fabrizi 21	188		
2	5212	Mo - Modena - Viale Trento E Trieste 13	294		
2	0085	Bo - Bologna - Piazza Della Costituzione 1 - Albergo	24,107	14	
1	4359	Bo - Bologna - Piazza Della Costituzione 2	21,774	195	
2	4359	Bo - Bologna - Piazza Della Costituzione 2	42,067	284	
1	4351	Bo - Bologna - Via Calzoni 8	8,479	82	
2	4351	Bo - Bologna - Via Calzoni 8	2,728	21	
1	3517	Bo - Bologna - Via Dei Fornacia 27 E 31	8,415	5	
2	3517	Bo - Bologna - Via Dei Fornacia 27 E 31	421		
1	4349	Bo - Bologna - Via Del Gomito 1	3,503	124	
2	4349	Bo - Bologna - Via Del Gomito 1	8,439	253	
1	4358	Bo - Bologna - Via Del Pilastro 52	17,308	588	
2			363		
2	7381	Bo - Bologna - Via Delle Lame 114	210		
2	3106	Bo - Bologna - Via Larga 8 - Hotel	15,453	180	
2	3109	Bo - Bologna - Via Larga 8 - Parcheggio	14,961	42	
2	3108	Bo - Bologna - Via Larga 8 - Piastra Commerciale	18,298	264	
1	3105		17,879		
2		Bo - Bologna - Via Larga 8 - Torre	73,119	116	
1	3107		4,434		
2	3107		3,893		
2		Bo - Bologna - Via Larga Fronte Strada	1,781	79	

Total write-downs	Total write-backs	Total depreciation	Current value 31/12/2024	Net Carrying amount 31/12/2024	Depreciation for the year	Value adjustments	Sales and other decreases	Transfers between usage classes
	80	65	700	102	5			
12	62	45	300	69	3			
	343	1,234	2,330	1,728	89			
		207	540	312	16			
					7		159	
		74	211	116	6			
					26		672	
		22	104	35	2			
11_		135	215	158	9			
360		181	835	711	21			
397		194	935	771	22			
		158	212	183	10			
	6	39	112	59	3			
		28	68	41	2			
		109	298	162	8			
		215	540	402	18		0.5	
					6		86	
	46	45	501	73	4			
710		669	2,800	2,723	53			
					3		67	
				-0-			20	
	0-	142	340	183	10			
	81	87	645	180	8			
	78	188	435	280	14		22.22.4	
7.40	27	10.510	22.00.4	21 222	917		23,204	
746	37	10,516	23,994	21,233	736			
1,461	74 408	17,566	44,756	40,990	1,361 382			
		5,484	7,918	8,179				
	123	1,690	2,532	2,629	121			
		2,116 83	5,534 226	8,163 409	257 12			
220	335	1,158	2,868	2,920	105			(602)
726	1,086	3,700	9,132	9,003	291			602
8,489	538	6,002	13,700	17,419	477			002
116	550	600	510	337	25			
110		000	510	55/	21		189	
2,953		6,281	21,800	15,125	507		109	
2,933	+	5,922	15,500	14,507	496			
2,775	+	6,740	20,000	17,953	609			
2,402		6,549	17,094	16,311	559			(1,032)
10,555	+	28,802	75,106	71,804	2,463			1,032
685	+	1,719	4,733	4,330	149			1,002
644		1,548	4,733	3,801	130			
544		237	2,355	1,806	53			

List of properties

Amounts ii	n€k				
Property type (*)	Property code	Net Carr amo Address 31/12/2	ount Increase due	Purchases and other Increases	Write-backs and reversals of impairment losses
2	4298	Bo - Bologna - Via Marziale 17-19-23-31	879	18	
2	4253	Bo - Bologna - Via Mentana 2	1,996	16	
2	0218	Bo - Bologna - Via Procaccini 17/G	164		
2	4310	Bo - Bologna - Via Rolli 7-9	740	5	
2	0325	Bo - Bologna - Via Savigno 1	188		
1	4081	Bo - Bologna - Via Stalingrado 45-53	63,091	849	
2	4081	Bo - Bologna - Via Stalingrado 45-53	7,115	77	
2	2300	Bo - Bologna - Via Ugo Bassi 4-V. Terribilia 4-V. Della Zecca 2	39,553	2,411	
2	4294	Bo - Bologna - Via Zacchi 1-3	518		
2	4257	Bo - Bologna - Via Zago 2/2	595		
2	4356	Bo - Bologna - Viale Majani 2	2,215		
2	4355	Bo - Bologna - Viale Masini 26-56	5,731		
2	0263	Bo - Castel Maggiore - Via Gramsci 192	139	3	
2	4297	Bo - Crespellano - Via 2 Agosto 1980	3,178	26	
2	0088	Bo - San Lazzaro Di Savena - Via Fantini - Via Palazzetti 1 - Albergo	14,259	1,024	
2	0052	Ra - Faenza - Corso Mazzini 54/2	61		
2	2165	Ra - Ravenna - Via Cesarea 11	83		
1	4377	Ra - Ravenna - Via Faentina 106	30		
2	4377	Ra - Ravenna - Via Faentina 106	1,767		
2	0462	Ra - Ravenna - Via Porta Aurea 14	347		
2	2033	Fc - Cesena - Vicolo Cesuola 14	75		
2	4380	Fc - Forli' - Via Pietro Maroncelli 10	5,526	86	
1	0130	Rn - Rimini - Via Roma 102	34		
2	0130	Rn - Rimini - Via Roma 102	71		
2	2153	Pu - Pesaro - Via Ardizi 14	49		
2	4372	An - Ancona - Centro Direzionale Baraccola	717		
1	4138	An - Ancona - Via 29 Settembre 2	213		
2	4382	An - Ancona - Via Mamiani 4-6	1,212		
2	0027	An - Ancona - Via Rismondo 14	102		
2	0356	Fm - Fermo - P.Zza Del Popolo 37	116		
2	0335	Lu - Capannori - Via Delle Poste Snc	149		
2	0449	Pt - Pescia - Via Galeotti 59/61	93		
2	0123	Pt - Pistoia - Via Stadio 6/A	90		
2		Fi - Campi Bisenzio - Via Dei Tintori 11	187		
1	3502	Fi - Firenze - Piazza Della Liberta' 6	62,206	803	
2	3502	Fi - Firenze - Piazza Della Liberta' 6	3,522	38	
4	0526	Fi - Firenze - Posti Auto Parterre Via Madanna Della Tosse 9	2,279		
2	7744	Fi - Firenze - Via Benedetto Marcello 2	48		

	· · · · · · · · · · · · · · · · · · ·							
Total write-downs	Total write-backs	Total depreciation	Current value 31/12/2024	Net Carrying amount 31/12/2024	Depreciation for the year	Value adjustments	Sales and other decreases	Transfers between usage classes
Witte downs	Witte Backs	110	1,160	850	29	adjasaniana	18	0.00000
	493	1,131	2,150	1,921	91		10	
	493	1,131	330	1,921	7			
	5	98	1,100	721	24			
	64	119	320	179	9			
	26,826	56,002	78,450	61,008	2,932			
		5,776	9,100	6,877				
15,601	3,102	6,348	41,050	40,671	315 843			
15,001								
		72	705	501	17 16		F70	
					82		579	
2=0			====	==+0			2,134	
256		773	5,940	5,543	189			
		81	305	135	6			
					83		3,120	
					402		14,881	
	41	37	240	59	3			
5		50	240	79	4			
		19	32	29	1			
		1,069	2,008	1,684	83			
12		223	415	330	17			
		46	191	71	4			
1,032		2,245	5,650	5,439	173			
	26	21	211	32	2			
	54	44	449	68	3			
		30	200	47	2			
					29		688	
					14		199	
429		377	1,380	1,174	37			
	53	45	535	98	4			
11		58	146	111	5			
10		119	190	142	8			
					4		89	
					4		87	
					7		180	
		16,123	63,907	61,109	1,901			
		921	3,693	3,453	107			
		350	2,005	2,279				
<u></u>					3		45	

List of properties

Code Address 31/12/2023 to merger other Increases						ı€k	Amounts ii
2 0383 Fi-Firenze - Via L.II Magnifico 2-Via Toscanelli 1-3 7,324 123 2 0235 Fi-Firenze - Via Lanza 73 120 120 130 130 Fi-Firenze - Via Lanza 73 120 120 130 Fi-Firenze - Via Monaco 6 / Via Ghiacciaie 3 11,085 18 2 0386 Fi-Firenze - Via Ricasoli, 48 3278 11,085 18 2 0402 Fi-Firenze - Via Ricasoli, 48 3278 120 0402 Fi-Firenze - Viale G. Matteotti 60 8,645 384 12 0400 Fi-Firenze - Viale Matteotti 50 / A 899 12 0376 Fi-Firenze - Viale Matteotti 50 / A 899 12 0376 Fi-Firenze - Viale Matteotti 50 / A 899 12 0376 Fi-Firenze - Viale Matteotti 50 / A 899 10	Write-backs and reversals of impairment losses			amount	Address		4.5
2	or unparment tosses			31/12/2023			
1 3501 FI-Firenze-Via Monaco 6 / Via Ghiacciale 3 11,085 18		123	*				
2 0386 Fi-Firenze-Viala Gindateotti 60 8.645 384 2 0402 Fi-Firenze-Viale Gindateotti 50/A 899 2 0376 Fi-Firenze-Viale Matteotti 64-Via Fra' Bartolome 64 6.051 107 2 0369 Fi-Firenze-Viale Matteotti 64-Via Fra' Bartolome 64 6.051 107 2 0369 Fi-Firenze-Viale S. Lavagnini N.7 5.580 79 2 0377 Fi-Firenze-Viale S. Lavagnini N.7 5.580 79 2 0377 Fi-Firenze-Viale S. Lavagnini N.7 5.580 79 2 2160 Fi-Pontassieve - Via Roma 10 47 2 0155 Fi-Sesto Fiorentino- Via Dante 44-46 90 2 0422 Li-Livorno - Via Grande 110 - P.Za Grande 3 232 2 0228 Pi-Cascina- Via Tosco Romagnola 248/E 63 1 0122 Pi-Pisa- Via Manzoni II 1,169 70 1 7532 Pi-Pisa- Via Manzoni II 1,169 70 1 1,7532 Pi-Pisa- Via Manzoni II 46 1,169 3 2 1,266 Pi-Pisa- Via Manzoni II <td></td> <td>10</td> <td></td> <td></td> <td></td> <td></td> <td></td>		10					
2 0402 Fi - Firenze - Viale G. Matteotti 60 8.645 384 2 0400 Fi - Firenze - Viale Matteotti 50/A 899 2 0376 Fi - Firenze - Viale Matteotti 54 - Via Fra' Bartolomeo 64 6.051 107 2 0369 Fi - Firenze - Viale S. Lavagnini N. 3-5 1.650 21 2 0377 Fi - Firenze - Viale S. Lavagnini N. 7 5.580 79 2 2 160 Fi - Pontassieve - Via Roma 10 47 2 0155 Fi - Sesto Fiorentino - Via Dante 44-46 90 90 90 90 90 90 90 90 90 90 90 90 90		18			,		
2 0.400 Fi-Firenze-Viale Matteotti 5g/A 899 2 0.376 Fi-Firenze-Viale Matteotti 6g - Via Fra' Bartolomeo 64 6,051 107 2 0.369 Fi-Firenze-Viale S. Lavagnini N. 3-5 1,650 21 2 0.377 Fi-Firenze-Viale S. Lavagnini N. 7 5,580 79 2 2.160 Fi-Pontassieve-Via Roma 10 47 2 0.155 Fi-Sesto Fiorentino- Via Dante 44-46 90 2 0.422 Li-Livorno- Via Grande 110- P.Za Grande 3 232 2 2.028 Pi-Cascina - Via Tosco Romagnola 248/E 63 1 0.122 Pi-Pisa- Via Manzoni 11 1,169 70 1 7532 Pi-Posa- Via Puccini 14 169 3 2 2.162 Pi-Pontedera - Via Aurelio Saffi 4 46 46 2 0.456 Pi-Pontedera - Via Aurelio Saffi 4 46 46 2 0.456 Pi-Pontedera - Via Aurelio Saffi 4 377 5 2 0.456 Pi-Pontedera - Via Aurelio Saffi 4 377 5 2 0.456 Pi-Pontedera - Via Della Misericordia 22		20.4					
2 0376 Fi-Firenze - Viale Matteotti 64 - Via Fra' Bartolomeo 64 6,051 107 2 0369 Fi-Firenze - Viale S. Lavagnini N. 3-5 1,650 21 2 0377 Fi-Firenze - Viale S. Lavagnini N. 7 5,580 79 2 2007 Fi-Fontassieve - Via Roma 10 47 2 0155 Fi-Sesto Fiorentino - Via Dante 44-46 90 2 0422 Li - Livorno - Via Grande 110 - P. Za Grande 3 232 2 2028 Pi- Cascina - Via Tosco Romagnola 248/E 63 1 0122 Pi- Pisa - Via Manzoni 11 1,169 70 1 17532 Pi - Pisa - Via Puccini 14 169 3 2 2162 Pi - Pontedera - Via Aurelio Saffi 4 46 169 3 2 19 - Pontedera - Via Della Misericordia 22 110		384				· ·	
2 0369 Fi-Firenze-Viale S. Lavagnini N. 3-5 1,650 21 2 0377 Fi-Firenze - Viale S. Lavagnini N. 7 5,580 79 2 2160 Fi-Pontassieve - Via Roma 10 47 2 0155 Fi-Sesto Fiorentino - Via Dante 44-46 90 2 0422 Li - Livorno - Via Grande 110 - P.Za Grande 3 232 2 2028 Pi-Cascina - Via Tosco Romagnola 248/E 63 1 0122 Pi-Pisa - Via Manzoni 11 1,169 70 1 7532 Pi-Pisa - Via Munzoni 14 169 3 2 2162 Pi-Pontedera - Via Aurelio Saffi 4 46 46 2 20450 Pi-Pontedera - Via Della Misericordia 22 110 10 1 2004 Ar - Arezzo - Via Xxx Aprile 18/34 377 5 2 0453 Si - Poggilbonsi - Via XX Settembre 58 114 2 0453 Si - Poggilbonsi - Via XX Settembre 58 114 2 0450 Gr - Follonica - Via Tacca 8 169 2 0450 Po - Prato - Via Tacca 8 169 2 04		107			·		
2 0377 Fi-Firenze-Viale S. Lavagnini N.7 5,580 79 2 2160 Fi- Pontassieve - Via Roma 10 47 2 0155 Fi- Sesto Fiorentino - Via Dante 44-46 90 2 0422 Li - Livorno - Via Grande 110 - P.Za Grande 3 232 2 2028 Pi- Cascina - Via Tosco Romagnola 248/E 63 1 0122 Pi- Pisa - Via Manzoni 11 1,169 70 1 7532 Pi - Pisa - Via Puccini 14 169 3 2 2162 Pi - Pontedera - Via Aurelio Saffi 4 46 46 2 0456 Pi - Pontedera - Via Aurelio Saffi 4 46 46 2 0456 Pi - Pontedera - Via Xu Arprile 18/34 377 5 2 0453 Si - Poggibonsi - Via Xx Settembre 58 114 114 2 0405 Gr - Follonica - Via Santini N.7/C 53 169 2 0426 Po - Prato - Via Tacca 8 169 169 2 0446 Pg - Perugia - Via Cortonese Ang. Via Romeo Gallenga 120 166 13 2 0446 Pg - Spoleto - Via Filaminia,							
2 2160 Fi - Pontassieve - Via Roma 10 47 2 0155 Fi - Sesto Fiorentino - Via Dante 44-46 90 2 0422 Li - Livorno - Via Grande 110 - P.Za Grande 3 232 2 2028 Pi - Cascina - Via Tosco Romagnola 248/E 63 1 0122 Pi - Pisa - Via Manzoni 11 11,69 70 1 7532 Pi - Pisa - Via Manzoni 11 169 3 2 2162 Pi - Pontedera - Via Aurelio Saffi 4 46 46 2 0456 Pi - Pontedera - Via Della Misericordia 22 110 10 1 2004 Ar - Arezzo - Via Xxv Aprile 18/34 377 5 2 0453 Si - Poggibonsi - Via Xx Settembre 58 114 2 0453 Si - Polonlica - Via Santini N. 7/C 53 2 0450 Fo - Prato - Via Tacca 8 169 2 0450 Po - Prato - Via Tacca 8 169 2 0450 Pg - Perugia - Via Cortonese Ang. Via Romeo Gallenga 120 166 2 0451 Pg - Spoleto - Via Flaminia, 3 113 2 0129 Ri -					6		
2 0155 Fi - Sesto Fiorentino - Via Dante 44-46 90 2 0422 Li - Livorno - Via Grande 110 - P. Za Grande 3 232 2 2028 Pi - Cascina - Via Tosco Romagnola 248/E 63 1 0122 Pi - Pisa - Via Manzoni 11 1,169 70 1 7532 Pi - Pisa - Via Puccini 14 169 3 2 2162 Pi - Pontedera - Via Aurelio Saffi 4 46 46 2 0456 Pi - Pontedera - Via Della Misericordia 22 110 10 1 2004 Ar - Arezzo - Via Xxv Aprile 18/34 377 5 2 0456 Pi - Pontedera - Via Della Misericordia 22 110 1 2004 Ar - Arezzo - Via Xxv Aprile 18/34 377 5 2 0455 Si - Pogisionsi - Via Xxx Settembre 58 114 2 0453 Si - Pogisionsi - Via Xxx Settembre 58 114 2 0453 Si - Pogisionsi - Via Santini N. 7/C 53 2 0126 Po - Prato - Via Tacca 8 169 2 0450 Pg - Perugia - Via Cortonese Ang. Via Romeo Gallenga 120 166		/9			-		
2 0422 Li - Livorno - Via Grande 110 - P.Za Grande 3 232 2 2028 Pi - Cascina - Via Tosco Romagnola 248/E 63 1 0122 Pi - Pisa - Via Manzoni 11 1,169 70 1 7532 Pi - Pisa - Via Puccini 14 169 3 2 2162 Pi - Pontedera - Via Aurelio Saffi 4 46 2 0456 Pi - Pontedera - Via Della Misericordia 22 110 1 2004 Ar - Arezzo - Via Xxv Aprile 18/34 377 5 2 0453 Si - Poggibonsi - Via Xxx Settembre 58 114 144 2 0403 Gr - Follonica - Via Santini N. 7/C 53 5 2 0126 Po - Prato - Via Tacca 8 169 169 2 0446 Pg - Perugia - Via Cortonese Ang. Via Romeo Gallenga 120 166 166 2 0448 Pg - Spoleto - Via Flaminia, 3 113 113 2 0129 Ri - Rieti - Via Delle Orchidee 9 63 3 3 3029 Rm - Roma - Castelnuovo Di Porto 3.420 2 0134 Rm - Roma - Piazza Esquilino 12 / Via Farini							
2 2028 Pi-Cascina - Via Tosco Romagnola 248/E 63 1 0122 Pi-Pisa - Via Manzoni 11 1,169 70 1 7532 Pi-Pisa - Via Puccini 14 169 3 2 2162 Pi-Pontedera - Via Aurelio Saffi 4 46 2 0456 Pi-Pontedera - Via Della Misericordia 22 110 1 2004 Ar - Arezzo - Via Xxv Aprile 18/34 377 5 2 0453 Si - Poggibonsi - Via Xx Settembre 58 114 2 0405 Gr - Follonica - Via Santini N. 7/C 53 2 0126 Po - Prato - Via Tacca 8 169 2 0446 Pg - Perugia - Via Cortonese Ang. Via Romeo Gallenga 120 166 2 0448 Pg - Spoleto - Via Flaminia, 3 113 2 0129 Ri - Rieti - Via Delle Orchidee 9 63 3 3029 Rm - Roma - Castelnuovo Di Porto 3,420 2 0134 Rm - Roma - Piazza Esquilino 12 / Via Farini 17 32,985 52 2 4361 Rm - Roma - Piazza Esquilino 12 / Via Farini 17 2,538 3 1 4272 </td <td></td> <td></td> <td></td> <td></td> <td></td> <td></td> <td></td>							
1 0122 Pi- Pisa - Via Manzoni 11 1,169 70 1 7532 Pi- Pisa - Via Puccini 14 169 3 2 2162 Pi- Pontedera - Via Aurelio Saffi 4 46 2 0456 Pi- Pontedera - Via Della Misericordia 22 110 1 2004 Ar - Arezzo - Via Xxv Aprile 18/34 377 5 2 0453 Si - Poggibonsi - Via Xx Settembre 58 114 2 0405 Gr - Follonica - Via Santini N.7/C 53 2 0126 Po - Prato - Via Tacca 8 169 2 0446 Pg - Perugia - Via Cortonese Ang. Via Romeo Gallenga 120 166 2 0448 Pg - Spoleto - Via Flaminia, 3 113 2 0129 Ri - Rieti - Via Delle Orchidee 9 63 3 3029 Rm - Roma - Castelnuovo Di Porto 3.420 2 0134 Rm - Roma - Piazza Esquilino 12/Via Farini 17 32.985 52 2 4361 Rm - Roma - Piazza Esquilino 12/Via Farini 15 32.913 56 2 4272 Rm - Roma - Piazza Esquilino 5/Via Farini 15 8.268 11						· ·	
1 7532 Pi-Pisa-Via Puccini 14 169 3 2 2162 Pi-Pontedera - Via Aurelio Saffi 4 46 2 0456 Pi-Pontedera - Via Della Misericordia 22 110 1 2004 Ar - Arezzo - Via Xxv Aprile 18/34 377 5 2 0453 Si - Poggibonsi - Via Xx Settembre 58 114 2 0405 Gr - Follonica - Via Santini N.7/C 53 2 0126 Po - Prato - Via Tacca 8 169 2 0446 Pg - Perugia - Via Cortonese Ang. Via Romeo Gallenga 120 166 2 0483 Pg - Spoleto - Via Flaminia, 3 113 2 0129 Ri - Rieti - Via Delle Orchidee 9 63 3 3029 Rm - Roma - Castelnuovo Di Porto 3.420 2 0134 Rm - Roma - Piazza Esquilino 12/Via Farini 17 32,985 52 2 4361 Rm - Roma - Piazza Esquilino 12/Via Farini 17 2,538 3 1 4272 Rm - Roma - Piazza Esquilino 5/Via Farini 5 32,913 56 2 4272 Rm - Roma - Piazza Esquilino 5/Via Farini 5 8,268 11			-		<u> </u>		
2 2162 Pi-Pontedera - Via Aurelio Saffi 4 46 2 0456 Pi-Pontedera - Via Della Misericordia 22 110 1 2004 Ar-Arezzo - Via Xxv Aprile 18/34 377 5 2 0453 Si-Poggibonsi - Via Xx Settembre 58 114 2 0405 Gr-Follonica - Via Santini N.7/C 53 2 0126 Po-Prato - Via Tacca 8 169 2 0446 Pg-Perugia - Via Cortonese Ang. Via Romeo Gallenga 120 166 2 0483 Pg-Spoleto - Via Flaminia, 3 113 2 0129 Ri-Rieti - Via Delle Orchidee 9 63 3 3029 Rm-Roma - Castelnuovo Di Porto 3.420 2 0134 Rm-Roma - P.Za Monte Gennaro 16-16/A 226 1 4361 Rm-Roma - Piazza Esquilino 12/Via Farini 17 32,985 52 2 4361 Rm-Roma - Piazza Esquilino 15/Via Farini 15 32,913 56 2 4272 Rm-Roma - Piazza Esquilino 5/Via Farini 5 8,268 11 2 0089 Rm-Roma - Piazza Esquilino 5/Via Farini 5 8,268 11 2							1
2 0456 Pi - Pontedera - Via Della Misericordia 22 110 1 2004 Ar - Arezzo - Via Xxv Aprile 18/34 377 5 2 0453 Si - Poggibonsi - Via Xx Settembre 58 114 2 0405 Gr - Follonica - Via Santini N. 7/C 53 2 0126 Po - Prato - Via Tacca 8 169 2 0446 Pg - Perugia - Via Cortonese Ang. Via Romeo Gallenga 120 166 2 0483 Pg - Spoleto - Via Flaminia, 3 113 2 0129 Ri - Rieti - Via Delle Orchidee 9 63 3 3029 Rm - Roma - Castelnuovo Di Porto 3.420 2 0134 Rm - Roma - P.Za Monte Gennaro 16-16/A 226 1 4361 Rm - Roma - Piazza Esquilino 12 / Via Farini 17 32.985 52 2 4361 Rm - Roma - Piazza Esquilino 12 / Via Farini 17 2.538 3 1 4272 Rm - Roma - Piazza Esquilino 5 / Via Farini 5 32.913 56 2 4272 Rm - Roma - Piazza Esquilino 5 / Via Farini 5 8,268 11 2 0089 Rm - Roma - Piazza Priscilla 4 5,651		3					
1 2004 Ar - Arezzo - Via Xxv Aprile 18/34 377 5 2 0453 Si - Poggibonsi - Via Xx Settembre 58 114 2 0405 Gr - Follonica - Via Santini N. 7/C 53 2 0126 Po - Prato - Via Tacca 8 169 2 0446 Pg - Perugia - Via Cortonese Ang. Via Romeo Gallenga 120 166 2 0483 Pg - Spoleto - Via Flaminia, 3 113 2 0129 Ri - Rieti - Via Delle Orchidee 9 63 3 3029 Rm - Roma - Castelnuovo Di Porto 3.420 2 0134 Rm - Roma - P.Za Monte Gennaro 16-16/A 226 1 4361 Rm - Roma - Piazza Esquilino 12 /Via Farini 17 32,985 52 2 4361 Rm - Roma - Piazza Esquilino 12 /Via Farini 17 2,538 3 1 4272 Rm - Roma - Piazza Esquilino 5/Via Farini 5 32,913 56 2 4272 Rm - Roma - Piazza Esquilino 5/Via Farini 5 8,268 11 2 0089 Rm - Roma - Piazza Priscilla 4 5,651 1,083 2 0293 Rm - Roma - Roma - Via Ciro Menotti 24 76							
2 0453 Si - Poggibonsi - Via Xx Settembre 58 114 2 0405 Gr - Follonica - Via Santini N.7/C 53 2 0126 Po - Prato - Via Tacca 8 169 2 0446 Pg - Perugia - Via Cortonese Ang. Via Romeo Gallenga 120 166 2 0483 Pg - Spoleto - Via Flaminia, 3 113 2 0129 Ri - Rieti - Via Delle Orchidee 9 63 3 3029 Rm - Roma - Castelnuovo Di Porto 3.420 2 0134 Rm - Roma - P.Za Monte Gennaro 16-16/A 226 1 4361 Rm - Roma - Piazza Esquilino 12 / Via Farini 17 32,985 52 2 4361 Rm - Roma - Piazza Esquilino 12 / Via Farini 17 2,538 3 1 4272 Rm - Roma - Piazza Esquilino 5 / Via Farini 5 32,913 56 2 4272 Rm - Roma - Piazza Esquilino 5 / Via Farini 5 8,268 11 2 0089 Rm - Roma - Piazza Priscilla 4 5,651 1,083 2 0293 Rm - Roma - Roma - Via Ciro Menotti 24 761							2
2 0405 Gr - Follonica - Via Santini N.7/C 53 2 0126 Po - Prato - Via Tacca 8 169 2 0446 Pg - Perugia - Via Cortonese Ang. Via Romeo Gallenga 120 166 2 0483 Pg - Spoleto - Via Flaminia, 3 113 2 0129 Ri - Rieti - Via Delle Orchidee 9 63 3 3029 Rm - Roma - Castelnuovo Di Porto 3,420 2 0134 Rm - Roma - P.Za Monte Gennaro 16-16/A 226 1 4361 Rm - Roma - Piazza Esquilino 12 / Via Farini 17 32,985 52 2 4361 Rm - Roma - Piazza Esquilino 12 / Via Farini 17 2,538 3 1 4272 Rm - Roma - Piazza Esquilino 5 / Via Farini 5 32,913 56 2 4272 Rm - Roma - Piazza Esquilino 5 / Via Farini 5 8,268 11 2 0089 Rm - Roma - Piazza Priscilla 4 5,651 1,083 2 0293 Rm - Roma - Roma - Via Ciro Menotti 24 761		5	377		·		1
2 0126 Po-Prato-Via Tacca 8 169 2 0446 Pg-Perugia - Via Cortonese Ang. Via Romeo Gallenga 120 166 2 0483 Pg-Spoleto - Via Flaminia, 3 113 2 0129 Ri- Rieti - Via Delle Orchidee 9 63 3 3029 Rm-Roma - Castelnuovo Di Porto 3,420 2 0134 Rm-Roma - P.Za Monte Gennaro 16-16/A 226 1 4361 Rm-Roma - Piazza Esquilino 12 /Via Farini 17 32,985 52 2 4361 Rm-Roma - Piazza Esquilino 12 /Via Farini 17 2,538 3 1 4272 Rm-Roma - Piazza Esquilino 5/Via Farini 5 32,913 56 2 4272 Rm-Roma - Piazza Esquilino 5/Via Farini 5 8,268 11 2 0089 Rm-Roma - Piazza Esquilino 5/Via Farini 5 8,268 11 2 0293 Rm-Roma - Roma - Via Ciro Menotti 24 761			-				2
2 0446 Pg - Perugia - Via Cortonese Ang. Via Romeo Gallenga 120 166 2 0483 Pg - Spoleto - Via Flaminia, 3 113 2 0129 Ri - Rieti - Via Delle Orchidee 9 63 3 3029 Rm - Roma - Castelnuovo Di Porto 3,420 2 0134 Rm - Roma - P. Za Monte Gennaro 16-16/A 226 1 4361 Rm - Roma - Piazza Esquilino 12 / Via Farini 17 32,985 52 2 4361 Rm - Roma - Piazza Esquilino 12 / Via Farini 17 2,538 3 1 4272 Rm - Roma - Piazza Esquilino 5 / Via Farini 5 32,913 56 2 4272 Rm - Roma - Piazza Esquilino 5 / Via Farini 5 8,268 11 2 0089 Rm - Roma - Piazza Priscilla 4 5,651 1,083 2 0293 Rm - Roma - Roma - Via Ciro Menotti 24 761			53				2
2 0483 Pg-Spoleto - Via Flaminia, 3 113 2 0129 Ri - Rieti - Via Delle Orchidee 9 63 3 3029 Rm - Roma - Castelnuovo Di Porto 3,420 2 0134 Rm - Roma - P.Za Monte Gennaro 16-16/A 226 1 4361 Rm - Roma - Piazza Esquilino 12 / Via Farini 17 32,985 52 2 4361 Rm - Roma - Piazza Esquilino 12 / Via Farini 17 2,538 3 1 4272 Rm - Roma - Piazza Esquilino 5 / Via Farini 5 32,913 56 2 4272 Rm - Roma - Piazza Esquilino 5 / Via Farini 5 8,268 11 2 0089 Rm - Roma - Piazza Esquilino 5 / Via Farini 5 8,268 11 2 0089 Rm - Roma - Piazza Priscilla 4 5,651 1,083 2 0293 Rm - Roma - Roma - Via Ciro Menotti 24 761			169		Po - Prato - Via Tacca 8	0126	2
2 0129 Ri - Rieti - Via Delle Orchidee 9 63 3 3029 Rm - Roma - Castelnuovo Di Porto 3,420 2 0134 Rm - Roma - P.Za Monte Gennaro 16-16/A 226 1 4361 Rm - Roma - Piazza Esquilino 12 /Via Farini 17 32,985 52 2 4361 Rm - Roma - Piazza Esquilino 12 /Via Farini 17 2,538 3 1 4272 Rm - Roma - Piazza Esquilino 5/Via Farini 5 32,913 56 2 4272 Rm - Roma - Piazza Esquilino 5/Via Farini 5 8,268 11 2 0089 Rm - Roma - Piazza Priscilla 4 5,651 1,083 2 0293 Rm - Roma - Roma - Via Ciro Menotti 24 761			166		Pg - Perugia - Via Cortonese Ang. Via Romeo Gallenga 120	0446	2
3 3029 Rm-Roma-Castelnuovo Di Porto 3,420 2 0134 Rm-Roma-P.Za Monte Gennaro 16-16/A 226 1 4361 Rm-Roma-Piazza Esquilino 12/Via Farini 17 32,985 52 2 4361 Rm-Roma-Piazza Esquilino 12/Via Farini 17 2,538 3 1 4272 Rm-Roma-Piazza Esquilino 5/Via Farini 5 32,913 56 2 4272 Rm-Roma-Piazza Esquilino 5/Via Farini 5 8,268 11 2 0089 Rm-Roma-Piazza Priscilla 4 5,651 1,083 2 0293 Rm-Roma-Roma-Via Ciro Menotti 24 761			113		Pg - Spoleto - Via Flaminia, 3	0483	2
2 0134 Rm-Roma-P.Za Monte Gennaro 16-16/A 226 1 4361 Rm-Roma-Piazza Esquilino 12 /Via Farini 17 32,985 52 2 4361 Rm-Roma-Piazza Esquilino 12 /Via Farini 17 2,538 3 1 4272 Rm-Roma-Piazza Esquilino 5/Via Farini 5 32,913 56 2 4272 Rm-Roma-Piazza Esquilino 5/Via Farini 5 8,268 11 2 0089 Rm-Roma-Piazza Priscilla 4 5,651 1,083 2 0293 Rm-Roma-Roma-Via Ciro Menotti 24 761			63		Ri - Rieti - Via Delle Orchidee 9	0129	2
1 4361 Rm-Roma-Piazza Esquilino 12 /Via Farini 17 32,985 52 2 4361 Rm-Roma-Piazza Esquilino 12 /Via Farini 17 2,538 3 1 4272 Rm-Roma-Piazza Esquilino 5/Via Farini 5 32,913 56 2 4272 Rm-Roma-Piazza Esquilino 5/Via Farini 5 8,268 11 2 0089 Rm-Roma-Piazza Priscilla 4 5,651 1,083 2 0293 Rm-Roma-Roma-Via Ciro Menotti 24 761			3,420		Rm - Roma - Castelnuovo Di Porto	3029	3
2 4361 Rm-Roma-Piazza Esquilino 12/Via Farini 17 2,538 3 1 4272 Rm-Roma-Piazza Esquilino 5/Via Farini 5 32,913 56 2 4272 Rm-Roma-Piazza Esquilino 5/Via Farini 5 8,268 11 2 0089 Rm-Roma-Piazza Priscilla 4 5,651 1,083 2 0293 Rm-Roma-Roma-Via Ciro Menotti 24 761			226		Rm - Roma - P.Za Monte Gennaro 16-16/A	0134	2
1 4272 Rm-Roma-Piazza Esquilino 5/Via Farini 5 32,913 56 2 4272 Rm-Roma-Piazza Esquilino 5/Via Farini 5 8,268 11 2 0089 Rm-Roma-Piazza Priscilla 4 5,651 1,083 2 0293 Rm-Roma - Roma - Via Ciro Menotti 24 761		52	32,985		Rm - Roma - Piazza Esquilino 12 / Via Farini 17	4361	1
2 4272 Rm-Roma-Piazza Esquilino 5/Via Farini 5 8,268 11 2 0089 Rm-Roma-Piazza Priscilla 4 5,651 1,083 2 0293 Rm-Roma-Roma - Via Ciro Menotti 24 761		3	2,538		Rm - Roma - Piazza Esquilino 12 /Via Farini 17	4361	2
2 0089 Rm-Roma-Piazza Priscilla 4 5,651 1,083 2 0293 Rm-Roma-Roma-Via Ciro Menotti 24 761		56	32,913		Rm - Roma - Piazza Esquilino 5/Via Farini 5	4272	1
2 0293 Rm - Roma - Roma - Via Ciro Menotti 24 761		11	8,268		Rm - Roma - Piazza Esquilino 5/Via Farini 5	4272	2
		1,083	5,651		Rm - Roma - Piazza Priscilla 4	0089	2
			761		Rm - Roma - Roma - Via Ciro Menotti 24	0293	2
2 0469 Rm - Roma - Via Aladino Govoni, 24/43 58,346 1,806		1,806	58,346		Rm - Roma - Via Aladino Govoni, 24/43	0469	2
2 2172 Rm-Roma-Via Castellini, 13 308			308		Rm - Roma - Via Castellini, 13	2172	2
3 3061 Rm-Roma-Via Della Cesarina 3 3,590			3,590		Rm - Roma - Via Della Cesarina 3	3061	3
2 0091 Rm-Roma-Via Paisiello 40 4,036 555		555			Rm - Roma - Via Paisiello 40	0091	2
2 0145 Rm-Roma-Via R.Da Forli' 4 77		_	77		Rm - Roma - Via R.Da Forli' 4	0145	2
2 0090 Rm-Roma-Via Tevere 31 661					Rm - Roma - Via Tevere 31	0090	2
3 0524 Rm - Roma - Via Tor Carbone - Parco Appia Antica Snc 8			8		Rm - Roma - Via Tor Carbone - Parco Appia Antica Snc	0524	3
3 2171 Rm-Roma-Via Tor Di Quinto Snc 421			+				
1 0440 Na - Napoli - Centro Direzionale Lotto C2 3,083 87		87	*				
2 0440 Na - Napoli - Centro Direzionale Lotto C2 2,186 14		·			•		2
3 2213 Sa - Vietri Sul Mare - Via Vietri Snc		.,	,		·		

				Not Constant				T C
Total write-downs	Total write-backs	Total depreciation	Current value 31/12/2024	Net Carrying amount 31/12/2024	Depreciation for the year	Value adjustments	Sales and other decreases	Transfers between usage classes
WITTE-UOWIIS	WITTE-Dacks	Total depreciation	31/12/2024	31/12/2024	tile year	aujustillelits	7,446	Classes
		60	360	115	5		7,440	
		00	300	115	283		10,820	
					75		3,203	
					158		8,871	
					21		877	
					120		6,038	
					34		1,637	
					99		5,561	
							47	
	72	55	470	86	4			
8		226	260	218	13			
14		39	124	60	3			
	20	528	1,660	1,189	50			
					6		167	
	36	28	140	44	2			
	13	71	160	105	5			
23	_	146	525	367	15			
	3	73	248	108	5			
	10.4	102	F7F	161	2		51	
	104	103 85	575	158	7			
		95	235	150	4		109	
					1		62	
972			2,970	3,420	'	450	02	
3/2			2,570	3,420	9		217	
	3,379	16,271	43,425	31,982	1,056		,	
	264	950	3,025	2,466	75			
	16,278	17,794	48,897	31,915	1,054			
	4,147	4,048	11,638	8,022	257			
					157		6,578	
							761	
					1,151		59,001	
					11		297	
1,273			3,560	3,590				
204		303	4,730	4,458	133			
	23	47	221	74	4			
		39	650	643	18			
			17	8			_	
			89	32			389	
					118		3,053	
					83		2,118	

List of properties

Amounts in €k

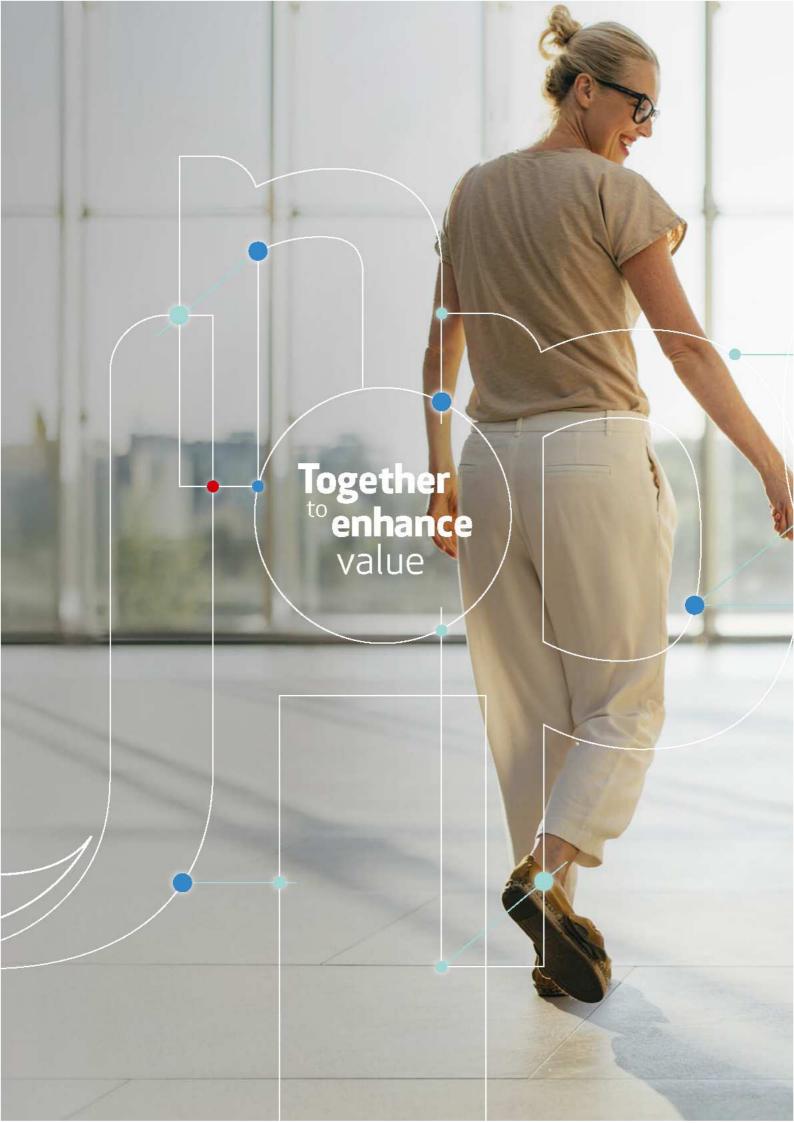
5

Property type (*)	Property code	Net Carrying amount Address 31/12/2023	Increase due to merger	Purchases and other Increases	Write-backs and reversals of impairment losses
2	0047	Ch - Chieti - Viale Europa 43	62		
2	0077	Le - Lecce - Via Cesare Battisti 28	69		
1	0012	Rc - Reggio Calabria - Via Ibico 1	397	124	
2	4369	Tp - Marsala - Via Salemi 15	75		
2	4362	Me - Messina - Via Xxvii Luglio 195	1,741		
1	1004	Ct - Catania - Corso Italia 72	644	3	
2	0338	Ct - Catania - Sicilia 48/56 - Rizzo 29 - Puccini 28	2		
1	0233	Ct - Catania - Via G. Castorina 43	57	1	
1	0002	Ct - Catania - Via Torino 73	683	21	
1	1003	Ca - Cagliari - Viale Diaz 29	1,181	9	
2	3020	Ca - Villasimius - Localita' Campulongu Snc	4,940	14	
2	0486	Ot - Tempio Pausania - Via S. Lorenzo 21	39		
3	0557	Es - Estero - Lago Esperanza De Alicudia			
		GRAND TOTAL	1,140,849	43,740	
		TOTAL PROPERTY FOR CORPORATE BUSINESS	523,596	29,911	
		TOTAL PROPERTY FOR USE BY THIRD PARTIES	605,751	13,829	
		TOTAL OTHER PROPERTY	9,223		
		TOTAL OTHER PROPERTY RIGHTS	2,279		
·		FIXED ASSETS IN PROGRESS AND PAYMENTS ON ACCOUNT			

(*) Property type

- 1 = Property for corporate business
- 2 = Property for use by third parties
- 3 = Other property
- 4 = Other property rights
- 5 = Fixed assets in progress and payments on account

Transfers between usage classes	Sales and other decreases	Value adjustments	Depreciation for the year	Net Carrying amount 31/12/2024	Current value 31/12/2024	Total depreciation	Total write-backs	Total write-downs
	60		2					
	67		3					
			22	499	465	300	14	
			3	72	100	37		27
			96	1,644	1,980	1,736		3,502
			43	604	1,560	820	49	
				2	5	1		
	47		10					
			86	619	2,160	2,251		
			58	1,131	2,195	819	26	
	6		178	4,769	4,930	1,612		14,686
			2	37	69	25		
					2			11
	250,082	450	36,616	897,441	1,052,692	383,019	63,210	78,568
(1,682)	41,759		18,733	491,333	587,131	236,435	51,550	13,051
1,682	207,859		17,883	395,070	455,015	146,234	11,660	63,132
	464	450		8,759	8,541			2,385
				2,279	2,005	350		







STATEMENT ON THE FINANCIAL STATEMENTS IN ACCORDANCE WITH ART. 81-ter OF CONSOB REGULATION NO. 11971 OF 14 MAY 1999 AND SUBSEQUENT AMENDMENTS AND ADDITIONS

- The undersigned, Matteo Laterza, as Chief Executive Officer, and Luca Zaccherini, as Manager in charge of financial reporting of Unipol Assicurazioni S.p.A., hereby certify, also taking into account the provisions of Art. 154-bis, paragraphs 3 and 4 of Legislative Decree no. 58 of 24 February 1998:
 - · the adequacy in relation to the characteristics of the company and
 - · the effective application,

of the administrative and accounting procedures for preparation of the financial statements for the period 1 January 2024-31 December 2024.

- 2. The assessment of the adequacy of the administrative and accounting procedures for preparing the financial statements at 31 December 2024 is based on a process defined by Unipol Assicurazioni S.p.A., inspired by the COSO Framework (Internal Control Integrated Framework, issued by the Committee of Sponsoring Organisations of the Treadway Commission), internationally recognised as the reference standards for the implementation and evaluation of internal control systems.
- 3. It is also certified that:
 - 3.1. The financial statements at 31 December 2024:
 - were prepared in compliance with provisions of the Civil Code and the national accounting principles approved by the OIC (Italian Accounting Standards Setter);
 - correspond to the book results and accounting records;
 - are suitable to provide a true and fair view of the equity, economic and financial situation of the issuer;
 - 3.2. the management report includes a reliable analysis of the performance and of the operating result, and of the situation of the issuer, together with a description of the main risks and uncertainties to which it is exposed.

Bologna, 27 March 2025

The Chief Executive Officer

Matteo Laterza

The Manager in charge of financial reporting

Luca Zaccherini

Unipol Assicurazioni S.p.A.

Sede Legale: via Stalingrado, 45 - 40128 Bologna (Italia) - unipol@pec.unipol.it - tel. +39 0515076111 - fax +39 0515076666 Capitale sociale i.v. Euro 3,365,292,408,03 - Registro delle Imprese di Bologna, C.F. 00284,160371 - P. IVA 037,40811207 - R.E.A. 160304 Società iscritta all'Albo Imprese di Assicurazione Riassicurazione Sez. I al numero 1.00183 Capogruppo del Gruppo Assicurativo Unipol iscritto all'Albo delle società capogruppo al n. 0.46 unipol.com - unipol.it





Board of Statutory Auditors' Report to the Shareholders' Meeting of Unipol Assicurazioni S.p.A., prepared pursuant to Art. 153 of Italian Legislative Decree no. 58/1998

Dear Shareholders,

In the year ending 31 December 2024, the Board of Statutory Auditors carried out the activities within its competence, also acting as Internal Control and Audit Committee, pursuant to the applicable legal and regulatory provisions⁴, taking into account the Rules of Conduct of the Consiglio Nazionale dei Dottori Commercialisti e degli Esperti Contabili (National Institute of Chartered Accountants), the communications issued by CONSOB at this regard (in particular, communication no. DEM/1025564 of 6 April 2001 as amended), as well as the instructions laid out in the Corporate Governance Code for listed companies ("Corporate Governance Code").

In compliance with Art. 153 of Italian Legislative Decree no. 58 of 24 February 1998 ("Consolidated Law on Finance" or "TUF"), the Board of Statutory Auditors therefore reports on its supervisory activity.

This Report takes into account the merger by incorporation (the "Merger") of UnipolSai Assicurazioni S.p.A. ("UnipolSai") and the intermediate holding companies Unipol Finance S.r.I., UnipolPart I S.p.A. and Unipol Investment S.p.A. into Unipol Gruppo S.p.A. - which as a result took the name Unipol Assicurazioni S.p.A. ("Unipol" or the "Company") - which became legally effective as of 31 December 2024. The Merger became retroactively effective for accounting and tax purposes as of 1 January 2024. As a result of the Merger and starting from its effective date, Unipol assumed the status of insurance and reinsurance company leading the Unipol Insurance Group.

 Preliminary information regarding the legal provisions governing the preparation of the Financial Statements, the Consolidated Financial Statements and the Sustainability Reporting of Unipol Assicurazioni S.p.A. at 31 December 2024

The draft financial statements (the "Financial Statements" or "Separate Financial Statements") presented to you show the management activity carried out during the year and the equity, economic and financial situation of Unipol at 31 December 2024, taking into account the Merger, after which Unipol took over all authorisations for the exercise of insurance and reinsurance activities previously held by the merged entity UnipolSai. As a result, the Financial Statements were prepared in compliance with statutory regulations and the specific regulations of the insurance sector and, specifically, they have been drawn up in compliance with the provisions set forth under Title VIII of Italian Legislative Decree 209 of 7 September 2005 ("Private Insurance Code" or "CAP"), Italian Legislative Decree 173 of 26 May 1997 and ISVAP Regulation no. 22 of 4 April 2008 (the "ISVAP Regulation no. 22/2008") as amended, and implementing the instructions issued on the subject by the Supervisory Authority. For all matters not explicitly regulated by sector regulations, the Company referred to the general rules regarding financial statements provided by the Italian Civil Code and the accounting standards issued by the Italian Accounting Standards Setter (OIC). In this regard, note that during 2024 no significant new accounting regulations entered into force for Unipol, nor were any voluntary changes made to accounting standards applied previously by Unipol and by the other companies participating in the Merger.

In particular, please refer to Regulation no. 38 issued by IVASS on 3 July 2018 (the "IVASS Regulation 38/2018").

⁵ Companies wholly owned by Unipol which in turn held equity investments in UnipolSai.

Unipol which, at the date of preparation of this Report, qualifies as an issuer of financial instruments listed on regulated markets and, as a result of the Merger, an insurance and reinsurance company leading the Unipol Insurance Group, prepares the consolidated financial statements (the "Consolidated Financial Statements") pursuant to Art. 154-ter of the Consolidated Law on Finance and ISVAP Regulation no. 7 of 13 July 2007 (the "ISVAP Regulation 7/2007") as amended, in compliance with the IAS/IFRS international accounting standards issued by the International Accounting Standards Board ("IASB") and endorsed by the European Union, having regard to the relative interpretations issued by the International Financial Reporting Interpretations Committee (the "IFRIC"), in accordance with the provisions of EU Regulation no. 1606/2002, in force at the closing date of the Financial Statements, as specified in more detail in paragraph 11 of this Report. The measurement criteria were adopted on the basis of going concern assumptions, in application of the principles of accrual, materiality and significance of the accounting data. No changes were made to the measurement criteria previously applied.

The Company, also qualifying as a large public interest entity, is subject to the separate reporting obligations envisaged by Italian Legislative Decree no. 125 of 6 September 2024 (the "Legislative Decree 125/2024") with which the European legislation on corporate sustainability reporting ("Sustainability Reporting") contained in Directive (EU) 2022/2464 (Corporate Sustainability Reporting Directive or "CSRD") was implemented in Italy. However, in application of Art. 7 of Legislative Decree 125/2024, Unipol is exempt from the preparation of Sustainability Reporting on an individual basis as it is included in the consolidated report. As specified in paragraph 12 of this Report below, this disclosure, subject to assurance opinion by the auditor as required by Art. 8 of Legislative Decree 125/2024, is provided in the "Sustainability Reporting" section of the Management Report to the Consolidated Financial Statements.

It is also observed that, in the implementation of the Transparency Directive⁶, which requires issuers whose securities are listed on regulated markets of the European Union to prepare the annual financial report in a single electronic communication format, with the technical procedures governed by European Commission Delegated Regulation no. 2019/815 of 17 December 2018 (the "ESEF Regulation"), the Separate Financial Statements and the Consolidated Financial Statements of Unipol have been prepared and published in XHTML format (Extensible Hypertext Markup Language), also marking up some information elements of the Consolidated Financial Statements with XBRL (Extensible Business Reporting Language) specifications with the aim of further increasing the accessibility, analysis and comparability of the data contained therein. In compliance with the specific provisions of the ESEF Regulation, the Company's Consolidated Financial Statements contain the mark-up of numerical data contained in the statement of financial position, income statement, comprehensive income statement, statement of changes in shareholders' equity and statement of cash flows, as well as the information elements identified in Annex II of the ESEF Regulation if these are reported in the explanatory notes.

The Board of Statutory Auditors has verified the fulfilment of the above mentioned obligations in the context of the tasks assigned to it with regard to compliance with the applicable *pro-tempore* laws.

No significant events occurred after the end of the financial year that could affect the financial statement results.

2. Activities of the Board of Statutory Auditors in the financial year ending 31 December 2024

In 2024, the Board of Statutory Auditors carried out its supervisory activities, holding 22 meetings with an average length of approximately one hour and 25 minutes.

The Board also took part in:

- the 12 meetings of the Board of Directors;
- the 14 meetings of the Control and Risk Committee (the "CRC");
- the 12 meetings of the Committee for Transactions with Related Parties ("Related Party Transactions Committee");
- the 7 meetings of the Remuneration Committee;
- the 4 meetings of the Appointments, Governance and Sustainability Committee;
- the 3 induction sessions. For the topics covered in these in-depth analyses, please refer to the Annual Report on corporate governance and ownership structures for 2024 (the "Governance Report"),

Directive 2004/109/EC, as amended by Directive 2013/50/EU, which harmonises the disclosure obligations to the markets on the part of issuers with securities traded on a European regulated market.

and was informed in relation to proceedings at the 8 meetings of the Strategic Committee.

As part of its activities aimed at the mutual exchange of information between the bodies and functions involved in the internal control and risk management system, the Board of Statutory Auditors also met with:

- the Chief Risk Officer and the Heads of Audit, of the Compliance and Group Anti-Money Laundering Function (jointly, "Control Functions"), and of the Actuarial Function (jointly with the Control Functions, "Key Functions"), the Manager in charge of financial reporting ("Financial Reporting Officer"), whose duties also include assurance of Sustainability Reporting, as well as the Heads and/or representatives of the company functions each time involved in the supervisory activities of the control body;
- the Managers of the Unipol Previdenza, formerly UnipolSai Previdenza, Open Pension Fund and the Unipol Futuro Presente and Unipol Previdenza Futura, formerly UnipolSai Previdenza Futura, Individual Pension Plans (the "Open Pension Fund" and the "Individual Pension Plans", respectively) established by the Company;
- the Supervisory Board established pursuant to Italian Legislative Decree 231 of 8 June 2001 ("Legislative Decree 231/2001"), Art. 6, paragraph 1, letter b);
- the representatives of the independent auditors, EY S.p.A. (hereinafter also "EY" or "Independent Auditors"), within the framework of relations between control body and independent auditors required by laws and regulations in force.

Pursuant to Art. 151 of the Consolidated Law on Finance, the control body exchanged information with the Boards of Statutory Auditors of the subsidiaries. In particular, in December 2024, in the run-up to the Merger, the Board of Statutory Auditors met with the control body of the merged entity UnipolSai to obtain information on the supervisory activities it had carried out during the year.

3. Most significant economic, financial and equity transactions. Other noteworthy events

3.1 Activity performed by the Board of Statutory Auditors

Pursuant to the reference laws and regulations in force, the Board of Statutory Auditors describes below the outcomes of its control and audit activity. It therefore acknowledges that it has:

- monitored compliance with laws and by-laws and compliance with the rules of proper administration, particularly
 with regard to the most significant economic, financial and equity transactions mentioned here;
- obtained information from the Directors also by attending the meetings of the Board of Directors and the Board Committees on the activity carried out and on the most significant economic, financial and equity transactions performed by Unipol, including through direct or indirect subsidiaries. Based on the information made available, the Board of Statutory Auditors reasonably believes that the activities and transactions approved and carried out comply with laws, by-laws and rules of proper administration and do not appear to be manifestly imprudent or risky, or in contrast with the resolutions adopted by the Shareholders' Meeting, or able to jeopardise the integrity of the company assets. In addition, transactions involving a potential conflict of interests were approved in compliance with laws, regulations and codes of conduct adopted.

The Board of Statutory Auditors also confirms having:

- received adequate information on the effects on operating performance deriving from the global macroeconomic scenario characterised by global GDP growth, albeit slowing compared to the previous year, and a gradual reduction in inflation in the main economies, favouring an easing of restrictive monetary policies by international central banks and forecasts for the current year, characterised by expectations of global economic growth, with a still robust US economy and an acceleration of Euro Area GDP growth, while considering the continuation of considerable uncertainty linked to the possible resolution of the Russia-Ukraine conflict, as well as the progressive consolidation of local protectionist policies;
- acknowledged that the Unipol Group maintained a high level of capital strength and a consolidated Solvency Ratio of 212%.

3.2 Main significant events

With regard to the main events and the most significant economic, financial and equity transactions carried out by the Company and its subsidiaries in 2024, the Board of Statutory Auditors reports as follows.

Unipol Group corporate rationalisation project. On 16 February 2024, the Boards of Directors of Unipol and UnipolSai approved the corporate rationalisation project (the "Transaction") to be carried out with the Merger, determining, if the prerequisites were met, a swap ratio of 3 Unipol shares for every 10 UnipolSai shares. As reported in paragraph 3.5 below, the Transaction was subject to the procedure set forth in the regulation on transactions with related parties. As part of the Transaction, Unipol has also promoted a voluntary public purchase offer (the "Offer") concerning all of the ordinary shares of UnipolSai not held directly or indirectly. After completion of the Offer, the conditions set forth by law being met, Unipol initiated the Joint Procedure for the exercise of the Purchase Obligation pursuant to Art. 108, paragraph 2, of the Consolidated Law on Finance (the "Sell-Out Procedure") and the right to purchase pursuant to Arts. 108, paragraph 1, and 111 of the Consolidated Law on Finance on the remaining UnipolSai shares subject to the Offer and not transferred to it. As a result of the overall purchases made, Unipol acquired the entire share capital of UnipolSai, with the exception of the treasury shares directly held by the latter, which were cancelled as a result of the Merger, thus not making it necessary to issue new shares in connection with it. On 25 July 2024, IVASS authorised the Merger pursuant to and for the purposes of Art. 201 of the CAP and Art. 23 of ISVAP Regulation no. 14 of 18 February 2008. On 21 October 2024, the Extraordinary Shareholders' Meeting of Unipol approved the Merger Plan and also expressed an opinion on the amendment to the By-Laws of the Company made necessary, among other things, by the change in the corporate purpose. The holders of ordinary Unipol shares who did not participate in the approval of the Merger Plan and, therefore, in the amendment of the corporate purpose, had the right of withdrawal pursuant to Art. 2437, paragraph 1, letter a) of the Italian Civil Code, which was validly exercised for a total of 37 shares of Unipol when the Merger took place. Given the extremely small number of shares subject to withdrawal, they were purchased directly by the Company pursuant to Art. 2437-quater, paragraph 5, of the Italian Civil Code using available reserves. Lastly, as all the conditions precedent set forth in the Merger Plan were met, the merger deed was signed on 23 December and was filed and recorded on the same date at the competent office of the Bologna Register of Companies. The Merger therefore became effective for statutory purposes at 11:59 p.m. on 31 December 2024 (Effective Date). The Merger became effective for accounting and tax purposes as of 1 January 2024.

Issue of a "Tier 2" subordinated instrument and early repayment of a "Tier 1" loan. On 15 May 2024, the Board of Directors of UnipolSai authorised the issue by the Company of a "Tier 2" subordinated capital instrument denominated in Euro, at a fixed rate, for a maximum nominal amount not exceeding €750m (the "Issue" and the "Tier 2"), to be placed exclusively with qualified Italian and foreign investors (with the exception of US investors) and to be listed on the regulated market of the Luxembourg Stock Exchange. Tier 2 was issued on 23 May 2024 at 99.853%, with a fixed annual coupon of 4.9%. During the placement, orders in excess of €1.65bn were received, covering the book by about 2.2 times. About 80% of Tier 2, which was assigned a Ba1 rating for Moody's and BBB- for Fitch, was placed with foreign institutional investors. For the purposes of efficient management of its liabilities and subject to the favourable outcome of the Issue, the Board of Directors of UnipolSai also resolved the exercise by the Company of the early repayment option, already authorised by IVASS, of the perpetual subordinated bond classified in Tier 1 basic own funds, for €750m. The early repayment was completed on 18 June 2024, contributing to the containment of UnipolSai's leverage.

Renewal of the bancassurance agreement with BPER Banca S.p.A. On 22 March 2024, UnipolSai and BPER Banca S.p.A. ("BPER") signed the renewal of the agreement for the distribution of UnipolSai insurance products and standardised banking products of the BPER Group, extending its expiry date to 31 December 2027.

Merger by incorporation of Centri Medici Dyadea S.r.l. into Società e Salute S.p.A. The merger by incorporation of Centri Medici Dyadea S.r.l. into Società e Salute S.p.A. became effective from 1 January 2024.

<u>Trade union agreement regarding personnel and access to the Solidarity Fund.</u> As part of the process undertaken in order to pursue continuous and gradual generational turnover, as well as the strengthening of new specialisations and skills, on 15 July 2024 an agreement was entered into with the trade unions to implement a voluntary pre-retirement plan for around 600 employees. In December 2024, a trade union agreement was also signed on voluntary pre-retirement arrangements for executive personnel who will meet pension requirements due to either the number of years of contributions or old age by 31 December 2029.

Cooperative compliance regime with the Tax Authorities. In December 2024, Unipol was admitted to the cooperative compliance regime with the tax authorities, as the final step of a screening performed by the Tax Authorities following the submission, in December 2023, by Unipol and UnipolSai of an application to join the scheme, which is based on the Company's possession of an adequate system for the identification, management and control of tax risks, integrated into the broader internal control system, in line with international best practice.

More information on these transactions and additional events is provided in the Management Report and the Notes to the Financial Statements at 31 December 2024.

3.3 Significant events after the end of the financial year

With regard to the significant events occurred after the end of the financial year, the Board of Statutory Auditors believes the following should be mentioned.

Public exchange offer promoted by BPER on all shares of Banca Popolare di Sondrio S.p.A. On 6 February 2025, BPER announced that it had taken the decision to promote a full voluntary public exchange offer pursuant to and for the purposes of Articles 102 and 106, paragraph 4, of the Consolidated Law on Finance (the "Offer"), concerning all of the ordinary shares of Banca Popolare di Sondrio S.p.A. ("BPSO") admitted to trading. For each BPSO Share for which the Offer is accepted, BPER will pay a unit price, not subject to adjustments except for the effects deriving from the distribution of dividends or transactions on the capital of BPSO, equal to 1.450 newly issued BPER ordinary shares. On 13 February 2024, the Unipol Board of Directors performed an initial analysis of the structure and characteristics of the Offer, agreeing with the strategic and business rationale of the transaction, which involves two banks with common roots and linked by a multi-year sharing of product companies in a number of areas of activity: from asset management to leasing and insurance. The administrative body underscored the importance, for both BPER and BPSO, of undertaking - hopefully with constructive spirit on both sides - a combination process that will make it possible to strengthen their size and competitive positioning as well as foster the evolution of both banks, with positive repercussions on the business activities in common with the Unipol Group, while also enhancing traditional links with the reference geographical areas, a hallmark of the history of both institutions.

3.4 Dispute proceedings

With regard to disputes involving the Company and the Group in 2024, the Board of Statutory Auditors was informed and kept up to date in relation to the ongoing sanction and legal proceedings, described in the Notes to the Financial Statements at 31 December 2024, to which reference is made.

3.5 Related-party and intra-group transactions. Atypical and/or unusual transactions

In compliance with the provisions of the Regulation indicating provisions with regard to transactions with related parties adopted by CONSOB with resolution no. 17221 of 12 March 2010 as subsequently amended ("Consob Regulation"), the Company set out a Procedure for transactions with related parties ("RPT Procedure"), last updated on 19 December 2024, effective as of 1 January 2025, to take the Merger into account, and an Operating Guide for its application.

The Board of Statutory Auditors monitored the transactions with related parties to ensure they met the criteria of substantive and procedural correctness, pursuant to the aforementioned reference provisions and the internal procedure adopted, and that they were in keeping with the Company's interest. In this respect, note that in 2024 Unipol did not approve or carry out, directly or through subsidiaries, any related party transactions qualifying as of "greater importance" (the "Transactions of Greater Importance"), or which significantly influenced the financial position or results of the Company, pursuant to Art. 5, paragraph 8 of the Consob Regulation, with the exception of the Merger, classified by virtue of existing shareholdings as a "transaction with related parties of Greater Importance", pursuant to the Consob Regulation and the RPT Procedure. The control body acknowledged that Unipol voluntarily decided not to apply the exemption envisaged for transactions with subsidiaries pursuant to Art. 14, paragraph 2, of the RPT Regulation and Art. 13, paragraph 2, of the RPT Procedure, subjecting the Merger to the procedure envisaged in the aforementioned regulations for Transactions of Greater Importance. In particular, the Board attended all meetings of the Related Party Transactions Committee and the Board of Directors, verifying the procedural and substantial fairness of the process carried out for the approval of the Merger.

The Board of Statutory Auditors also reviewed the transactions exempt from the application of the aforementioned internal procedure, verifying the correctness of the valuations made at this regard.

Please note that the Management Report and the Notes to the Financial Statements of the Company show the income statement and balance sheet effects of the transactions with related parties and provide a description of the most significant relations. Additional information is also provided in the Management Report and the Notes to the Consolidated Financial Statements.

Moving on to the provisions issued by IVASS with Regulation no. 30 of 26 October 2016 regarding inter-company transactions and risk concentrations, the Board of Statutory Auditors verified that the Policy adopted by the Company on the matter ("Intra-group Policy") complied with them, during the annual update as well as, most recently, in the version approved on 19 December 2024, effective as of 31 December 2024, to take the Merger into account, in addition to the Operating Guide for the application of the aforementioned Policy. The supervisory activity performed by the control body has also shown that the transactions with counterparties within the Group were carried out in compliance with the Intra-group Policy and settled at market conditions.

Taking into account that, following the Merger, the Company assumed the role of main service provider of the Unipol Group, previously held by the merged entity UnipolSai, and therefore, in compliance with the organisational model adopted, it plays the role of predominant supplier of services to the subsidiaries, with regard to the overall scope of intra-group transactions and/or transactions with related parties carried out in 2024, the Board of Statutory Auditors believes that the Outsourcing agreements in place between Unipol and the other Group companies are compliant with applicable sector regulations. In this respect, the Board of Statutory Auditors verified the methods used to calculate the corresponding fees, set mainly on the basis of the allocation of the costs incurred, except those with regard to financing activities, which are remunerated by applying a commission on managed volumes. For certain additional services, annual fees are instead charged at a fixed rate. Also note that Unipol and certain subsidiaries second their staff to other Group companies to optimise synergies in the management of their resources. This being said, with regard to relations between Unipol and the Group companies, as well as other related parties, the control body believes the disclosure provided in the Management Report and in the Notes to the Financial Statements at 31 December 2024 to be adequate.

Lastly, it was verified that no atypical or unusual intra-group transactions and/or transactions with related parties were identified that might cast doubt on the accuracy and completeness of the information, the absence of conflicts of interest and the safeguard of corporate assets.

4. Organisational structure of the Company and of the Group

The Board of Statutory Auditors has acknowledged that:

- as a result of the Merger and starting from the date on which it became effective, Unipol became an insurance and reinsurance company leading the Unipol Insurance Group, also qualifying as the "ultimate Italian parent company" pursuant to the provisions set forth in the CAP and the associated implementing provisions;
- pursuant to sector regulations, in compliance with IVASS Regulation 38/2018, and taking into account the qualitative and quantitative parameters indicated in the Letter to the market issued by IVASS on 5 July 2018, the Company has adopted the "enhanced" corporate governance model. Furthermore, the Control and Risk Committee and the Remuneration Committee of Unipol perform their functions also on behalf of the Group's insurance companies which have adopted the "enhanced" corporate governance model. Only Unipol's Control and Risk Committee also for companies with the "ordinary" corporate governance model;
- in compliance with the provisions set forth in the Corporate Governance Code, Unipol is qualified as a "large company", as its capitalisation exceeded €1bn on the last trading day of each of the last three calendar years, without "concentrated ownership";
- under Art. 2497-bis of the Italian Civil Code, the subsidiaries of Unipol have indicated the latter as the company exercising management and coordination on them.

It also recalled that, as reported in the Governance Report:

- Unipol has chosen to adopt a "traditional" management and control system, which includes a Board of Directors (which makes use of Board Committees with proposal, advisory, investigation and support functions) and a Board of Statutory Auditors (with control functions), both appointed by the Shareholders' Meeting;
- the independent audit of the accounts for the 2021-2029 nine-year period was assigned to EY by the Shareholders' Meeting of 18 April 2019,

the Board of Statutory Auditors acknowledged the organisational structure adopted and was informed of the changes that occurred from time to time in the internal structure of Unipol and its subsidiaries, monitoring its suitability, for matters within its competence.

⁷ Excluding the merged entity UnipolSai, which had established its own Board Committees in compliance with the Corporate Governance Code, as well as the aforementioned sector regulations.

In this regard, it is noted that as a result of the Merger some internal company committees have been set up in the Company, mainly consisting of the Heads of the Top Management, with the task of supporting the Chief Executive Officer in the implementation and monitoring of the policies of direction, coordination and operational strategy defined by the Board of Directors and implemented by the Top Management itself, which join the pre-existing Group Risk Committee responsible for implementing, maintaining and monitoring the internal control and risk management system, in accordance with the directives of the administrative body, to support the duties assigned to the Chief Executive Officer to execute the guidelines of the internal control and risk management system defined by the Board of Directors.

With reference to the size, structure and positioning of the Company's Key Functions, on the basis of the information acquired, the Board of Statutory Auditors considers it substantially adequate to guarantee the effective functioning of the internal control and risk management system as a whole, although the opportunity has been identified of strengthening the Risk Area, taking into account the IT risk management activities assigned to it, and performing a prospective reflection on the structure and size of the Compliance Function in consideration of the additional duties assigned, as a result of sector regulatory developments. In addition, with reference to what was reported by the Actuarial Function in 2024, in consideration of the additional activities requested by IVASS in relation to the adaptation in insurance product governance and control (Product Oversight and Governance, "POG") and the risks associated with sustainability aspects, which require constant and particularly demanding application, the control body notes that the organisational analysis still in progress highlighted the need to strengthen the Function's workforce and that, therefore, the process relating to the identification of the profiles to be hired was initiated. The Board of Statutory Auditors will monitor the performance of activities aimed at adapting the structure to the duties assigned as a result of developments in the aforementioned legislation.

The Board of Statutory Auditors also acknowledged the provisions issued by the Company to its subsidiaries, pursuant to Art. 114, paragraph 2 of the Consolidated Law on Finance, to ensure the timeliness of the information needed to fulfil the communication obligations provided by the law and by Regulation (EU) no. 596/2014 of the European Parliament and of the Council of 16 April 2014, also through meetings with the heads of the relevant company functions and the Independent Auditors. No particular issues worth reporting were brought to light by these activities.

The control body also exchanged information, also through specific meetings, with the Boards of Statutory Auditors of the subsidiaries, pursuant to Art. 151 of the Consolidated Law on Finance, being informed about the checks that were carried out by the same while exercising their supervisory activities. In this regard, no issues worth reporting were brought to light.

Internal control and risk management system, administrative/accounting system and financial disclosure process

5.1 Internal control and risk management system

The internal control and risk management system is a key element in the overall system of governance. It consists of a set of rules, procedures and organisational structures for the purpose of actual, effective identification, measurement, management and monitoring of the main risks, in order to contribute to the sustainable success of the companies. In particular, this system aims at ensuring:

- the effectiveness and efficiency of corporate processes;
- the identification, assessment, also forward-looking, management and appropriate control of risks, in line with the strategic guidelines and risk appetite of the company, also from a medium/long-term perspective;
- the prevention of the risk that the Company and the Group may be involved, even unintentionally, in illegal activities, in particular those related to money laundering, usury and terrorist financing;
- the prevention and correct management of the potential conflicts of interest with related parties and/or intra-group counterparties, as identified by the reference legal and regulatory provisions;
- the verification that corporate strategies and policies are implemented;
- safeguarding of company asset values, also in the medium to long term, and proper management of assets held on behalf of customers;
- reliability and integrity of information provided to corporate bodies and the market, with particular reference to accounting and operational information, and of IT procedures;

- adequacy and promptness of the corporate data reporting system;
- compliance of the Company and of the Group business activities, as well as transactions executed on behalf of customers with the law, supervisory regulations, corporate governance regulations and the internal measures adopted.

The guidelines of the internal control and risk management system are laid out in the Group Directives on the corporate governance system ("Directives"), approved by Unipol's Board of Directors, most recently on 19 December 2024, effective as of 1 January 2025, in order to take the Merger into account, which among other things govern the role and responsibilities of the parties involved in this system. The Directives are complemented by the Key Function Policies. The coordination procedures and information flows between the parties involved in the internal control and risk management system are described in the aforementioned Key Function Policies, as well as in the Regulations of the Board committees. The Company has also set up a complex system of internal regulations encompassing a number of levels of company communication documents, including policies and guidelines as well as specific operating procedures.

The principles of the internal control and risk management system as a whole and its processes are governed by, in particular, the following Group policies: "Risk Management Policy", "Sustainability Policy", "Current and Forward-looking Internal Risk and Solvency Assessment Policy", "Operational Risk Management Policy" and "Group-level Risk Concentration Policy". The policies setting the principles and guidelines below are an integral part of the risk management system with regard to: (i) management of specific risk factors (e.g. the "Group Investment Policy" ("Investment Policy") with regard to market risk, and the "Credit Policy" for credit risk), (ii) risk management as part of a specific process, (iii) risk mitigation and (iv) risk measurement model management.

The risk management system adopted by Unipol provides an appropriate understanding of the nature and the significance of the risks to which the Group and its individual companies are exposed and are an integral part of business management.

The identification, evaluation and monitoring of the risks are carried out on ongoing basis to take into account the changes occurred both in the nature and size of the business and in the market context, and whether new risks arise or the existing ones change and are processes carried out according to procedures that guarantee an integrated approach at Group level.

Unipol ensures that the risk management policy is implemented consistently and continuously within the entire Group, taking into account the risks of each company in the scope of Group supervision and their mutual interdependencies, with reference to the provisions laid out in Articles 210 and 210-ter, paragraphs 2 and 3 of the CAP. The principle of proportionality continues to apply, based on the nature, extent and complexity of the risks inherent in company activities carried out by the various Group companies.

The system also includes a process allowing the internal reporting of violations of national or EU regulatory provisions, which are harmful to the public interest or the integrity of the entity, and of which whistleblowers have become aware in the working context, ensuring confidentiality of the whistleblower's identity and protecting against any retaliatory conduct following the report. It is formalised in the Whistleblowing Procedure approved by the Board of Directors and most recently updated on 13 February 2025.

For more details on the main characteristics of the internal control and risk management system adopted by the Company, please refer to the Governance Report.

In this context, the Board of Statutory Auditors constantly monitored the suitability of the internal control and risk management system and the administrative/accounting system, and the latter's ability to correctly represent operating events. To do so, it has relied on (i) the information collected from the heads of the respective functions, (ii) the review of company documents, (iii) the analysis of the audit plans and the results of the audits carried out by the independent auditors and the internal control bodies and functions.

In addition, the activities performed by these company functions were reviewed to verify their suitability and to assess the effective operation of the overall internal control and risk management system. This was done by directly reviewing the activities carried out by the Key Functions and the Financial Reporting Officer and by taking part in the meetings of the Control and Risk Committee. Based on the audits carried out to fulfil its supervisory obligations, the control body did not identify issues worth reporting in this regard. The Board of Statutory Auditors also believes that the Key Functions and the Financial Reporting Officer are able to ensure a suitable control of the internal control and risk management system.

As part of its internal control and risk management system supervisory activities, the Board of Statutory Auditors, among other things, paid specific attention to:

- Information Technology aspects, with special reference to the issues concerning cyber-security, reviewing the related risk aspects through meetings with the Chief Information Officer, carried out at the time of the regular meetings of the Control and Risk Committee. Based on the outcomes of the above mentioned analyses, the Board of Statutory Auditors considers the risk related to all aspects of cyber-security to be adequately monitored;
- issues relating to the entry into force of the European Digital Operational Resilience Act (the "DORA Regulation"), harmonising the main digital operational resilience obligations for all financial sector operators and characterised by significant implications in the management of risks relating to information and communication technology, applicable as of 17 January 2025. Specifically, the Board of Statutory Auditors was informed about the revision of the IT risk management organisational model, in order to ensure its compliance with the provisions of the DORA Regulation mentioned above.

The control body also took note of the measures adopted in relation to POG, verifying the points of attention that emerged and the appropriate adaptation measures gradually put into place by the Group's insurance companies in order to ensure compliance with IVASS expectations.

Lastly, as usual, the Board of Statutory Auditors verified the activities carried out by the Company in the process of compliance with Regulation (EU) no. 2016/679 of 27 April 2016 regarding personal data protection by evaluating the compliance of the organisational controls introduced with the regulation governing personal data protection.

5.2 Administrative/accounting system and financial disclosure process

The Governance Report and the Report on the internal control system relative to accounting, financial and sustainability disclosures, drafted in compliance with Art. 154-bis of the Consolidated Law on Finance (the "Report on accounting, financial and sustainability disclosures") describes the main characteristics of the control model adopted to support the Financial Reporting Officer in the assessment of the suitability and effective application of the administrative procedures relating to accounting and financial reporting, based on a process inspired by the CoSo Framework, recognised as the reference standard for the implementation and assessment of internal control systems.

The risk management and internal control process on accounting and financial reporting implemented by Unipol, outlined on the basis of specific guidelines identified in compliance with the aforementioned standard, is divided into several phases, the details of which are set forth in the Report on accounting, financial and sustainability disclosures, which reflects the characteristics of the control system implemented and the results of the data verification and monitoring activities carried out by the competent company structures, as a result of which the Chief Executive Officer and the Financial Reporting Officer have signed the certifications required by Art. 154-bis of the Consolidated Law on Finance.

The Board of Statutory Auditors reviewed the contents of the Report on accounting, financial and sustainability disclosures and monitored, through meetings with the Financial Reporting Officer and the Independent Auditors, the process of preparation and dissemination of financial information. In particular, no significant shortcomings relating to the internal control system for financial and/or accounting disclosures were highlighted by the additional Report (the "Additional Report") prepared by EY pursuant to Art. 11 of Regulation (EU) no. 537/2014 of the European Parliament and Council ("Regulation (EU) no. 537/2014").

The Board also monitored, for matters within its competence, compliance with legal provisions concerning the drafting of the Financial Statements and the contents of the Management Report, which are believed to be exhaustive. Taking into account that - pursuant to Art.14 of Italian Legislative Decree no. 39 of 27 January 2010, as amended (the "Legislative Decree 39/2010") - the Independent Auditors state in their report, among other things, that the Management Report is consistent with the Financial Statements and complies with legal provisions, the Board of Statutory Auditors verified that the report issued by EY has not brought to light findings in this respect.

6. Other activities carried out by the Board of Statutory Auditors

Taking into account the fact that the Company complies with the Corporate Governance Code, the control body has assessed, within the area of its competence, the content of the Governance Report and has no remarks to make in this regard. Referencing the provisions of Art. 123-bis of the Consolidated Law on Finance on the opinion of consistency that the independent auditors must provide on certain information included in the aforementioned Governance Report, the Board of Statutory Auditors verified that the Independent Auditors' Report accompanying the Financial Statements at 31 December 2024 ("Independent Auditors' Report") issued by EY contained no findings in this regard.

The Board of Statutory Auditors acknowledged that the administrative body completed the annual assessment of its functioning, size and composition, also in relation to the board committees (the "Board Performance Evaluation"), with the support of the Appointments, Governance and Sustainability Committee and relying on support from the consultancy company Egon Zehnder International S.p.A. (also referred to as the "Advisor"), and its adequate collective composition pursuant to Art. 11, Ministerial Decree no. 88 of 2 May 2022 ("Decree 88/2022"). It also checked the proper application of the criteria and procedures adopted by the Board of Directors to assess the independence of non-executive directors, in compliance with provisions of the Corporate Governance Code and in accordance with Art. 147-ter, paragraph 4 of the Consolidated Law on Finance.

Taking into account that at the Shareholders' Meeting scheduled for 29 April, the Shareholders will be called upon to resolve, inter alia, on the renewal of the corporate bodies, whose term of office comes to an end with the approval of the financial statements at 31 December 2024, the control body also acknowledged that, at the meeting on 13 February 2025, the administrative body approved the "Advice for Shareholders on the quantitative and qualitative composition of the Board of Directors for the 2025-2027 three-year period", prepared with the support of the Advisor. The document was promptly published on the Company's website.

In line with the **Fit&Proper Policy** adopted by the Company and with the recommendations of Conduct Principle Q.1.7. of the Consiglio Nazionale dei Dottori Commercialisti e degli Esperti Contabili (National Institute of Chartered Accountants), the control body-relying on the support of the same advisor used by the Board of Directors for its Board Performance Evaluation - in turn carried out the self-assessment on its composition and functioning, examining and sharing its overall results at the meeting of 4 February 2025. The topics dealt with concerned in particular: the profile of the Board of Statutory Auditors; organisational and operational aspects; the exercise of powers and responsibilities; the role of the Chairman and the internal dynamics of the Board.

At the same meeting, the Board of Statutory Auditors also revised and updated the assessments performed at the meeting on 6 February 2024, as part of the preventive survey of its own adequate composition deemed optimal as set forth in Art. 11 of Decree 88/2022, confirming, on the one hand, adequate diversification of the control body in terms of age and gender, length of time in office and professional experience and, on the other, skills - assessed for each of the Statutory Auditors and then considered collectively - suitable for achieving the objectives referred to in Art. 10 of Decree 88/2022.

Considering that its three-year term of office is coming to an end and in compliance with the Fit & Proper Policy, at its meeting held on 11 February 2025, the control body in turn prepared the "Advice for Shareholders on the composition of the Board of Statutory Auditors for the 2025-2027 three-year period", promptly published on the Company's website, in which Shareholders are invited to adopt resolutions regarding renewal of the body, for all candidates taking care to preserve the distinctive characteristics represented by expertise in financial markets, risk management, internal control systems and other operating mechanisms as well as full command of accounting and financial disclosure. Adequate diversification and the complementary nature of profiles within the body are also considered fundamental, with the aim of facilitating dialogue and its efficient functioning, as well as the emergence of multiple approaches and perspectives in analysis of the issues addressed.

The Board of Statutory Auditors also confirmed that the independence requirements of its members were met, pursuant to the provisions of Recommendation no. 9 of the Corporate Governance Code and in compliance with Art. 2.7 of the Fit & Proper Policy, and acknowledged the checks carried out by the Board of Directors pursuant to Art. 144-novies of the Regulation adopted by CONSOB with Resolution no. 11971 of 14 May 1999 ("Issuers' Regulation") with regard to meeting the independence requirements of Art. 148, paragraph 3 of the Consolidated Law on Finance by members of the control body.

The Board of Statutory Auditors also examined, including by participating in Remuneration Committee meetings, the business processes that led to the definition of the Policies containing remuneration guidelines and the Compensation Plan based on financial instruments for the 2025-2027 period, including the Information Document prepared pursuant to Art. 114-bis of the Consolidated Law on Finance and Art. 84-bis of the Issuers' Regulation. The control body also acknowledged the changes made as a result of the Merger to the Compensation Plans based on financial instruments relating to previous three-year periods. The audits carried out did not bring to light observations in relation to the consistency of these documents with the recommendations expressed in the Corporate Governance Code, as well as compliance with current sector rules and regulations.

In addition, the Board of Statutory Auditors, also by attending meetings of the Control and Risk Committee, carried out other audit activities in line with laws and regulations in force concerning the business segments in which the Company and the Group operate.

In particular, the Board of Statutory Auditors verified compliance with:

- the obligations deriving from anti-money laundering and terrorist financing provisions, pursuant to Italian Legislative Decree no. 231 of 21 November 2007, as amended, as well as current IVASS regulations, also by reviewing the regular information acquired during the meetings with the Head of the Anti-Money Laundering Control Function. No remarks need be made on the organisational unit set up to guarantee the prompt update of the archives and the identification of suspicious transactions, as well as to monitor the risk of money laundering and terrorist financing;
- the rules that govern the coverage of the technical provisions, with special reference, as regards the assets allocated to them, to their full and free ownership and availability and the non-existence of constraints and the compliance with the criteria defined in the investment policy adopted. In this context, the suitability of the administrative and accounting procedures of the Company to manage the process of measurement of the assets covering the technical provisions was regularly reviewed, together with their representation in the specific register and in the statements subject to quarterly communication to IVASS;
- the regulatory provisions on the use of derivative financial instruments and the company policies adopted in this regard, by acquiring information regularly during meetings with the representatives of the Finance Department and by taking part in the meetings of the administrative body;
- the provisions on the classification and valuation of the securities portfolio and the compliance of the allocation of financial instruments to the long-term and short-term segments with the guidelines adopted by the Company, in compliance with the pertinent instructions of IVASS, by regularly acquiring information during meetings with the representatives of the Finance Department, as well as by participating in meetings of the administrative body;
- the provisions issued by the competent Supervisory Authorities, and the internal policies adopted in compliance with the same, in relation to financial management, also with regard to pension products (Open Pension Fund and Individual Pension Plans), with particular reference to investment limits adopted in this regard;
- the correct keeping and data input of the register of complaints, in compliance with the pertinent instructions of IVASS, by reviewing information regularly acquired also during meetings with representatives of the Audit Department.

The control body has also:

- verified the adoption of policies and processes to monitor and oversee risks connected with the insurance activity by reviewing information regularly acquired during meetings with the Chief Risk Officer as well as by participating in meetings of the administrative body;
- ascertained the adequacy of the method used in the impairment testing process adopted by Unipol in compliance with IAS 36, with reference to the methods for estimating the recoverable amount of goodwill with an indefinite useful life (in relation to the Consolidated Financial Statements) and the verification of any loss in value of the equity investments held (with reference to the Financial Statements), also acknowledging what is represented by the advisor KPMG Advisory S.p.A., which the Company engages to confirm the accuracy of the analysis methods in use, with reference to the methods and metrics adopted as well as the results of impairment testing;

- verified the implementation, in compliance with international standards and the instructions provided by the Tax Authorities in the implementation of the cooperative compliance regime, of the tax risk management system ("Tax Control Framework") which includes: i) the tax strategy, approved by the Board of Directors in 2022, (the "Tax Strategy") aimed at defining the principles and limits on which tax risk management is based and the strategies aimed at ensuring compliance with tax regulations; ii) the Tax risk management policy, approved by the administrative body in 2023, which defines the guiding principles, roles, responsibilities, objectives and tools for managing tax risk, drawn up taking into account the strategic objectives of the Group in managing taxation as defined in the Tax Strategy; iii) an internal control system dedicated to the identification and management of tax risk, understood as the risk of violating tax regulations or conflicting with the principles and purposes of the tax system;
- ascertained the preparation of adequate top management succession procedures for identifying, managing and developing the best resources that can guarantee the Unipol Group a natural reservoir of internal growth, thus ensuring ongoing generational turnover and an always up-to-date pipeline of successors for top management positions;
- verified compliance with regulatory provisions, also in terms of self-regulation, envisaged in the Policy for managing the dialogue with the generality of Investors (the "Dialogue Policy")⁸ which identifies general rules, management procedures, the main contents and matters subject to dialogue, identifying the interlocutors, the timings and intervention channels between the Company and Investors, respecting equality of information treatment, also in compliance to the company principles and values expressed in the Charter of Values and the Code of Ethics of the Unipol Group.

Lastly, with reference to the inspections conducted by IVASS on Unipol, aimed respectively at verifying: i) the functioning of the Company's corporate governance system, also as the ultimate Italian parent company, including relations with the subsidiaries and the role played by the latter, particularly with reference to the merged entity UnipolSai, as part of group corporate governance (the "Governance Inspection") and ii) the management and coordination of the Group companies as concerns Non-Life and Life reserving, as well as the control and monitoring activities carried out as the ultimate Italian parent company (the "Reserving Inspection"), subsequently extended to the verification of the pre-emptive recovery plan pursuant to IVASS Regulation no. 38/2018 (Arts. 83 and 84), the Board of Statutory Auditors examined and shared all considerations expressed by Unipol with regard to the findings formulated by the Institute, as well as the counter-arguments relating to the notice of charges relating to the Governance Inspection, the proceedings of which are still ongoing. The control body also acknowledged and shared the improvement actions adopted with reference to the Reserving Inspection with a view to continuous efficiency gains in the Group's processes and activities.

Organisation and Management Model pursuant to Italian Legislative Decree no. 231/2001

The Board of Statutory Auditors acknowledged the inclusion of further cases of offences in the context of Italian Legislative Decree 231/2001, as well as the changes made to those already included in the same, and of the consequent launch by the Company of the preparatory analysis and investigations to the possible adaptation of the Organisation, Management and Control Model, prepared pursuant to Art. 6, paragraph 1, letter a) of the same Decree (the "Model" or the "OMM").

The Board of Statutory Auditors also acknowledged that the Company's OMM was revised as a result of the Merger, supplementing it with the corresponding document of the merged entity UnipolSai as regards the sensitive processes specifically relating to the insurance business and those supporting it, previously not included in the Unipol Model, as well as the additional activities planned in relation to the adaptation of the aforementioned document to the changes in the Company's internal organisational structures.

The Dialogue Policy is aimed at all "Investors", understood as current and/or potential Shareholders of Unipol, other holders of financial instruments of the Company as well as those who have an interest in the relationship of holding shares, other financial instruments and rights deriving from shares in the share capital, on their own behalf or on behalf of third parties, such as institutional investors and asset managers. The Dialogue Policy therefore pursues the objective of regulating communication and participation opportunities in addition to the Shareholders' Meeting, and the other forms of dialogue that fall among the standard processes performed by the competent functions based on specific company procedures, with a view to ensuring transparency of information, improve investor understanding of corporate strategies, the results achieved and every other financial or non-financial aspect of the Company regarding investment choices, even with regard to ESG factors, promoting the stability of the Shareholder's investments and the Sustainable Success of Unipol.

The Board of Statutory Auditors also acquired the necessary information on the organisational and procedural activities carried out in compliance with Italian Legislative Decree 231/2001, through discussion, in the course of regular meetings, with the Supervisory Board in relation to the audit and control activities respectively performed. No facts and/or circumstances worth reporting were brought to light based on the information provided by the same Supervisory Board, including that provided in its Annual Report.

8. Independent audit of the accounts

Pursuant to Art. 19 of Italian Legislative Decree 39/2010, the Board of Statutory Auditors, acting as Internal Control and Audit Committee, is tasked with:

- informing the Board of Directors of the audited entity of the outcome of the independent audit and the sustainability reporting assurance activity, and sending the Additional Report to this body pursuant to Art. 11 of Regulation (EU) no. 537/2014, together with any remarks;
- monitoring the financial and, where applicable, the individual or consolidated sustainability reporting process, including the use of the electronic communication format required by the reference regulations in force and the procedures implemented by the company to ensure compliance with the reporting standards adopted by the European Commission, as well as presenting recommendations or proposals aimed at ensuring the integrity of such reporting;
- controlling the effectiveness of the internal quality control and risk management systems of the company
 and, if applicable, of internal audit, with regard to financial reporting and, where present, individual or
 consolidated sustainability reporting, including the use of the relative electronic communication format
 required by the reference regulations in force, without however violating its independence;
- monitoring the independent audit of the Separate Financial Statements and Consolidated Financial Statements, the assurance of individual or consolidated sustainability reporting, also taking into account the results and conclusions of the quality controls performed by CONSOB pursuant to Art. 26, paragraph 6, of Regulation (EU) no. 537/2014, where available;
- verifying and monitoring the independence of the statutory and sustainability independent auditors pursuant to Art. 10, Art. 10-bis, Art. 10-ter, Art. 10-quater and Art. 17 of Italian Legislative Decree 39/2010 and Art. 6 of Regulation (EU) no. 537/2014, in particular as regards the appropriateness of the provision of services other than audit to the audited entity, in compliance with Art. 5 of the same (EU) Regulation;
- being responsible for the procedure for the selection of the independent auditors and recommending the independent auditors to be engaged pursuant to Article 16 of Regulation (EU) no. 537/2014.

The Board of Statutory Auditors held regular meetings with representatives of EY, the independent auditors, pursuant to Art. 150, paragraph 3 of the Consolidated Law on Finance and, in relation to the Financial Statements for the year ended 31 December 2024, no significant data or information worth reporting was brought to light.

The Board of Statutory Auditors was also informed by the Independent Auditors of the checks performed by the same on the regular keeping of the company accounts and the proper recognition of operating events in the accounting entries.

The Independent Auditors' Report, prepared according to the guidelines of Art. 10 of Regulation (EU) no. 537/2014 and Art. 14 of Italian Legislative Decree 39/2010 does not contain findings. In compliance with ISA 706, a specific emphasis of matter paragraph is provided in which EY draws attention to what is described in the Notes to the Financial Statements regarding the effects of the Merger, taking into account that the Financial Statements at 31 December 2024 were prepared in accordance with the provisions of ISVAP Regulation 22/2008, restating the comparative data of the Financial Statements at 31 December 2023, providing in such Notes the information necessary to understand the accounting and presentation effects deriving from the Merger. The opinion of the Independent Auditors is not expressed with any findings in relation to this aspect.

In addition, the Independent Auditors' Report brought to light no significant errors regarding the Management Report to the Financial Statements at 31 December 2024, nor significant uncertainties relating to facts and circumstances that could give rise to doubts as to the Company's ability to continue to operate as a going concern.

The Board, acting as Internal Control and Audit Committee, reviewed the Additional Report, which has not brought to light issues worth reporting, except for the emphasis of matter paragraph mentioned above.

The control body evaluated along with the Independent Auditors the proper and consistent use of accounting standards for the purpose of preparing the Consolidated Financial Statements.

Taking into account that - pursuant to Art.14 of Italian Legislative Decree 39/2010 and Art. 41 of Italian Legislative Decree no. 127 of 9 April 1991 - the Independent Auditors' Report includes the opinion on the consistency of the Management Report with the Consolidated Financial Statements and on its compliance with legal provisions, the Board of Statutory Auditors - in performing its supervision - exchanged information with EY on the outcomes of the work performed with regard to the Consolidated Financial Statements; no anomalies worth mentioning in this Report were observed

The Independent Auditors' Report issued by EY on the Consolidated Financial Statements for the year ended 31 December 2024 does not contain findings or requests for information. In addition, no significant errors were brought to light with regard to the Management Report, nor significant uncertainties relating to facts and circumstances that could give rise to doubts as to the Company's ability to continue to operate as a going concern.

With regard to the Sustainability Reporting, please refer to the specific paragraph 12.

On the basis of the provisions in Art. 19, paragraph 1, of Italian Legislative Decree no. 39/2010 and of what is indicated in Art. 5, paragraph 4, of Regulation (EU) no. 537/2014, in its role of Internal Control and Audit Committee, the Board has verified and monitored the independence of the Independent Auditors.

In this regard, the Company adopted a specific procedure governing assignment to the Independent Auditors, as well as to its network partners, of services other than statutory audit ("Non-Audit Services"), governing the methods of actual application of the prior approval procedure by the competent Board of Statutory Auditors with respect to Non-Audit Service assignments to the "main" auditor (EY) and/or the "secondary" auditor of the Group (PricewaterhouseCoopers S.p.A.). During the year, the control body examined in advance proposals for the assignment of Non-Audit Service engagements submitted to it, checking their compatibility with the bans pursuant to Art. 5 of Regulation (EU) no. 537/2014, and the absence of potential risks to the independence of the independent auditors, also in light of provisions in Italian Legislative Decree no. 39/2010 (see Arts. 10 et seq. already cited above) and in the Issuers' Regulation (Arts. 149-bis et seq.). Based on the outcomes of the investigations, the legal requirements being met and considering that the assignments in question do not represent a risk to the independence of the Independent Auditors, the Board of Statutory Auditors approved the assignment.

The fees agreed for the Independent Auditor services are reported in detail in the Notes to the Financial Statements, to which reference is made.

Therefore, the control body attests that, based on a review of the annual statement of independence provided by EY and a detailed analysis carried out with the support of the relevant corporate units and the Independent Auditors themselves, taking into account the nature of the assignments conferred to the latter and/or to companies in its network, no evidence or situations were observed suggesting that there is any risk for the independence of the same or grounds for incompatibility pursuant to the applicable laws and regulations in force.

9. Opinions issued by the Board of Statutory Auditors during the year

During the year, the Board of Statutory Auditors issued the opinions, observations and/or statements required by the laws and regulations in force as well as by internal procedures.

In particular, considering that the Extraordinary Shareholders' Meeting of 21 October 2024, called to approve the Merger was also called upon to express its opinion on the amendment to the Unipol by-laws, made necessary among other things by the change in corporate purpose and that, consequently, holders of ordinary Unipol shares not participating in the Merger plan approval had right of withdrawal pursuant to Art. 2437, paragraph 1, letter a) of the Italian Civil Code, on 15 February 2024 and pursuant to Art. 2437-ter of the Italian Civil Code, the Board of Statutory Auditors, similarly to the Independent Auditors, issued its opinion in favour of the reference value of €5.27 per share identified as settlement of the shares subject to withdrawal, considering it consistent with regulatory provisions, provisions of the by-laws and the requirements underlying the choice of the calculation criterion applied.

10. Complaints pursuant to Art. 2408 of the Italian Civil Code. Omissions, censurable events or irregularities identified, if any

On 24 April 2024, the Board of Statutory Auditors of the merged entity UnipolSai received a communication, qualified by the reporting party as a complaint pursuant to Art. 2408 of the Italian Civil Code, concerning the terminology adopted by the company with reference to the unit nominal value of the UnipolSai ordinary share emerging from the explanatory report relating to item 4 on the agenda (authorisation to purchase treasury shares and shares of the parent company) of the Shareholders' Meeting of 23 April 2024 compared with Art. 6 of the By-Laws reported in the explanatory report on the only item on the agenda of the extraordinary session of the aforementioned Shareholders' Meeting. Without prejudice to the fact that the Board of Statutory Auditors of the merged entity UnipolSai did not recognise in the communication in question any of the prerequisites for it to be qualified as a complaint pursuant to Art. 2408 of the Italian Civil Code, that control body has in any case sent adequate explanatory feedback to the reporting party on the reasons for which the terminology adopted is not considered likely to generate misunderstandings, as there are no aspects qualifying it, as claimed by the reporting party, as "erroneous and antithetical" or "incomprehensible and misleading to the shareholder".

Subsequently, in September 2024 the Board of Statutory Auditors of Unipol received a complaint pursuant to Art. 2408 of the Italian Civil Code in which a shareholder complained in the first place of not having received a response to certain questions submitted in the context of the Shareholders' Meeting of the Company held on 24 April 2024. After carrying out the appropriate investigations, the control body verified that the questions that went unanswered were addressed to UnipolSai and sent to the wrong email address (i.e. to that of Unipol instead of that of UnipolSai) after the deadline specified in the notice of the Shareholders' Meeting of the Company of 23 April 2024. These questions were not answered as they related to the Shareholders' Meeting of UnipolSai and therefore were considered inadmissible. Moreover, as regards the second of the allegedly "objectionable" facts reported, this concerned the "request for liability action against the Board of Directors" due to the fact that the Company had decided to make use of the right to have participation and the exercise of the right to participate in the Shareholders' Meeting take place exclusively via the designated representative pursuant to Art. 135-undecies of the Consolidated Law on Finance. In this regard, in the relative response published by Unipol on its website, this request is duly acknowledged, specifying that it "is completely unfounded, as well as lacking any legal grounds, as the prerequisites set forth in Art. 2392 of the Italian Civil Code are not met". Therefore, the Board of Statutory Auditors did not identify any aspect of non-compliance in the Company's actions, providing a formal response to this effect to the shareholder.

The Board of Statutory Auditors did not receive any reports from third parties.

Lastly, as part of the supervisory activity performed by the Board of Statutory Auditors and based on the information obtained from the Independent Auditors, no omissions and/or censurable events and/or irregularities were observed or, in any case, significant events worth mentioning in this Report.

11. Obligation to draft the Consolidated Financial Statements and report of the control body

Given that Unipol, an issuer of financial instruments listed on regulated markets and insurance and reinsurance company leading the Unipol Insurance Group, draws up the Consolidated Financial Statements pursuant to Art. 154-ter of the Consolidated Law on Finance and IVASS Regulation 7/2007 as amended, the Board of Statutory Auditors reports that it has verified that the obligation to draft the Consolidated Financial Statements was fulfilled by the Board of Directors on 27 March 2025.

The Consolidated Financial Statements - composed of: statement of financial position; income statement and comprehensive income statement; statement of changes in shareholders' equity; statement of cash flows as well as explanatory notes to the financial statements - conform to the international accounting standards (IAS/IFRS) issued by the IASB and endorsed by the European Union, with the relevant interpretations issued by IFRIC, according to the provisions of Regulation (EU) no. 1606/2002, in force at the reporting date. The layout conforms to the provisions of ISVAP Regulation 7/2007, Title III, relating to the layout of the Consolidated Financial Statements of insurance and reinsurance companies required to adopt international accounting standards. The information requested in Consob Communication DEM/6064293 of 28 July 2006 is also provided.

The control body also acknowledged the changes made by IVASS with Measure no. 152 of 26 November 2024 to ISVAP Regulation 7/2007, aimed at further strengthening disclosure transparency, requiring the introduction of: a table containing specific time brackets with reference to the expected period of recognition in the income statement of the contractual service margin of insurance contracts, as well as three tables with details relating to the disclosure on liquidity risk, referring in particular to: (i) the distribution by time brackets of the net cash flows of insurance contracts issued and reinsurance contracts held that are liabilities; (ii) the amount payable on demand and the carrying amount of insurance contracts issued as well as reinsurance contracts held that are liabilities that include surrender clauses; (iii) the time distribution by contractual residual life of financial assets and liabilities. The amendments in question are applicable as of the 2024 Financial Statements, with the exception of the table relating to the time distribution by contractual residual life of financial assets and liabilities, the application of which is instead deferred to the Financial Statements for 2025.

As previously highlighted, the Consolidated Financial Statements at 31 December 2024 of Unipol were prepared and published, in compliance with the ESEF Regulation, as supplemented by domestic regulations, in the XHTML (Extensible Hypertext Markup Language) format, also marking up certain disclosure elements with XBRL (Extensible Business Reporting Language) specifications.

In their Report on the Consolidated Financial Statements, the Independent Auditors expressed an opinion on their compliance with the aforementioned Regulation. In turn, the Board of Statutory Auditors has verified the fulfilment of the above mentioned obligations in the context of the tasks assigned to it with regard to compliance with the applicable pro-tempore laws.

The Consolidated Financial Statements are drawn up on the assumption that the company will continue as a going concern, in application of the rules of accrual accounting, materiality and truthfulness of accounting information, in order to provide a true and fair view of the equity-financial position, economic result and cash flow, in compliance with the principle of the prevalence of the economic substance of transactions over their legal form.

At 31 December 2024, the consolidation scope is constituted by the combination of Unipol data with those of 62 direct and indirect subsidiaries (pursuant to IFRS 10). Subsidiaries deemed to be too small to be of relevance are excluded from line-by-line consolidation. Associates and subsidiaries considered immaterial are measured using the equity method (in compliance with IAS 28) or stated at their carrying amount. The Consolidated Financial Statements include changes in the scope of consolidation during the year and contain exhaustive and detailed information on the operating performance of Unipol and the consolidated companies, on the main business sectors of Unipol and its subsidiaries (Life and Non-Life business, holding and other businesses), on asset and financial management, pending disputes, significant events after the end of the financial year and the business outlook.

12. Sustainability Reporting

Starting from 2024, the Company is required to prepare and publish Sustainability Reporting on a consolidated basis, in compliance with the provisions set forth in Italian Legislative Decree 125/2024, transposing the CSRD, which introduced, via Delegated Regulation (EU) 2023/2772, specific sustainability reporting standards (European Sustainability Reporting Standards or "ESRS").

In particular, Unipol is required to provide, pursuant to Art. 4 of Italian Legislative Decree 125/2024, "the information required to understand the group's impact on sustainability matters, as well as the information required to understand how sustainability matters affect the group's performance, its results and its situation".

In this regard, the Board of Statutory Auditors acknowledged that the Company, in compliance with the aforementioned legislation, includes Sustainability Reporting in a specific section of the Management Report of the Consolidated Financial Statements, which includes suitable information presenting the business model, strategies, impacts, risks and opportunities relating to the activity carried out and the performance achieved. In particular, the control body supervised, insofar as it is responsible, including via meetings with the Financial Reporting Officer, the Independent Auditors and the Sustainability Manager, the adequacy of the Sustainability Reporting process, verifying the methods whereby the topics addressed are selected, taking into account their materiality in relation to the main businesses of the Group as a whole as well as the individual Group companies, in addition to the context in which they carry on business.

In this regard, it should be noted that, in compliance with regulations in force on the matter, the Group companies carried out the materiality analysis on sustainability topics by adopting the "double materiality" approach, set forth in the ESRS (and specifically in "ESRS 1 - General Requirements"), with the methodological instructions presented in the EFRAG Implementation Guidance "IG 1 - Materiality Assessment". The Board of Statutory Auditors acknowledged the most significant data and information contained in the various sections of the Sustainability Reporting, such as those relating to: Scope 19, 210 and 311 emissions; thematic investments12; indicators on work quality; respect for gender equity and specific products characterised by social and environmental value, as well as aspects relating to relationships with suppliers. The control body verified that, when possible, a comparison with the performance of the previous year was available, taking into account that the document highlights the cases in which a comparison with the previous year's data is not possible due to the modification of the calculation methodology by the new regulations.

The control body performed the appropriate investigations in this regard, meeting with the Sustainability Manager, reviewing the most significant data and information set forth in the various sections of the Sustainability Reporting and, with the assistance of the Financial Reporting Officer and the Sustainability Manager, checked the approach adopted within the Group to meet the provisions of Regulation (EU) no. 2020/852 ("Taxonomy Regulation") and of Delegated Regulation (EU) no. 2021/2178 ("Disclosure Delegated Act") as amended, which, with reference to the sustainable economic activities of companies, envisage specific Sustainability Reporting disclosure obligations.

Lastly, the control body acknowledged that on 7 April 2025 EY issued the assurance opinion required by Art. 8 of Italian Legislative Decree 125/2024, which shows that, on the basis of the work carried out, no elements have come to the attention of the Independent Auditors that would suggest that:

- the Sustainability Reporting for the year ended 31 December 2024 has not been drafted, in all significant aspects, in compliance with the ESRS;
- the information contained in the paragraph "Disclosures pursuant to Article 8 of Regulation (EU) 2020/852 (Taxonomy Regulation)" of the Sustainability Reporting has not been drafted, in all significant aspects, in compliance with Art. 8 of the Taxonomy Regulation.

In view of the above, the Board of Statutory Auditors notes that the controls performed did not bring to light any aspects of non-compliance of the Sustainability Reporting with the provisions governing its preparation and publication.

13. Conclusions and indications of any proposal to be presented to the Shareholders' Meeting

Based on the information acquired through its supervision during the financial year, the Board of Statutory Auditors did not become aware of transactions that were not in compliance with proper administration rules, or decided and implemented in conflict with laws and/or by-laws, or that did not fulfil the interests of the Company, in conflict with the resolutions taken by the Shareholders' Meeting, manifestly imprudent or risky, lacking the necessary information in the case of interests of Directors or able to jeopardise the integrity of the company assets.

In view of the above, acknowledging the content of the Independent Auditors' Report and the statements issued by the Chief Executive Officer and the Financial Reporting Officer, the Board of Statutory Auditors knows of no impediment to approval of the Financial Statements for the year ended 31 December 2024, as presented by the Board of Directors.

With regard to the proposals for the allocation of profit for the year and the distribution of a dividend of €0.85 per share, as formulated by the Board of Directors at the meeting of 27 March 2025 and outlined in the Report to the Shareholders' Meeting convened for 29 April 2025, the Board of Statutory Auditors acknowledges that Unipol:

closed 2024 with a profit for the year totalling €776m (consolidated net profit of €1,119m), up compared to
 2023;

⁹ Direct greenhouse gas emissions from installations within the scope of the organisation.

¹⁰ Indirect greenhouse gas emissions from the generation of electricity, heat and steam imported and consumed by the organisation.

¹¹ Indirect emissions linked to activities upstream or downstream of company operations.

Investments whose objective is to identify the macro-trends that can achieve long-term increases in value, regardless of economic events, and represent an opportunity that makes it possible to direct financial resources towards a social or environmental target with the advantage of being able to measure the result achieved.

has a high current and forward-looking capital strength, expressing a consolidated Solvency Ratio at 31 December 2024 of 212% (calculated using the Partial Internal Model),


and consequently does not consider it necessary to express observations with regard to the proposals for the allocation of profit for the year and the distribution of a dividend of €0.85 per share, as formulated by the Board of Directors at the meeting of 27 March 2025 and outlined in the Report to the ordinary Shareholders' Meeting convened for 29 April 2025, taking into consideration that the requirements are met for a dividend distribution in the amount proposed.

Lastly, we would like to remind you that the mandate of the Board of Statutory Auditors currently in office will expire at the aforementioned ordinary Shareholders' Meeting, having reached the end of its three-year term.

Bologna, 7 April 2025

On behalf of the Board of Statutory Auditors

The Chairman Mario Civetta







Unipol Assicurazioni S.p.A. (formerly Unipol Gruppo S.p.A.)

Financial statements as at December 31, 2024

Independent auditor's report pursuant to article 14 of Legislative Decree n. 39, dated 27 January 2010, article 10 of Regulation (EU) n. 537/2014 and article 102 of Legislative Decree n. 209, dated 7 September 2005



EY S.p.A. Via Meravigli, 12 20123 Milano

Tel: +39 02 722121 Fax: +39 02 722122037

Independent auditor's report pursuant to article 14 of Legislative Decree n. 39, dated 27 January 2010, article 10 of Regulation (EU) n. 537/2014 and article 102 of Legislative Decree n. 209, dated 7 September 2005

(Translation from the original Italian text)

To the Shareholders of Unipol Assicurazioni S.p.A. (formerly Unipol Gruppo S.p.A.)

Report on the Audit of the Financial Statements

Opinion

We have audited the financial statements of Unipol Assicurazioni S.p.A. (the Company), which comprise the statement of financial position as at December 31, 2024, the income statement for the year then ended, and the notes to the financial statements.

In our opinion, the financial statements give a true and fair view of the financial position of the Company as at December 31, 2024, and of its financial performance for the year then ended, in accordance with Italian regulations governing financial statements.

Basis for Opinion

We conducted our audit in accordance with International Standards on Auditing (ISA Italia). Our responsibilities under those standards are further described in the Auditor's Responsibilities for the Audit of the Financial Statements section of our report.

We are independent of the Company in accordance with the regulations and standards on ethics and independence applicable to audits of financial statements under Italian Laws. We believe that the audit evidence we have obtained is sufficient and appropriate to provide a basis for our opinion.

Emphasis of Matter - Effects of the merger by incorporation

We draw attention to the notes to the financial statements where Directors describe the effects of the merger by incorporation of UnipolSai Assicurazioni S.p.A., Unipol Finance S.r.I., UnipolPart I S.p.A., and Unipol Investment S.p.A. into the parent company Unipol Gruppo S.p.A., which became effective for accounting and tax purposes as of January 1, 2024. As a result of the merger, the merging company took over all authorizations for the exercise of insurance and reinsurance activities previously held by UnipolSai Assicurazioni S.p.A. and took on the name of Unipol Assicurazioni S.p.A. The financial statements as of December 31, 2024, have consequently been prepared in compliance with the provisions of Legislative Decree no. 173, dated May 26 1997 and ISVAP Regulation n.22, dated April 4 2008, restating the comparative data of the financial statements as of December 31, 2023, and providing in the notes to the financial statements the necessary information to understand the effects on financial reporting resulting from the merger by incorporation.

Our opinion is not modified in respect of this matter.

Key Audit Matters

Key audit matters are those matters that, in our professional judgment, were of most significance in our audit of the financial statements of the current period. These matters were addressed in the context of our audit of the financial statements as a whole, and in forming our opinion thereon, and we do not provide a separate opinion on these matters.

EY S.P.A.
Sede Legale: Vin Memvigii. 12 – 20123 Milano
Sede Secondana: Via Lombardia, 31 – 00187 Roma
Captinle Sociale Euro 2.975 00.000 i.V.
Escritta alia S.O. del Registro Gelle Imprese presso la CCUAA di Milano Monza Brianza Lodi
Scotale a numero di iscrizione 00434000584 - numero R.E.A. di Milano 606168 - P. IVA 00891231003
Iscritta ali Registro Revisori Legal al n. 70945 Pubblicato sulla G.U. Suppl. 13 - IV Serie Speciale del 1772/1996

A member firm of Ernst & Young Global Limited



We identified the following key audit matters:

Key Audit Matters

Audit Responses

Valuation of unlisted financial investments

The Company holds Eur 36.938 million of Other financial investments in the financial statements as at 31 December 2024, including unlisted investments. For these instruments, in absence of a liquid and active market, the Company adopts valuation methods which aim to maximize the use of observable parameters and to minimize the use of unobservable parameters. These valuation methods require the use of judgment by management when choosing the assumptions to be applied, such as, for example interest rate curves, historical volatilities, credit spreads and inflation curves. For these reasons, we considered this aspect a key audit matter.

The financial statements information relating to unlisted financial investments is reported in the notes to the financial statements in "Part A: Measurement criteria" and in "Part B: Information on the Statement of Financial Position and Income Statement", in particular in subsection "2.3 Other financial investments (Item C.III)" under "Section 2 - Investments (Item C)".

The audit response included several procedures, the most relevant of which are outlined below:

- an understanding of management process regarding determination of the fair value and of the related key controls, as well as the testing of these controls;
- comparison of the methodologies and of the parameters used with market practices;
- independent repricing of a sample of investments, in order to test the reasonableness of fair value at the balance sheet date.

We also involved valuation specialists to assist us in performing our audit procedures. Finally, we assessed the adequacy of the disclosures provided in the notes to the financial statements.

Non-life claims provision estimation

The technical provisions of the non-life segment are recorded at 31 December 2024 for an amount equal to Eur 14.270 million, of which Eur 10.909 million represented by claims provision.

In particular, the valuation of the non-life claims provision is a multi-phase estimation process which involves, firstly the analytical estimation of the presumed cost of all the claims outstanding at the end of the year, and secondly the use of statistical and actuarial methods to determine the ultimate cost of the claims provision. Claims provision also include provisions for late reported claims, estimated on the basis of the experience gained from the previous years.

The audit response included several procedures, the most relevant of which are outlined below.

 an understanding of estimation process of claims provision designed and of the related key controls, as well as the testing of these controls; these procedures were carried out with reference to the controls over completeness, accuracy and appropriateness of data related to the insurance portfolio used to calculate the claims provision, also taking into account the activities carried out by the actuarial function of the Company and the related results;



The valuation of the non-life claims provision is a well-structured estimation process that requires the use of complex methodologies and calculation models, characterized by a high level of subjectivity when choosing the assumptions, such as the development of future claims. This is further highlighted in long-tail businesses such as the Land Vehicle TPL segment and General TPL segment, that represent more than 70% of total claims provision.

For these reasons, we considered this aspect a key audit matter.

The financial statement information relating to claims provision is disclosed in the notes to the financial statements in "Part A: Measurement criteria" and in "Part B: Information on the Statement of Financial Position and Income Statement" under "Section 10 - Technical provisions (items C.I - Non-Life business)".

- the examination of the appropriateness of the methodologies and the reasonableness of the assumptions used to estimate the non-life claims provision;
- comparative analysis through the calculation of appropriate indicators observed historically and their correlation with other significant financial statements indicators, as well as the consistency with other financial statements information, the expected values and the results recorded in previous financial years;
- the check that, for each relevant lines of business, the estimated amount of the nonlife claims provision is reasonable, also through independently reperforming of the actuarial calculation, when applicable, and through development of sensitivity analysis.

We also involved actuarial specialists to assist us in performing our audit procedures. Further, we assessed the adequacy of the disclosures provided in the notes to the financial statements.

Responsibilities of Directors and Those Charged with Governance for the Financial Statements

The Directors are responsible for the preparation of the financial statements, that give a true and fair view in accordance with Italian regulations governing financial statements, and, within the terms provided by the law, for such internal control as they determine is necessary to enable the preparation of financial statements that are free from material misstatement, whether due to fraud or error. The Directors are responsible for assessing the Company's ability to continue as a going concern and, when preparing the financial statements, for the appropriateness of the going concern assumption, and for appropriate disclosure thereof. The Directors prepare the financial statements on a going concern basis unless they either intend to liquidate the Company or to cease operations, or have no realistic alternative but to do so.

The statutory audit committee ("Collegio Sindacale") is responsible, within the terms provided by the law, for overseeing the Company's financial reporting process.

Auditor's Responsibilities for the Audit of the Financial Statements

Our objectives are to obtain reasonable assurance about whether the financial statements as a whole are free from material misstatement, whether due to fraud or error, and to issue an auditor's report that includes our opinion. Reasonable assurance is a high level of assurance, but is not a guarantee that an audit conducted in accordance with International Standards on Auditing (ISA Italia) will always detect a material misstatement when it exists. Misstatements can arise from fraud or error and are considered material if, individually or in aggregate, they could reasonably be expected to influence the economic decisions of users taken on the basis of these financial statements.



As part of an audit in accordance with International Standards on Auditing (ISA Italia), we have exercised professional judgment and maintained professional skepticism throughout the audit. In addition:

- we have identified and assessed the risks of material misstatement of the financial statements,
 whether due to fraud or error, designed and performed audit procedures responsive to those risks,
 and obtained audit evidence that is sufficient and appropriate to provide a basis for our opinion.
 The risk of not detecting a material misstatement resulting from fraud is higher than for one
 resulting from error, as fraud may involve collusion, forgery, intentional omissions,
 misrepresentations, or the override of internal control;
- we have obtained an understanding of internal control relevant to the audit in order to design audit
 procedures that are appropriate in the circumstances, but not for the purpose of expressing an
 opinion on the effectiveness of the Company's internal control;
- we have evaluated the appropriateness of accounting policies used and the reasonableness of accounting estimates and related disclosures made by the Directors;
- we have concluded on the appropriateness of Directors' use of the going concern basis of
 accounting and, based on the audit evidence obtained, whether a material uncertainty exists
 related to events or conditions that may cast significant doubt on the Company's ability to continue
 as a going concern. If we conclude that a material uncertainty exists, we are required to draw
 attention in our auditor's report to the related disclosures in the financial statements or, if such
 disclosures are inadequate, to consider this matter in forming our opinion. Our conclusions are
 based on the audit evidence obtained up to the date of our auditor's report. However, future events
 or conditions may cause the Company to cease to continue as a going concern;
- we have evaluated the overall presentation, structure and content of the financial statements, including the disclosures, and whether the financial statements represent the underlying transactions and events in a manner that achieves fair presentation.

We have communicated with those charged with governance, identified at an appropriate level as required by ISA Italia, regarding, among other matters, the planned scope and timing of the audit and significant audit findings, including any significant deficiencies in internal control that we identify during our audit.

We have provided those charged with governance with a statement that we have complied with the ethical and independence requirements applicable in Italy, and we have communicated with them all matters that may reasonably be thought to bear on our independence, and where applicable, the actions taken to eliminate relevant risks or the safeguard measures applied.

From the matters communicated with those charged with governance, we have determined those matters that were of most significance in the audit of the financial statements of the current period and are therefore the key audit matters. We have described these matters in our auditor's report.

Additional information pursuant to article 10 of Regulation (EU) n. 537/2014

The shareholders of Unipol Assicurazioni S.p.A., in the general meeting held on April 18, 2019, engaged us to perform the audits of the financial statements for each of the years ending December 31, 2021 to December 31, 2029, subsequently amended and integrated by the Shareholders' Meeting of October 21, 2024 for the fiscal years from December 31, 2024 to December 31, 2029. We declare that we have not provided prohibited non-audit services, referred to article 5, par. 1, of Regulation (EU) n. 537/2014, and that we have remained independent of the Company in conducting the audit.

We confirm that the opinion on the financial statements included in this report is consistent with the content of the additional report to the audit committee (Collegio Sindacale) in their capacity as audit committee, prepared pursuant to article 11 of the Regulation (EU) n. 537/2014.



Report on compliance with other legal and regulatory requirements

Opinion on the compliance with Delegated Regulation (EU) n. 815/2019

The Directors of Unipol Assicurazioni S.p.A. are responsible for applying the provisions of the European Commission Delegated Regulations (EU) n. 815/2019 for the regulatory technical standards on the specification of a single electronic reporting format (ESEF - European Single Electronic Format) (the "Delegated Regulation") to the financial statements, to be included in the annual financial report. We have performed the procedures under the auditing standard SA Italia n. 700B, in order to express an opinion on the compliance of the financial statements as at December 31, 2024 with the provisions of the Delegated Regulation.

In our opinion, the financial statements as at December 31, 2024 have been prepared in the XHTML format in compliance with the provisions of the Delegated Regulation.

Opinions and declaration pursuant to article 14, paragraph 2, subparagraph e), e-bis) and e-ter) of Legislative Decree n. 39 dated 27 January 2010 and pursuant to article 123-bis, paragraph 4, of Legislative Decree n. 58, dated 24 February 1998

The Directors of Unipol Assicurazioni S.p.A. are responsible for the preparation of the Management Report and of the Report on Corporate Governance and Ownership Structures of Unipol Assicurazioni S.p.A. as at December 31, 2024, including their consistency with the related financial statements and their compliance with the applicable laws and regulations.

We have performed the procedures required under audit standard SA Italia n. 720B, in order to:

- express an opinion on the consistency of the Management Report and of specific information included in the Report on Corporate Governance and Ownership Structures as provided for by article 123-bis, paragraph 4, of Legislative Decree n. 58, dated 24 February 1998, with the financial statements;
- express an opinion on the compliance with the applicable laws and regulations of the Management Report and of specific information included in the Report on Corporate Governance and Ownership Structures as provided for by article 123-bis, paragraph 4, of Legislative Decree n. 58, dated 24 February 1998;
- issue a declaration on any material misstatements in the Management Report and in the specific information included in the Report on Corporate Governance and Ownership Structures as provided for by article 123-bis, paragraph 4, of Legislative Decree n. 58, dated 24 February 1998.

In our opinion, the Management Report and the above mentioned specific information included in the Report on Corporate Governance and Ownership Structures are consistent with the financial statements of Unipol Assicurazioni S.p.A. as at December 31, 2024.

Also, in our opinion, the Management Report and the specific information included in the Report on Corporate Governance and Ownership Structures as provided for by article 123-bis, paragraph 4, of Legislative Decree n. 58, dated 24 February 1998, comply with the applicable laws and regulations. With reference to the statement required by art. 14, paragraph 2, subparagraph e-ter), of Legislative Decree n. 39, dated 27 January 2010, based on our knowledge and understanding of the entity and its environment obtained through our audit, we have no matters to report.



Opinion pursuant to the article 102, paragraph 2 of Legislative Decree n. 209, dated 7 September 2005 of the non-life segment

In performing the engagement assigned by Unipol Assicurazioni S.p.A., we tested, in accordance with article 102, paragraph 2 of Legislative Decree n. 209, dated 7 September 2005, the accounts related to the non-life technical provisions recorded as liabilities in the financial statements of Unipol Assicurazioni S.p.A. as at December 31, 2024. The Directors are responsible for establishing sufficient technical provisions in respect of commitments arising from insurance and reinsurance contracts. Based on the procedures performed in accordance with article 102, paragraph 2 of Legislative Decree n. 209, dated 7 September 2005, ISVAP Regulation n. 22, dated 4 April 2008, and the related application guidance included in the explanatory guidance published on the IVASS website on 31 January 2017, the above-mentioned technical provisions, recorded as liabilities in the financial statements of Unipol Assicurazioni S.p.A. as at December 31, 2024, are sufficient in conformity with the applicable laws and regulations and generally accepted actuarial principles and practices, which comply with the application rules as per ISVAP Regulation n. 22, dated 4 April 2008.

Opinion pursuant to the article 102, paragraph 2 of Legislative Decree n. 209, dated 7 September 2005 of the life segment

In performing the engagement assigned by Unipol Assicurazioni S.p.A., we tested, in accordance with article 102, paragraph 2 of Legislative Decree n. 209, dated 7 September 2005, the accounts related to the life technical provisions recorded as liabilities in the financial statements of Unipol Assicurazioni S.p.A. as at December 31, 2024. The Directors are responsible for establishing sufficient technical provisions in respect of commitments arising from insurance and reinsurance contracts. Based on the procedures performed in accordance with article 102, paragraph 2 of Legislative Decree n. 209, dated 7 September 2005, ISVAP Regulation n. 22, dated 4 April 2008, and the related application guidance included in the explanatory guidance published on the IVASS website on 31 January 2017, the above-mentioned technical provisions, recorded as liabilities in the financial statements of Unipol Assicurazioni S.p.A. as at December, 31 2024, are sufficient in conformity with the applicable laws and regulations and generally accepted actuarial principles and practices, which comply with the application rules as per ISVAP Regulation n. 22, dated 4 April 2008.

Milan, 7th April 2025

EY S.p.A. Signed by: Paolo Ancona, Auditor

This independent auditor's report has been translated into the English language solely for the convenience of international readers. Accordingly, only the original text in Italian language is authoritative.

Unipol Assicurazioni S.p.A.

Registered Offi ce Via Stalingrado, 45 40128 Bologna (Italy) unipol@pec.unipol.it tel. +39 051 5076111 fax +39 051 5076666

Share capital €3,365,292,408.03 fully paid-up Bologna Register of Companies Tax No. 00284160371 VAT No. 03740811207 R.E.A. No. 160304

Company entered in Section I of the Insurance and Reinsurance Companies List at No. 1.0083 and parent company of the Unipol Insurance Group, entered in the Register ofthe parent companies No. 046

